

UALBANY BASKETBALL

TABLE OF CONTENTS

UALBANY

Athlete Support Services....66
Athletic Department Staff....64-65
Athletic Directory....2, 63
City of Albany....76
Department of Athletics....4-5
Directions to Campus....5
Director of Athletics....63
Recreation & Convocation Center....5
Fact Sheet....2
Great Dane Nickname....17
Hall of Fame....67
New York Giants Training Camp....56
The University61
University Administration....62

AMERICA EAST CONFERENCE


Composite Schedule....74-75 Conference Story....68-70 Postseason Tournament....53 Standings & Awards....71 Team Stats Leaders....72 Individual Stats Leaders....73

COACHING STAFF

Will Brown, Head Coach....6-7 Assistant Coaches....8 Support Staff....9-10

HISTORY

All-Time Letterwinners....59-60 Basketball Captains....56 Post-Season Play....54 Records vs. Opponents....57-58 Season-by-Season....30-38 Year-by-Year....55



Levi Levine



MEDIA

Media Information....65 Time Warner Cable....3 WOFX Radio....3

OPPONENT INFORMATION....44-52

THE PLAYERS

Biographies....14-22 UAlbany Roster....12-13 Career Statistics....23 Team Notes....24

2004-05 SEASON PREVIEW....11

2003-04 REVIEW

Game-by-Game....26-29 Statistics....25

RECORDS


Career and Season....39-42 Individual....42-43 RACC Arena....58 Team....43

SCHEDULES


UAlbany Basketball....3, BC Opponents....44-52



Jamar Wilson



Aquawasi St. Hillaire



Chris Wyatt



MEDIA GUIDE CREDITS: The 2004-05 UAlbany Basketball Media Guide is published by the University at Albany athletic media relations office, and has been prepared for use by friends of UAlbany Basketball and members of the media. PROJECT MANAGER/EDITOR: Brian DePasquale. CONTRIBUTORS: Alison Hischak, Brianna LaBrecque, Jason Bryden, Doug Dickinson and University Relations. COVER PHOTOGRAPHY: Bob Ewell. PHOTOGRAPHY: Bob Ewell. Steve Lobel, Mark Wimmer and Mark Schmidt. COVER DESIGN: Janet Topal. PRINTING: New York Press & Graphics, Albany, New York.





UAlbany Quick Facts:

GENERAL

Founded: 1844

Enrollment: 11,819

Nickname: Great Danes

Colors: Purple, Gold

Interim President: John R. Ryan

VP for Student Affairs: James P. Doellefeld

Director of Athletics: Lee McElroy

BASKETBALL

Affiliation: NCAA Division I

Conference: America East

Home Arena: Recreation and Convocation Center

Capacity: 5,000

Head Coach: Will Brown Dowling '95

Record at UA: 19-57 (3 years)

Career Record: 19-57 (3 years)

2003-04 Record: 5-23

America East Record: 3-15 (10th place)

Lettermen Returning:

Lettermen Lost:

Starters Returning:

Starters Lost: 0



Interim President John R. Ryan



Vice President James P. Doellefeld



Athletics Director Lee McElroy



Basketball Coach Will Brown

DEPARTMENT OF ATHLETICS	
	Lee McElroy
Faculty Representative	Dr. Richard Hall
Associate Director of Athletics	
	Rick Coe
	TBA
	Megan Buchanan
<u> </u>	Julie Steinke
	Eddie Scott
	Jack Koelmel
	Kevin Galuski
	Mary Kate Hedderman, Kimberly Doyle, Rich Bennett
	•
Secretaries	
ATHLETIC MEDIA RELATIONS	
	Brian DePasquale
Assistant Media Relations Director	Alison Hischak
Athletic Media Relations Assistant	Brianna LaBrecque
Athletic Media Relations Assistant	
BASKETBALL OFFICE	
Head Coach	
	Brian Barnes, Albany '03
•	Tony Tullock
	Justin Mahoney
PHONE NUMBERS	
	(518) 442-2562
·	(518) 442-3036
	(518) 442-3006
· ·	(518) 591-8573
	(518) 442-3325
	O-(518) 442-3072, H-(518) 452-4940
	(518) 442-3139
	(518) 442-2566
	(518) 442-DANE (3263) & press "1"
Athletic Ticket Office	(518) 442-4683
ADDRESSES	
Department of Athletics	RACC 212, 1400 Washington Avenue, Albany, NY 12222
	PE 327, 1400 Washington Avenue, Albany, NY 12222
	PE 307, 1400 Washington Avenue, Albany, NY 12222
	www.albany.edu/sports
	wbrown@uamail.albany.edu
	gdriscoll@uamail.albany.edu
	cedwards@uamail.albany.edu
0.5	Journal of Guilland Journal of Guilland Journal of Guilland of Gui

Hischak's E-Mail ahischak@uamail.albany.edu











Rodger Wyland

FOX SPORTS RADIO AM 980

University at Albany basketball games will be aired by Fox Sports Radio AM 980 (WOFX). Rodger Wyland, the sports anchor at WNYT-TV (NBC-13) and host of WOFX's morning radio program, "Big Board Sports Talk," will call the action for the tenth consecutive year.

UAlbany basketball broadcasts begin with a 15-minute pregame show segment that includes head coach Will Brown and selected guests. Coach Brown returns for an on-court postgame interview, along with the game's standout players.

TIME WARNER CABLE

Time Warner Cable will televise six UAlbany basketball games during the 2004-05 season. The broadcast schedule includes Dartmouth (Dec. 30), Binghamton (Jan. 12), Hartford (Jan. 27), Stony Brook (Feb. 2), Maine (Feb. 12) and Vermont (Feb. 16).

Time Warner Cable serves more than 320,000 customers in the Capital Region. TWC's Albany Division operates one of the most sophisticated cable systems in the nation and is home to New York's first two-way digital network.

ALBANY SPORTSLINE

(518) 442-DANE

For up-to-date and complete information on UAlbany basketball, as well as other men's and women's varsity action, dial the Albany Sportsline, (518) 442-DANE (3263) and press "1". We're on 24 hours a day. Also visit the University's Athletic Department homepage at: www.albany.edu/sports

2004-05 UALBANY SCHEDULE

2003-04 RESULTS

NOVEMBER		NOVEMBER
19 (Fri.) at Sacred Heart	7:00	21 (Fri.) at Siena (Pepsi Arena) 71-50, L
23 (Tue.) at Siena (Pepsi Arena)	7:00	28 (Fri.) at Pittsburgh 83-54, L
27 (Sat.) at Wagner	2:00	DECEMBER
30 (Tue.) at Lehigh	7:00	2 (Tue.) at Colgate 68-65, L
DECEMBER		5 (Fri.) Army 68-62, W
6 (Mon.) at Army	7:00	10 (Wed.) at Long Island 78-65, L
8 (Wed.) Long Island##	7:00	20 (Sat.) Sacred Heart 75-69, L
18 (Sat.) at Hartford*	2:00	22 (Mon.) Lehigh (OT) 63-55, W
22 (Wed.) at Villanova	7:30	28 (Sun.) at Massachusetts 82-66, L
28 (Tue.) at Syracuse	7:00	30 (Mon.) Wagner 69-59, L
30 (Thu.) Dartmouth [^]	7:00	JANUARY
JANUARY		2 (Fri.) UMBC * 67-62, L
2 (Sun.) Boston U.*	2:00	4 (Sun.) Boston U. * 79-62, L
6 (Thu.) at New Hampshire*	7:00	8 (Thu.) at New Hampshire* 57-52, W
9 (Sun.) Northeastern*	2:00	11 (Sun.) at Northeastern* 77-70, L
12 (Wed.) Binghamton*^	7:00	14 (Wed.) Binghamton* 59-53, L
16 (Sun.) at Maine*	1:00	18 (Sun.) at Maine* 56-50, L
19 (Wed.) at UMBC*	7:00	21 (Wed.) at Stony Brook* (OT) 65-61, L
22 (Sat.) at Vermont*	1:00	25 (Sun.) at Hartford* 57-48, L
27 (Thu.) Hartford *^	7:00	28 (Wed.) Vermont * 53-48, L
30 (Sun.) at Boston U.*	1:00	FEBRUARY
FEBRUARY		1 (Sun.) at Boston U.* 67-55, L
2 (Wed.) Stony Brook*^	7:00	4 (Wed.) at UMBC* 64-60, W
5 (Sat.) New Hampshire* (BPG)#	7:00	7 (Sat.) New Hampshire* 60-54, L
9 (Wed.) at Binghamton*	7:00	11 (Wed.) at Binghamton* 58-46, L
12 (Sat.) Maine*^	7:00	14 (Sat.) Maine * 48-36, L
16 (Wed.) Vermont* ^	7:00	18 (Wed.) Stony Brook * (2OT) 81-74, L
19 (Sat.) UMBC *	2:00	21 (Sat.) Hartford * 77-59, W
24 (Thu.) at Stony Brook*	7:00	26 (Thu.) at Vermont* 77-45, L
27 (Sun.) at Northeastern*	1:00	29 (Sun.) Northeastern* 80-62, L
MARCH		MARCH
4 (Fri.) at America East Tournament+		5 (Fri.) New Hampshire+ 43-38, L
5 (Sat.) at America East Tournament+		*America Foot Conference Opponent
6 (Sun.) at America East Tournament+	44.00	*America East Conference Opponent +America East Conference Tournament - First Round
12 (Sat.) America East Championship^	11:30	(Walter Brown Arena, Boston, Mass.)
*America East Conference Opponent		(Traitor 5.5 mi / Horia, 500tori, Mado.)



+Vestal, N.Y. (Events Center)

#America East TV

^At Highest Remaining Seed's Home Arena

##At St. Rose

^Time Warner Cable-Ch. 3

UALBANY ATHLETICS

The University at Albany and its intercollegiate athletics program continues to move forward in the 21st century after going through several transitions over the previous decade. UAlbany's athletic teams began competition at the National Collegiate Athletic Association's Division I level, beginning in September 1999. The upgrade elevated all men's and women's programs, and placed football in the NCAA's I-AA classification.

In January 2001, the University accepted an invitation to become a full member of America East Conference. Eighteen of the school's nineteen varsity teams are eligible through America East play for conference championships and NCAA post-season competition. Football, a Division I-AA program, is committed to the Northeast Conference as an associate member through 2006.

"Conference affiliation for our entire athletics program enhances the institution's Division I growth," says

UAlbany's Director of Athletics and Recreation Lee McElroy. "With America East Conference membership, the University's goals and aspirations for intercollegiate athletics have become clearly defined. Our student-athletes and coaches have an opportunity to compete for both conference and NCAA championships. America East also provides increased visibility for athletics and strengthens our identity with the University's students, alumni, faculty and friends."


In 2003-04, the UAlbany men's lacrosse program captured its second consecutive America East Conference championship and secured an NCAA Tournament berth. Men's track and field won the conference's indoor team title for the second straight year, while women's golf also brought home an America East title. Softball won the league's regular-season crown and tied the school's single-season victory record. Football shared its second consecutive Northeast Conference championship.

UAlbany has an athletic history that dates back to the late 1890s when the first known intercollegiate teams arrived on campus. Albany competed at the college division level prior to the NCAA's restructuring in 1972. The athletic program moved from Division III to Division II in 1995-96.

Albany's intercollegiate program has a new direction, but continues to excel in the athletic realm, producing competitive teams, successful coaches, and outstanding student-athletes recognized for their accomplishments both on the field and in the classroom. The University sponsors 19 varsity sports for men and women. Club sports, an intramural program, and recreational opportunities are also offered.

The quality of UAlbany's athletic program is evidenced by some of the finest facilities in the nation. The indoor and outdoor physical education design is among the most comprehensive in the Northeast.

In the spring of 1992, the University opened the Recreation and Convocation Center (RACC), an \$11 million state-of-the-art facility. The RACC is the home for Albany's men's and women's basketball teams, and has an .11 mile indoor track. The 5,000-seat arena also serves as a major venue for community events such as rock and pop concerts, sporting events and



UAlbany's athletic facilities include the RACC, University Gym, University Field, and the Bubble.

University activities. The playing surface on the arena's three basketball courts is scheduled to be completely renovated during the fall of 2004.

In addition, the RACC contains a fitness center with Nautilus and Universal machines, rowing ergometers and exercise bikes; four racquetball/handball courts and four squash courts; athletic training and rehabilitation facilities with three whirlpool baths, a musculoskeletal evaluation device and other therapeutic machines.

Adjacent to the RACC is the Physical Education Building which houses University Gym; three full-size playing surfaces which can be used for basketball, volleyball, and tennis; four racquetball/handball courts; four squash courts; a swimming pool; a fitness and weight training center with Olympic weights; an aerobic exercise room, and a dance studio.

The RACC and Physical Education Building were airconditioned in March 1996, as the state appropriated funds for renovations and permanent improvements to the University's facilities. The \$2.3 million in funding was prompted by the New York Giants decision to hold their football training camp on campus. The project brought together the region's community in what has proven to be a successful partnership.

In addition, Albany's air-supported structure, fitted with a brand-new covering with minor interior renovations in the spring of 2003, is located to the east of the Physical Education Building, and may be utilized for tennis, basketball, volleyball, and indoor football practice.

The indoor complex is complemented by fine outdoor facilities, including University Field, which seats capacity crowds of 10,000 for football games, and has an all-weather, 400-meter track surrounding a natural grass surface. There are 24 tennis courts (12 with lighting), four basketball and six volleyball courts; and numerous fields for football, soccer, softball, baseball, lacrosse, field hockey, and other events.

The practice fields on the Western Avenue side of campus were renovated in June 1996 with 263,000 square feet of two-inch thick athletic sod. The irrigation system was refurbished, and the area was surrounded with a 3,100-foot chain-link fence.





SPORTS SPONSORSHIP

MEN

Baseball
Basketball
Cross Country
Football
Indoor Track
Lacrosse
Outdoor Track
Soccer

WOMEN

Basketball Cross Country Field Hockey Golf Indoor Track Lacrosse Outdoor Track Soccer Softball Tennis Volleyball



Capacity crowds of 5,000 can be seated at UAlbany's Recreation and Convocation Center (RACC).

DIRECTIONS TO RECREATION AND CONVOCATION CENTER

FROM THE NORTH

- * Take Interstate 87 (Northway) south to Exit 1E
- * Off the exit, proceed to Interstate 90 east (Albany/Boston)
- * Take Exit 2 (Washington Avenue) which leads right into University at Albany
- * Follow University Drive (heading south) one mile to Recreation & Convocation Center (RACC)
- University Field & the PE Gym is on the left, and public parking is to the right of the RACC

FROM THE SOUTH

- * Take Interstate 87 (Thruway) north to Exit 24
- * After the tollbooths, proceed onto Interstate 90 east towards Boston
- * Take Exit 2 (Washington Avenue) which leads right into the University at Albany
- Follow University Drive (heading south) one mile to Recreation & Convocation Center (RACC)
- University Field & the PE Gym is on the left, and public parking is to the right of the RACC



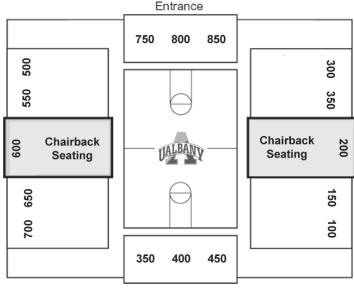
FROM THE EAST

- * Take Interstate 90 west towards Buffalo
- Leave interstate at Exit 2 (Fuller Road)
- * Turn left at Fuller Road and then take next left at Washington Avenue.
- The University at Albany is on your right
- Follow University Drive (heading south) one mile to Recreation & Convocation Center (RACC)
- * University Field & the PE Gym is on your left, and public parking is to the right of the RACC

FROM THE WEST

- * Take Interstate 90 (Thruway) east to Exit 24
- * After the tollbooths, proceed onto Interstate 90 east towards Boston
- * Leave interstate at Exit 2 (Washing ton Avenue) which leads right to the University
- * Follow University Drive (heading south) one mile to Recreation & Convocation Center (RACC)
- * University Field & the PE Gym is on your left, and public parking is to the right of the RACC





South Entrance to RACC Parking







Will Brown begins his fourth season as the University at Albany's head men's basketball coach. Brown was appointed as head coach on March 13, 2002 by Director of Athletics and Recreation Lee McElroy. Brown, who has worked on the collegiate level since 1995, became the 15th head coach in the UAlbany basketball program's history. At age 33, Brown


is one of the youngest Division I head coaches in the nation.

Brown, who joined the UAlbany staff as an assistant in September 2001, was promoted to interim head coach on Dec. 20th of that year, and guided the Great Danes to a 7-13 record over the last 20 games. Albany was among the conference leaders in scoring defense. He coached the team to several impressive victories, including a win over Vermont, the America East Conference's regular-season champion.

Although the Great Danes have finished in the lower division of the conference the last two seasons, Brown has put together a competitive and full 15-player roster for the future. In addition to this year's incoming class, Lucious Jordan and Kirsten Zoellner are now eligible as transfers from Loyola (Md.) College and Boston College, respectively.

At the press conference to announce Brown as head coach McElroy made the following remarks. "Will Brown has proven over the last three months that he has the leadership skills and coaching expertise to manage a Division I program. He has high energy, commitment and integrity, plus values the student-athlete. I have been impressed with his professionalism and his ability to handle challenging circumstances."

Brown previously served as the head coach at Sullivan County Community College in Loch Sheldrake, New York from 1998-2001. He led the Generals to a 90-10 record over a three-year period with two regional and two district titles. Sullivan County C.C. posted a 30-2 record and reached the National Junior College Athletic Association (NJCAA) championship in 2000-01. Brown's first SCCC squad appeared in the NJCAA





"Final Four" and finished 32-3 overall. The Generals were ranked second nationally in scoring at 92.9 points per game, and ninth in team defense with a 67.1 average.

Brown was chosen the New York State Coaches Association junior college coach of the year in 1999. He also earned Mid-Hudson Conference coach of the year honors three times, and was District V's top coach twice. In addition, he worked at Sullivan County C.C. as an associate athletic director and as an adjunct professor of sports management.

Previous to his appointment at Sullivan County C.C., Brown spent three years at The College of Saint Rose as an assistant coach on Brian Beaury's staff. The Golden Knights made two NCAA Division II "Elite Eight" appearances in that span, and captured three New York Collegiate Athletic Conference (NYCAC) championships and two Northeast Regional crowns. St. Rose compiled an 88-13 record from 1995-98.

As a collegiate player, Brown was a two-time NYCAC all-star and three-year starter at Dowling College, an NCAA Division II program on Long Island. He is the only player in school history to combine for more than 1,000 points and 500 assists. Brown completed his career as Dowling's all-time leader in assists (591), three-point field goals (181) and free throw percentage (.859). He also played second singles on the school's tennis team.

A native of Miller Place, N.Y., Brown earned first-team Class B all-state recognition as a high school senior, when he averaged more than 35 points per game. He was chosen All-Long Island and was a three-time All-Suffolk County selection.

Coach Brown resides in Clifton Park with his wife, Jamie, and their two-year-old son, Jackson. Brown has a master's degree in management and a B.A. in marketing from Dowling College. His father, William, Jr., has served as director of athletics at Miller Place High School, where he previously was head basketball coach for 17 years. His teams won three Suffolk County League VII scholastic titles.







COACH BROWN TALKS ABOUT:

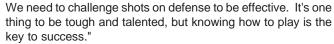
America East Conference: "Vermont has six seniors and four of their five starters back with two former players of the year in our league. They've got to be the team to beat. Boston University has been the best program in this conference the past couple of years. I look at them as a team that has lost a lot, but have three starters and a transfer from Notre Dame. Maine has a veteran group and they've added a transfer from UNLV. Northeastern is always loaded with talent. You never know which team is going to show up. But they can beat anyone on a given night. Everyone has gotten better since I've been in the league. Each team has really improved. You really have to be on top of your game to win on the road. It's so important to hold serve at home."

Non-Conference Schedule: "We wanted to play some big-time programs, and we were able to schedule Syracuse and Villanova. Villanova, without question, will be an NCAA team this year with five starters back. Syracuse has a chance to win the national championship. When we meet Siena, we will be playing in front of 13,000-14,000 people. It's become an intense game. The talent level has narrowed greatly between the two programs."

Style of Play: "My goal is to not have to call a play the entire game. But if you are going to be really good and beat good teams and win championships, then you've got to be able to execute on both ends of the floor in a halfcourt set."

His Coaching Philosophy: "Offensively I would like to push the basketball, put points on the scoreboard, plus get some points from our defense. We are still probably a year away from going up and down the floor. We need to create easy baskets for ourselves, get second-chance points, get to the free throw line and put pressure on our opponents.

"I would like to guard man-to-man for forty minutes on defense and limit teams to one shot every time down the floor.



What Brown Looks For in a Recruit: "We want someone who is a good person and a good student. He needs to be talented, but have a high basketball intelligence. It's important that he knows the game, wants to get better and wants to win. I believe too many coaches are caught up in the "great athlete" concept of recruiting.

"I would recruit anyone in the United States or World if I thought he was the right fit for our program and we could put all the pieces of the puzzle together. The University is a strong academic school, so the student-athlete must want that challenge and realize that the school can prepare him for the future.

"Finally, I think we have to recruit people who want to be part of something special, that want to win conference championships and get to the NCAAs every year."

What Albany Offers a Prospective Student-Athlete: "The University provides an opportunity to obtain a meaningful education. You can meet all types of people and go to school in a diverse population.

"The University is located in a city with many colleges and universities, plus you have the best of both worlds with access to the capital of New York and a nice campus setting. We have great resources and outstanding facilities, and a University that is growing in terms of prestige and stature."

"What also appeals to me is that Lee McElroy, our athletic director, is committed to the success of the program. He is very driven and supportive, and we have the same goals."

BROWN'S BIOGRAPHY

PERSONAL

Name: William John Brown IV Birthdate: October 8, 1971

Age: 33

Albany Record: 19-57 (3 years) Overall Record: 19-57 (3 years)

Wife: Jamie

Children: Jackson (born May 19, 2002)

EDUCATION

Miller Place High School, Miller Place, N.Y. Dowling College, B.A. in marketing, 1995 Dowling College, M.A. in management, 1997

ATHLETIC

Miller Place High School: Basketball (Four Varsity Letters) Tennis (Six Varsity Letters) Soccer (Two Varsity Letters)

Dowling College:

Basketball (Three Varsity Letters), 1991-95 Tennis (One Varsity Letter), 1995

COACHING

1995-98	College of Saint Rose	Assistant Coach
1998-99	Sullivan County Comm. College	Head Coach (30-2)
1999-00	Sullivan County Comm. College	Head Coach (28-5)
2000-01	Sullivan County Comm. College	Head Coach (32-3)
2001-02	University at Albany	Assistant Coach
2001-02	University at Albany	Head Coach (7-13)
2002-03	University at Albany	Head Coach (7-21)
2003-04	University at Albany	Head Coach (5-23)



ASSISTANT COACHES



GALLAGHER DRISCOLL ASSISTANT COACH

Gallagher Driscoll was named as assistant coach on April 4, 2002. He spent two years as an assistant at Loyola College in Maryland prior to his present appoinment.

Driscoll previously worked at UAlbany on Scott Hicks' staff from 1997-2000, as the basketball program made the transition from Division II to the Division I level. The Great Danes reached the ECAC Division II tournament on two occasions, and posted an 11-17 record in the program's inaugural Division I campaign.

During his two-year stay at Loyola, Driscoll was responsible for on-court instruction, plus handled scouting and film exchange. He worked with two of the top freshman players in the Metro Atlantic Athletic Conference.

Driscoll, 34, also coached at Le Moyne College in Syracuse, New York. The Dolphins qualified for the NCAA Division II Tournament in 1996 and 1997.

A 1992 graduate of The College of Saint Rose, Driscoll earned honorable All-America honors and was an All-New York Collegiate Athletic Conference (NYCAC) point guard. A four-year starter and three-year captain, he led the Golden Knights to four consecutive 20-plus win seasons and a '92 NCAA Tournament berth.

Driscoll, who received a B.S. in political science, graduated as St. Rose's all-time leader in assists (878) and steals (359). He is currently fourth on the NCAA Division II all-time assists list. Driscoll attended Bishop Ludden High School in Syracuse, where he was a two-time all-state and All-Central New York selection. Bishop Ludden reached the 1987 Class A state final.

Driscoll, and his wife, the former Missy Gehres, reside in the Capital Region. He serves as the conference's NABC assistant coaches representative.



CAREYEDWARDS ASSISTANT COACH

Carey Edwards is in his first season as an assistant coach. Edwards, who was appointed on June 29, 2004, was previously director of basketball operations at the University of Massachusetts.

Edwards worked at Massachusetts for two years as a member of Steve Lappas' staff. He was responsible for coordinating team travel, organizing team purchases and allotments, scheduling opponents and practice times, handling budgetary items, and organizing the UMass summer camp program.

Prior to his collegiate experience, Edwards was director of player personnel for the Chicago Blaze, a National Women's Basketball League (NWBL) franchise. His primary duties were to assist in the hiring of a head coach, assist in the negotiation of player contracts, organize the draft, and conduct preseason workouts. The Blaze captured the NWBL regular-season championship.

A standout college player at Manhattan College, Edwards was a two-time All-Metro Atlantic Athletic Conference selection and a career 1,000-point scorer. He served as team captain in his final campaign, when the Jaspers reached the NIT Tournament. As a junior, Edwards' squad posted a 23-7 record en route to the MAAC championship and a NCAA berth.

A native of Bristol, Conn., Edwards earned his B.S. in



finance from Manhattan in 1993, and has completed some coursework toward a master's degree in education. He was drafted in the third round by the United States Basketball League's New Haven Skyhawks and attended the 1994 rookie camp of the Continental Basketball Association's Connecticut Pride.

Edwards, 33, was a three-time all-state selection at Saint Paul Catholic High School. He was named the conference player of the year on three occasions, and is the school's all-time leading scorer.



CHADO'DONNELL ASSISTANT COACH

Chad O'Donnell is in his first year as a member of Will Brown's UAlbany coaching staff. He was hired as an assistant on July 6, 2004. O'Donnell was recently the director of basketball operations at the College of Charleston.

O'Donnell, who has worked on the collegiate level since 1993, assisted Charleston coach Tom Herrion in the program's day-to-day operations last year. He was responsible for academic monitoring, directing conditioning and weightlifting, managing recruiting efforts and organizing summer camps. The Cougars finished with a 20-9 record.

Prior to Charleston, O'Donnell served in the same capacity for one season at Robert Morris University after spending two years in the private sector. He was also an assistant coach at the University of New Hampshire in 1999-2000, and worked for a three-year period at the College of the Holy Cross, a Patriot League school member. At Holy Cross, he directed all national recruiting efforts for the Crusaders and coaches the junior varsity squad.

O'Donnell, 33, began his college coaching career as an assistant at Worcester State College in Massachusetts. From 1993-95, he handled the Division III program's recruiting, scouting and practice preparation, plus was the junior varsity head coach. He went to work at Bryant College in Rhode Island the following year.

A native of Mendon, Mass., O'Donnell received his B.S. in physical education from Springfield College in 1994. He has authored several articles in coaching magazines and published a book on college basketball recruiting.



BRIAN BARNES BASKETBALL OPERATIONS


Brian Barnes was appointed to the position of director of basketball operations in the 2003. He handles administrative duties, videotape exchange, travel and coordinates summer basketball camps.

Barnes was a tri-captain on the 2002-

03 UAlbany basketball squad, after making the team as a walkon in 1999. Barnes, who appeared in 40 games as a collegian, was later awarded a basketball scholarship. He graduated last spring with a B.A. in communication, including a minor in education, and is presently working on a master's degree in educational administration.

Barnes, 23, played for Gary Hunter as a senior at Catholic Central High School in Troy, New York. He was also a member of Lou Cioffi's Colonial Conference championship squad at Averill Park High School in 1997-98. Barnes has worked at both the Eastern Invitational and Five-Star summer camps.

SUPPORT STAFF



TONYTULLOCK STRENGTH & CONDITIONING

Tony Tullock was named as strength and conditioning coach in July 2000. He supervises Albany's 19-sport intercollegiate athletics program.

Tullock, 30, was previously assistant strength coach at Colgate University for

two years. He designed and administered strength programs for men's and women's ice hockey, soccer, field hockey, lacrosse and softball, and was active with the football and basketball programs. Tullock also handled daily operations of the University Fitness Center, created off-season workouts for athletes, and used video analysis to correct weightlifting techniques.

Tullock, a certified strength and conditioning specialist, was a graduate assistant at the University of Massachusetts for two years. He received a master's degree in exercise science and physiology from UMass, and earned a B.A. in psychology from Boston College, where he was a student assistant. Tullock and his wife, Sue, live in Guilderland.



KEVIN GALUSKI EQUIPMENT MANAGER

Kevin Galuski was named as head equipment manager in August 2000. He took on additional duties the following year as New York Giants Training Camp liaison. He manages all operational aspects of the summer training camp.

Galuski, 31, was previously the head equipment manager with the Arena Football League's Carolina Cobras for one year. He also worked with the AFL's Albany Firebirds from 1995-99. In his duties with both organizations, Galuski handled the supervision and maintenance of equipment and athletic gear along with game day responsibilities.

Galuski received a B.S. in sports management from Colby-Sawyer College. He is a member of the Athletic Equipment Managers Association. Galuski and his wife, Shannon, reside in the Capital Region.

MEN'S BASKETBALL



JACK KOELMEL HEAD ATHLETIC TRAINER

Jack Koelmel begins his 31st year as the head athletic trainer at the University at Albany. He is responsible for all aspects of the sports medicine program, including preventive training, injury rehabilitation and nutrition counseling.

Koelmel supervises an athletic training staff of three assistants, one graduate assistant and several volunteers.

Koelmel, 56, received a bachelor's degree in physical education from Norwich University in Vermont, where he played basketball and football and worked as a student assistant trainer. An instructor in the care and prevention of athletic injuries, Koelmel earned a M.A. in educational administration from UAlbany in 1973.

From 1992-99, Koelmel served as the NYSATA region representative. He recently received his 25-year service award from the National Athletic Trainers Association (NATA). In addition, Koelmel worked an an athletic trainer at the Empire State Games for seven years.

Koelmel and his wife, Margo Ferrara, reside in Ballston Spa with his stepchildren, Frances, Carl and Ross.

SPORTS MEDICINE

Capital Region Orthopaedic Associates works with Head Athletic Trainer Jack Koelmel and his staff to provide the more than 425 varsity athletes at University at Albany with full service health and medical care. Dr. Jim Striker, Dr. Rick Alfred and Dr. Max Alley, Dr. Shankar Das and Dr. James Schneider represent a group of orthopedic doctors who contribute heavily to the surgical and rehabilitative end of the UAlbany sports medicine program. Dr. Tony Marinello, who specializes in family practice, serves as the school's team physician.



Dr. Rick Alfred



Dr. Max Alley



Dr. Jim Striker



Dr. Tony Marinello



Dr. Shankar Das



Dr. James Schneider

ALBANY SPORTSLINE 518-442-DANE (3263)

518-442-DANE (3263) select option "1"





SUPPORT STAFF



JULIE STEINKE DIRECTOR, ACADEMIC SERVICES

Julie Steinke was named director of athletic academic support services in October 2003. Her department's mission is to maximize the academic potential of student-athletes by providing an atmosphere that enhances learning skills, ca-

reer development and personal counseling.

Steinke manages services that offer academic counseling, academic monitoring, learning and study strategies, tutoring and study sessions. In addition, individual study plans and a STAAR program designed for students who need extra assistance are offered.

Steinke previously was an assistant athletic director for student services and compliance at St. Bonaventure University. From 1999-2003, Steinke monitored all student-athlete academic progress for degree completion and NCAA eligibility purposes. She also developed St. Bonaventure's Bona's C.A.R.E.S. program (Committed Athletes Responsibly Enhancing Society), an NCAA Life Skills comparable program.

Steinke, 30, was an academic enhancement intern during the 1998-99 academic year at Rider University. She also was an academic tutor and an associate instructor in the department of kinesiology for a two-year period at Indiana University.

A native of Troy, Ohio, Steinke received her B.A. in psychology from Saint Mary's College in Indiana, and has a master's in kinesiology with a concentration in applied sport science and sports psychology from Indiana.



BRIAN DEPASQUALE ASST. A.D., MEDIA RELATIONS

Brian DePasquale was appointed as UAlbany's assistant athletics director for media relations in 1994. He is responsible for the publicity and promotion of the school's 19 men's and women's varsity sports, producing a television and radio

package for football and basketball, managing the development of the athletic web site, and publicizing New York Giants football training camp.

Prior to joining the UAlbany administrative staff, DePasquale served as assistant sports information director at Colgate University (1988-94), sports information director at Drexel University (1985-88), and information director for the East Coast Conference (1983-85).

DePasquale has worked at numerous United States Golf Association (USGA) championships, including the U.S. Open from 1993-2004, the U.S. Senior Open, the 1997 Walker Cup, and 2004 U.S. Women's Open. He also served as a press officer at the 1992 XVI Winter Olympic Games in Albertville, France, where he handled ski jumping, Nordic combined and ice hockey. From 1989-91, he was a USOC press officer at three U.S. Olympic Festivals.

A native of Canton, Ohio, DePasquale has been on the media relations staff at NCAA men's basketball and men's lacrosse championships. He was a staff member at the 1996 Final Four at The Meadowlands in New Jersey and five lacrosse "final four" events.

DePasquale, 45, received a B.A. in journalism with a concentration in broadcasting and a master's degree in athletic administration from The Ohio State University.



GAIL CUMMINGS-DANSON ASSOCIATE A.D./COMPLIANCE

Gail Cummings-Danson has helped manage UAlbany's intercollegiate program since being hired as associate director of athletics in 1994. She has been responsible for the department's day-to-day operations as head of personnel.

Cummings-Danson, 38, recently took on additional duties with regard to compliance and student services on an interim basis. She will administer the school's NCAA compliance and rules education program, plus oversee athletic academic student services.

Cummings-Danson served as interim director of athletics and recreation in 1999-2000. She also was interim assistant vice president for student affairs in the previous academic year. In that role, she oversaw the division's multi-million dollar operating budget, and was responsible for all student affairs' human resource issues.

An assistant director of athletics at Temple University prior to her move to UAlbany, Cummings-Danson was also Connecticut College's assistant athletics director and business manager in 1989-90. She coached women's lacrosse at the collegiate level, and was the head coach at both UAlbany and Connecticut College.

A native of Huntsville, Ontario, Cummings-Danson was an All-America attack on Temple's 1988 Division I national championship lacrosse team. She was enshrined into the school's Athletic Hall of Fame in 2000. A member of the 1993 World Championship squad, Cummings-Danson became the first woman to be inducted into the Ontario Lacrosse Hall of Fame.

Cummings-Danson has a Ph.D. in sports management from Temple University. She also earned a master's degree in athletic administration and a B.S. in physical education from her alma mater.

Cummings-Danson has served on the NCAA Division I Peer Review Team and the ECAC's Executive Council and Eligibility and Infractions Committee.



EDDIE SCOTT ACADEMIC SERVICES

Eddie Scott is in his second year as assistant director of athletic academic support services. His department's mission is to maximize the academic potential of student-athletes by providing an atmosphere that enhances learning skills,

career development and personal counseling.

Scott, 25, was a captain on the 2002 UAlbany baseball team, and earned first-team All-America East Conference honors. He batted .339 as a senior center fielder, and added 27 RBI, nine doubles and two home runs. Scott finished his career ranked among the program's all-time leaders in stolen bases (52), total hits (154), runs (111) and doubles (24).

Scott was chosen to the Verizon Academic All-America national third-team in the spring of 2002. He received the school's Presidential Scholar-Athlete Award and an ECAC Merit Medal as the top senior male student-athlete. Scott, who served on UAlbany's Student-Athlete Advisory Committee, was a four-time Spellman Award recipient with the highest GPA for an African-American in his class. He graduated magna cum laude with a B.A. in psychology and has a minor in sociology.





There is a sense of anticipation and excitement in the air as the University at Albany prepares for its sixth season at the Division I level. The Great Danes labored through a tough season one year ago with an eye toward the future and a limited roster.

"This is the first time I feel expectation from people," said UAlbany coach Will Brown, whose team was shackled by injuries and reduced to a six-man rotation last year. "I have my own basketball team now, and as a coach you want to have your own kids that fit your type of personality.

"We had to play ugly to survive in the past. This team expects to be good, but it's going to take work. We have the pieces of the puzzle in place to be successful, but we all have to be on the same page."

The Great Danes, who return all five starters, have a balanced roster that consists of two seniors, six juniors, three sophomores and four freshmen.

"We have a chance to be pretty good," Brown offers. "We have a lot of talent. There's only five positions on the floor, forty minutes at each position and 200 minutes in a game. We need to divide those up. That's competitive, it's healthy, and it shows you have arrived as a program. Now we have to go out and win games."

UALBANY BY POSITIONS

GUARDS: UAlbany is fortunate to have the America East Conference's top rookies from the previous two seasons in **Jamar Wilson** and **Jon lati**. Wilson, a sophomore, is fully recovered from last year's season-ending knee surgery, while lati (5'9") returns from an impressive freshman campaign.

Wilson, who was second among the conference scoring leaders in 2002-03 with an 18.9 average, established the school's single-season freshman record with 509 points. A second-team all-conference selection, Wilson (6'1") tallied 20-plus points 12 times and 30 or more against four opponents.

"He is gifted offensively," Brown states. "He can score in transition and in a halfcourt situation, and is always in an attack mode."

lati logged the most minutes of any Division I player in 2003-04, and played 40-plus against 21 opponents. lati, who averaged 14.0 points and was among the league leaders in assists (3.0 pg) and three-point field goals (2.4 pg), won't carry the same burden.

"Less minutes will help him," Brown

offers. "He's added 12 pounds and looks great. I think you'll see how good a shooter he is this season."

Courtney Johnson went from walkon to starter in just a couple of month's time. Johnson (6'1") was the surprise of last year's team, as he averaged 5.6 points, 3.8 rebounds and 2.4 assists. His defensive play also stifled the opposition's offensive threats.

Lucious Jordan and Brandon
Perry, a pair of transfers, should
contribute immediately. Jordan was
Loyola College's top scorer for two
seasons before arriving on the
UAlbany campus. Perry, who played
on the junior college level in Texas, is
an exceptional shooter.

"Lucious has already become our leader on and off the floor," Brown says. "He's a slasher, who shoots well enough, and has the ability to get to the basket and free throw line. He can also frustrate a good offense with his physical presence on the perimeter."

Freshmen **Brian Lillis** (6'5") and **David Bauman** (6'2') will also have something to contibute as their UAlbany careers unfold. Each had illustrious high school careers in Iowa and Pennsylvania, respectively.

FORWARDS: The Great Danes' frontcourt features a pair of proven scorers and rebounders with **Levi Levine** (6'6") and **Aquawasi St. Hillaire** (6'6") patrolling the baseline.


Levine, who has started 56 consecutive games as a collegian and scored in double figures 47 times, played nearly 38 minutes each time out last season. He was eighth in the A-East with a 14.3 scoring average as a sophomore, and added 6.1 rebounds.

"Levi is a tough match-up, because he can do many things," Brown says. "He can score and rebound, and knows how to play. His minutes will go down, but that should make him better."

St. Hillaire, who received the team's most valuable player award, has made great strides in the off-season. With his athleticism, he averaged 9.8 points and 6.8 rebounds, and capped off the year with an 18-point, 12-rebound effort in the opening round of the America East postseason tournament.

"He's stronger and wants to build on last year's performance," Brown says. "He is very explosive off the floor and a good offensive rebounder."

Christopher Wyatt has been through the ups and downs with regard to his health. However, the 6-foot-6



America East's Top Rookie Jon lati

forward put in a full season as a junior and became a major contributor. He averaged 6.3 points and 5.0 rebounds.

"Chris wants to go out on a positive note," Brown says. "He has the experience to be a leader."

Jerrad Knotts (6'6") and Brent Wilson (6'8") also figure to see playing time. Knotts, who has improved his conditioning, contributed 3.8 points and 2.2 rebounds as a sophomore. Wilson, arguably the most skilled frontline player in the program, was a first-team all-state selection on the lowa high school scene. His defense and rebounding will have a positive impact.

CENTERS: The Great Danes have their first legitimate low post player since upgrading to Division I in Boston College transfer **Kirsten Zoellner**, a 7-foot-1, 275-pound center.

"He adds a dimension to our team that we have not had," Brown comments. "He has the size and strength to score or get fouled in the lane, and can clog up the middle. We can't forget about him; he must get touches."

Freshman **Joe Dyson** (6'9") earned all-state recognition in his native Delaware by combining size with touch. He will have the luxury of learning in practice on a daily basis.

OUTLOOK: The Great Danes are expecting to be more competitive in the America East. "If we do the things we have done in the past, that is play good defense and rebound, then we will be successful because we can score with the ball," Brown explains. "The keys to our season are role acceptance, work ethic, a defensive mind set, sharing the ball, leadership and having fun."





2004-05 University at Albany Basketball Roster

NUME	RICAL					
No.	Name	Pos.	CI.	Ht.	Wt.	Hometown (High School)
1	Brandon Perry	G	Jr.	6-2	190	Carrollton, Texas (Newman-Smith)
2	Courtney Johnson*	G	So.	6-0	200	Far Rockaway, N.Y. (Bishop Loughlin)
3	David Bauman	G	Fr.	6-2	165	Sarver, Pa. (Freeport)
4	Lucious Jordan	G	Jr.	6-2	207	Albany, N.Y. (Colonie Central)
5	Kenny MacCalla	G	Jr.	6-2	190	Middletown, N.Y. (Middletown)
11	Levi Levine**	F	Jr.	6-6	220	New York, N.Y. (Cheshire Academy, Conn.)
12	Kirsten Zoellner	С	Jr.	7-1	275	Hannover, Germany (IGS-Hannover-Linden)
14	Jon lati*	G	So.	5-9	170	York, Pa. (York Catholic)
20	Brian Lillis	G/F	Fr.	6-5	210	Urbandale, Iowa (West Des Moines Dowling)
21	Christopher Wyatt***	F	Sr.	6-6	220	Horsham, Pa. (Hatboro-Horsham)
23	Jerrad Knotts**	F	Jr.	6-6	245	Colton, Calif. (St. James School, Md.)
31	Jamar Wilson*	G	So.	6-1	185	Bronx, N.Y. (Our Savior New American School)
34	Brent Wilson	F	Fr.	6-8	230	Cedar Rapids, Iowa (Prairie)
44	Aquawasi St. Hillaire*	F	Sr.	6-6	197	Brooklyn, N.Y. (Erasmus Hall)
54	Joe Dyson	С	Fr.	6-9	260	Wilmington, Del. (Sanford School)

ALPHABETICAL

	ADLITOAL					
No.	Name	Pos.	CI.	Ht.	Wt.	High School/Hometown
3	David Bauman	G	Fr.	6-2	165	Sarver, Pa. (Freeport)
54	Joe Dyson	С	Fr.	6-9	260	Wilmington, Del. (Sanford School)
14	Jon lati*	G	So.	5-9	170	York, Pa. (York Catholic)
2	Courtney Johnson*	G	So.	6-0	200	Far Rockaway, N.Y. (Bishop Loughlin)
4	Lucious Jordan	G	Jr.	6-2	207	Albany, N.Y. (Colonie Central)
23	Jerrad Knotts**	F	Jr.	6-6	245	Colton, Calif. (St. James School, Md.)
11	Levi Levine**	F	Jr.	6-6	220	New York, N.Y. (Cheshire Academy, Conn.)
20	Brian Lillis	G/F	Fr.	6-5	210	Urbandale, Iowa (West Des Moines Dowling)
5	Kenny MacCalla	G	Jr.	6-2	190	Middletown, N.Y. (Middletown)
1	+Brandon Perry	G	Jr.	6-2	190	Carrollton, Texas (Newman-Smith)
44	Aquawasi St. Hillaire*	F	Sr.	6-6	197	Brooklyn, N.Y. (Erasmus Hall)
34	Brent Wilson	F	Fr.	6-8	230	Cedar Rapids, Iowa (Prairie)
31	Jamar Wilson*	G	So.	6-1	185	Bronx, N.Y. (Our Savior New American School)
21	Christopher Wyatt***	F	Sr.	6-6	220	Horsham, Pa. (Hatboro-Horsham)
12	Kirsten Zoellner	С	Jr.	7-1	275	Hannover, Germany (IGS-Hannover-Linden)

^{*}Letters Won

COACHING STAFF

Head Coach: Will Brown (Dowling '95)

Assistant Coach: Gallagher Driscoll (St. Rose '92)
Assistant Coach: Carey Edwards (Manhattan '93)
Assistant Coach: Chad O'Donnell (Springfield '94)
Basketball Operations: Brian Barnes (Albany '03)

Pronunciation Guide

Aquawasi St. Hillaire a-qwah-zee, saint-hill-yair
Jerrad Knottsjair-ed
Jon latiyawh-tee
Lucious Jordanlou-shus
Levi Levinelee-vie
Brian Lillis
Jamar Wilson ja-marr
Horsham hor-shem
Kirsten Zoellnerzole-nur

Managers: Joe Fallacaro, Matt Neufeld, Chris Gaige, Ara McMahon, Angelo Cecere, Jonathan Luskin, James Stayne





⁺Jacksonville (Texas) C.C. transfer

PLAYER SUMMARY

Starters Returning: 5

Jon lati, Guard (28) Courtney Johnson, Guard (19) Levi Levine, Forward (28) Aquawasi St. Hillaire, Forward (27) Chris Wyatt, Forward (23)

Starters Lost: 0

None

Others Returning With Starting Experience: 2

Jerrad Knotts, Forward (5) Jamar Wilson, Guard (1)

Letterwinners Returning: 6

Jon lati, Guard Courtney Johnson, Guard Jerrad Knotts, Forward Levi Levine, Forward Aquawasi St. Hillaire, Forward Chris Wyatt, Forward

Lettermen Lost: 2

Todd Martin, Forward Janis Pipikis, Center

Others Returning: 1

Kenny MacCalla, Guard

Newcomers: 7

David Bauman, Guard Joe Dyson, Center Lucious Jordan, Guard Brian Lillis, Guard/Forward Brandon Perry, Guard Brent Wilson, Forward Kirsten Zoellner, Center

UAlbany Roster by State California (1)

Jerrad Knotts (Colton)

Delaware (1)

Joe Dyson (Wilmington)

lowa (2)

Brian Lillis (Urbandale) Brent Wilson (Cedar Rapids)

New York (6)

Courtney Johnson (Far Rockaway) Lucious Jordan (Albany) Levi Levine (New York City) Kenny MacCalla (Middletown) Aquawasi St. Hillaire (Brooklyn) Jamar Wilson (Bronx)

Pennsylvania (3)

David Bauman (Sarver) Jon lati (York)

Chris Wyatt (Horsham)

Offilis Wyatt (Florish

Texas(1)

Brandon Perry (Carrollton)

MEN'S BASKETBALL

European Countries (1)

Kirsten Zoellner (Germany)

Albany Roster by Class Seniors (2)

Aquawasi St. Hillaire Chris Wyatt

Juniors (6)


Jerrad Knotts Lucious Jordan Levi Levine Kenny MacCalla Brandon Perry Kirsten Zoellner

Sophomores (3)

Jon lati Courtney Johnson Jamar Wilson

Freshmen (4)

David Bauman Joe Dyson Brian Lillis Brent Wilson




2004-05 University at Albany "Great Danes" Basketball Team: (Back Row -- left to right) Head Coach Will Brown, Assistant Coach Carey Edwards, Manager Chris Gaige, Manager Ara McMahon, Brian Lillis, Brent Wilson, Kirsten Zoellner, Joe Dyson, David Bauman, Assistant Coach Gallagher Driscoll, Assistant Coach Chad O'Donnell, Administrative Assistant Brian Barnes. (Front Row -- left to right) Brandon Perry, Kenny MacCalla, Jamar Wilson, Lucious Jordan, Aquawasi St. Hillaire, Christopher Wyatt, Levi Levine, Jon lati, Courtney Johnson, Jerrad Knotts.





MEET THE GREAT DANES









31
Jamar Wilson

Guard, 6-1, 185, So. Our Savior New American School Bronx. N.Y.

Missed all but one game last year after fracturing the lower end of his right patella ... surgery was successfully performed on Dec. 29 and a two-month rehabilitation period followed ... 2003 America East Conference Rookie of the Year ... can play at both guard positions ... athlete with considerable body control ... excellent ballhandling skills ... Coach Brown Says: "He's the most talented player in our program. Jamar is fully recovered from his injury, but now needs to get rid of the rust. He is gifted offensively; you can't take a possession off against him." ... 2003-04: Scored 13 points to go with two assists in his lone appearance of the season at Colgate on Dec. 2 ... had season-ending knee surgery later in the month ... 2002-03: Established school's single-season freshman scoring record with 509 points ... eighth-best single-season point total in UAlbany history ... ninth player in school history to score 500 points in a season ... named second-team all-conference ... chosen to America East All-Rookie Team ... second Albany player to earn all-league honors since school joined America East in 2001-02 ... eclipsed a 47-year-old record, when he scored 509 points as a freshman ... Gary Holway had 497 in 1955-56 ... ranked second in the conference in scoring with an 18.9 average, but led all scorers in A-East games at 21.2 points per game ... second among the league leaders in field goal percentage (.488) and free throw percentage (.815), plus was eighth in assists (3.3 pg) ... America East player of the week on Feb. 17, after averaging 34.5 points and 8.0 rebounds in two league victories ... career-high 39 points (14-17 FGs) vs. New Hampshire on Feb. 16, the highest total by an America East player last year ... the scoring total set a UAlbany freshman standard, and was one off the school's single-game record ... America East rookie of the week five times ... posted a 21game, double-figure scoring streak ... 20-plus points 12 times, including 30 or more in four contests ... scored 30 points in both meetings with Stony Brook ... 30 points and a career-high 11 rebounds vs. Robert Morris ... two double-doubles ... first freshman since E.J. Gallup to score 30-plus ... first UAlbany player to total 30 points in back-to-back games since Morrison Teague in 1988-89 ... tallied 29 points against nationallyranked Syracuse at Carrier Dome ... 19 points, eight rebounds and five assists in regular-season finale at Vermont ... teamed with Levi Levine to form third-highest freshman scoring duo in Division I last season ... High School: Attended Our Savior New American School in Centereach, New York ... National Association of Christian Athletes (NACA) first-team All-American ... led Pioneers to a 25-11 record and the 2002 NACA Division I Boys Basketball National Championship ... scored 25 points in 83-81 championship victory over Central Park Christian, of Birmingham, Ala. ... named to NACA all-tournament team, plus earned MVP award ... averaged 14.2 points, 5.1 assists, 2.6 rebounds and 1.9 steals as a senior captain ... shot 50.8 percent from the field and 77 percent from the line ... career-high 36 points vs. Milford (Conn.) Academy ... careerbest 16 assists vs. Notre Dame (Va.) Academy ... MVP of Slam Dunk Challenge ... Las Vegas Holiday Prep Classic alltournament team ... contributed 13 points, six assists and five rebounds as a junior, when his team posted a 26-9 record and reached the NACA national tournament ... originally attended All Hallows High School in New York City ... **Personal:** Major is sociology with a dual minor in business administration and education ... born 2-22-84 ... given name is Jamar J. Wilson ... father is Bobby Livingston ... mother is Carolyn Wilson ... his cousin, Dyree Wilson, was a two-time All-Metro Atlantic Athletic Conference selection at Iona College in 2000 and 2001 ... 2003 New York Giants training camp staff.


CAREER HIGHS

PTS: 39 vs. New Hampshire (2-16-03)
REB: 11 vs. Robert Morris (12-21-02)
FG: 14 vs. New Hampshire (2-16-03)
FGA: 20 vs. Robert Morris (12-21-02)
FT: 13 vs. Stony Brook (2-14-03)
FTA: 14 vs. two opponents
3FG: 4 vs. Robert Morris (12-21-02)
AST: 6 vs. New Hampshire (1-11-03)
6 vs. Hartford (1-29-03)
6 vs. Vermont (3-9-03)
STL: 5 vs. Boston U. (1-8-03)
BLK: 1 vs. two opponents

MIN: 53 vs. Dartmouth (1-25-03)

UAlbany's All-Time Season Scoring Leaders


Name (Years)	<u>Games</u>	Pts.
1. Jason Graber (1993-94)	28	568
2. Morrison Teague (1988-89)	28	556
3. Jason Graber (1992-93)	25	537
4. Rich Margison (1968-69)	24	530
5. Don Cohen (1959-60)	26	523
6. Andre Duncan (1997-98)	27	520
7. Rich Margison (1967-68)	22	514
8. Jamar Wilson (2002-03)	27	509
9. Don Cohen (1960-61)	28	507
10. Gary Holway (1955-56)	20	497







RETURNEES



Levi Levine

Forward, 6-6, 220, Jr. Cheshire Academy (Conn.) New York, N.Y.


Among the America East Conference scoring and rebounding leaders as a sophomore ... made 56 consecutive starts ... double-figure scorer on 47 occasions ... can play either forward position ... 2003 America East All-Rookie Team ... scored at every level of competition, including high school and prep school ... Coach Brown Says: "A man who has no position, but he still gets it done in every category. He can score, rebound and knows how to play. He accepts pressure and is the ultimate competitor. His minutes may go down, but that will make him and our team better." ... 2003-04: Eighth in scoring (14.3 ppg) and 12th in rebounding (6.1 pg) among the America East leaders ... also sixth in free throw percentage (.760) and tied for eighth in steals (1.64 pg) ... team captain ... played 40 or more minutes in 13 contests ... tallied 20 or more points for the eighth time as a collegian against Northeastern on Feb. 29, as he netted 20 points (8-13 FGs) to go with three assists and three steals ... recorded his fifth career double-double with a 22-point, 10-rebound effort against Hartford (Feb. 21) ... totaled 14 points, eight rebounds, three assists and a season-high five steals vs. New Hampshire (Feb. 7) ... Levine had a 21-game, doublefigure scoring streak halted on Dec. 22, before a string of 10 straight games in twin figures was stopped on Jan. 28 ... accounted for 22 points, five rebounds and four steals against UMBC (Jan. 2) ... also had 22 points with eight rebounds and a career-high seven assists vs. Sacred Heart on Dec. 20 ... seven or more rebounds against 14 opponents ... Levine netted 30 points, a career-high, at Long Island on Dec. 10 ... he posted the first 30-plus scoring total by a Great Dane since Jamar Wilson had 39 the previous year against New Hampshire ... Levine registered a double-double in the season opener versus Siena with 15 points and 10 rebounds ... 2002-03: A starter in all 28 games ... among the America East leaders in several categories ... eighth in scoring (13.2 ppg), 11th in rebounding (6.0 ppg) and tied for seventh in steals (1.57 pg) ... scored in double figures in 24 of 28 contests ... reached twin figures in 15 consecutive games to end the season ... averaged 14.5 points and 6.9 rebounds during that span ... America East rookie of the week twice ... scored 18 points in A-East quarterfinal against Vermont at Boston U.'s Walter Brown Arena ... recorded third double-double of the season with 16 points and 12 rebounds vs. Northeastern (Feb. 2) ... also dished out a seasonbest six assists ... 19 points and 12 rebounds in doubleovertime loss at Stony Brook (Jan. 19) ... 11-point, 10-rebound effort in triple-overtime win against Dartmouth (Jan. 25) ... grabbed seven or more rebounds 10 times ... season-high 24 points on 11-of-18 shooting vs. Long Island 23 points at Binghamton (Jan. 21) ... 15 points, eight boards, three assists and a career-best four blocks in 61-54 victory over Colgate ... totaled 15 points, five rebounds, three assists and three steals vs. nationally-ranked Notre Dame ... 12 points, five rebounds and five steals vs. Syracuse in Carrier Dome ... Levine and Jamar Wilson ranked third among the nation's top freshman scoring duos with a combined 32.1 scoring average... High School: Attended Cheshire Academy in Connecticut ... totaled

27 points, 12 rebounds and five assists per game in 2001-02 ... led team to an 11-8 record, including eight consecutive victories ... scored 31 points against three teams ... New England Prep League Class B all-star ... averaged 17 points and 11 rebounds in his first prep season ... received honorable mention all-league recognition ... two-time captain ... spent the previous two years at Manhattan Center High School in New York ... chosen to the Public School Athletic League (PSAL) All-Manhattan I-A team by the New York Daily News ... contributed 21 points, nine rebounds and four assists in 1999-2000 ... also member of track and cross country squads ... Personal: Major is sociology with a minor in communication ... born 11-25-82 ... given name is Levi N. Levine ... father is Levi Levine, Sr. ... mother is Mrs. Juna Smith ... has two brothers, Kenneth and Earnest Smith, and two sisters, Malaika and Beatrice Smith.

CAREER HIGHS

PTS: 30 vs. Long Island (12-10-03) **REB:** 12 vs. Stony Brook (1-19-03) 12 vs. Northeastern (2-2-03) 11 vs. Long Island (12-11-02) FGA: 21 vs. Pittsburgh (11-28-03) 21 vs. Sacred Heart (12-20-03) 9 vs. Long Island (12-10-03) FTA: 11 vs. Long Island (12-10-03) 3FG: 4 vs. three opponents

AST: 7 vs. Sacred Heart (12-20-03) STL: 6 vs. Northeastern (2-26-03) BLK: 4 vs. Colgate (1-2-03) MIN: 50 vs. Dartmouth (1-25-03)









21 Christopher Wyatt

Forward, 6-6, 220, Sr. Hatboro-Horsham H.S. Horsham, Pa.

Tri-Captain ... appeared in 77 games over his first three seasons with the UAlbany program ... three varsity letters ... good-sized athlete with a long physique ... played in a well-coached suburban Philadelphia high school program ... one of 321 NCAA student-athletes to attend 2004 NCAA Leadership Conference in Florida ... Coach Brown Says: "If he can stay healthy, he will be a major contributor. He is extremely athletic and experienced. He wants to finish his career on a positive note." ... 2003-04: Started in 23 of 28 games played ... made 21 consecutive starts to finish the season ... came off a sophomore campaign in which he was bothered by several injuries, including plantar fasciitis in both feet ... scored in double figures five times ... season-high 13 points vs. Northeastern on Feb. 29 ... added four rebounds and two steals ... averaged 8.2 points and 5.7 rebounds over his last 15 games of the season ... nine points, five rebounds and a career-high four blocks against Hartford (Feb. 21) ... also had 10 points vs. Stony Brook on Feb. 18 ... tallied 10 points against Maine on Jan. 18 to record back-toback double-figure games for the first time in nearly two years ... scored 11 points versus Binghamton on Jan. 14, his highest total since Feb. 2, 2002 ... six or more rebounds vs. nine opponents ... 2002-03: Averaged 1.7 points and 3.3 rebounds in 24 appearances ... also made five starts ... missed nearly four games in December with an injury ... season-highs in points (6) and rebounds (7) in America East win over New Hampshire (Jan. 11) ... made a steal and two free throws with 5.3 seconds remaining in the victory ... six points and six rebounds at Maine (Jan. 4) ... six-plus rebounds against six opponents ... best outing after the month of January came against Stony Brook (Feb. 14), when he had four points and three rebounds ... two points, five rebounds and two blocks in season-high 32 minutes at Northeastern (Feb. 26) ... 2001-02: One of three returning starters ... worked his way into the lineup in early January ... contributed 4.7 points and 3.0 rebounds per game ... started 19 of 25 games played ... averaged 5.6 points and 3.3 rebounds in 17 consecutive starts at forward ... established season-highs in points (16) and rebounds (9) in a 65-54 victory at Stony Brook on Feb. 2 ... 11-point, 8-rebound performance against New Hampshire (Jan. 30) ... named America East Conference Rookie of the Week in early February ... four rebounds, four steals and two blocks in season-high 36 minutes vs. Siena ... eighth among the A-East leaders in blocked shots at 0.64 per game ... two blocks against four opponents ... made 50.5 percent of his field goal attempts on 47-of-93 shooting ... four or more rebounds versus seven teams ... High School: Averaged 10.0 points and 6.5 rebounds per game as a senior ... named Suburban One League American Conference Liberty Division second team on two occasions ... the Hatters finished with a 25-7 record and reached the PIAA state Class AAAA quarterfinal round ... contributed 9.0 points per game as a junior on a 27-5 team ... program captured two Suburban One Liberty championships ... fourth player on scholastic team to sign with a NCAA Division I program ... his teammate, Pat Carroll, is a senior starter at St. Joseph's ... **Personal:** Major is history with a minor in education


... born 10-10-82 ... given name is Christopher E. Wyatt ... father is Mike Wyatt ... mother is Doreen Hackey ... has one brother, Brandon ... member of UAlbany's Student-Athlete Advisory Committee.

CAREER HIGHS

PTS: 16 vs. Stony Brook (2-2-02)
REB: 12 vs. New Hampshire (2-7-04)
FG: 7 vs. Stony Brook (2-2-02)
FGA: 11 vs. Stony Brook (2-2-02)
FT: 6 vs. New Hampshire (3-5-04)
FTA: 9 vs. New Hampshire (1-30-02)
AST: 3 vs. Binghamton (2-11-04)
STL: 4 vs. Siena (11-27-01)

4 vs. Vermont (1-28-04) **BLK:** 4 vs. Hartford (2-21-04)

MIN: 39 vs. New Hampshire (2-7-04) & Binghamton (2-11-04)




What is a Great Dane?

The University at Albany adopted the nickname "Great Danes" in the spring of 1965. UAlbany's mascot was founded in a contest on campus for a \$25 savings bond. The judging committee made the choice as, "The Great Dane is noted for its grandeur, its alertness, and its intelligence. It is an animal whose prowess and strength are easily recognizable and readily admired." Contest winner Kathy Earle explained the Great Dane was renown for its "size, weight, strength, character, courage, speed, and stamina."

In the 1960s, UAlbany grew from a college for teachers to a top research university. The old school mascot, "Pierre the Pedguin," representing the Pedagogues, seemed inappropriate as the University's mascot and nickname.







44Aquawasi St. Hillaire

Forward, 6-6, 197, Sr. Erasmus Hall H.S. Brooklyn, N.Y.

Tri-Captain ... athletic swingman who is in his third year with the UAlbany program ... started 27 of 28 games as a junior ... Coach Brown Says: "Our most athletic player, he gets off the floor and is really explosive. Has improved as much as any player in our program from last year." ... UAlbany: Received 2004 team MVP award ... third on team in scoring at 9.8 points per game ... sixth among the America East Conference rebounding leaders (6.8 pg) ... fifth double-double of the season with an 18-point, 12-rebound performance against New Hampshire in A-East tournament's first round ... totaled seven points, nine rebounds and a career-high six assists in regular-season finale against Northeastern on Feb. 29 ... accounted for 17 points against Hartford on Feb. 21, and added five rebounds and four assists ... grabbed 10 rebounds and blocked a careerbest four shots in a double-overtime loss to Stony Brook (Feb. 18) ... had a 10-point, 11-rebound outing vs. Maine (Feb. 14) ... scored a career-high 19 points (9-12 FGs) at Northeastern on Jan. 11, plus had seven rebounds and three blocks ... posted a 17-point, 12-rebound effort at Massachusetts on Dec. 28 ... had six of his 13 points in overtime against Lehigh on Dec. 22 ... totaled 13 points and 14 rebounds at Colgate (Dec. 2) ... his rebounding total was the most since Alex Barnhill had 14 vs. Dartmouth on Jan. 24, 2001 ... seven or more boards against 14 opponents ... scored in double digits 17 times ... worked on his academic studies and his strength and conditioning as a redshirt during the 2002-03 season ... Junior College: SUNY-Delhi transfer ... National Junior College Athletic Association honorable mention All-American ... averaged 12 points, 10 rebounds and two blocks in 2001-02 ... team's defensive stopper ... first-team All-NJCAA Region III ... led his team to the Region III, District championship and a 30-1 record ... named to NJCAA all-tournament team ... Broncos captured a pair of conference and regional titles during his two years with the program ... High School: Attended Erasmus High ... won three varsity letters in basketball ... senior captain ... Personal: Major is economics with a minor in sociology ... born 7-28-80 in Grenada ... given name is Aquawasi Marlon St. Hillaire ... mother is Mrs. Theresa Williams ... has one daughter, Anai ... has four brothers, Kwaysi Rougier, and Dave, Dennis and Michael St. Hillaire, and five sisters, Debbra, Donna, Akada, Diane and Janel St. Hillaire.

CAREER HIGHS

PTS: 19 vs. Northeastern (1-11-04)
REB: 14 vs. Colgate (12-2-03)
FG: 9 vs. Northeastern (1-11-04)
FGA: 13 vs. Maine (2-14-04)

FT: 7 vs. Massachusetts (12-28-03) FTA: 8 vs. Massachusetts (12-28-03) 3FG: 1 vs. Long Island (12-10-03)

AST: 6 vs. Northeastern (2-29-04) **STL:** 3 vs. Massachusetts (12-28-03)

3 vs. Binghamton (1-14-04) 3 vs. Stony Brook (2-18-04)

BLK: 4 vs. Stony Brook (2-18-04) **MIN:** 49 vs. Stony Brook (2-18-04)





23

Jerrad Knotts

Forward, 6-6, 245, Jr. St. James School (Md.) Colton, Calif.

Appeared in 53 games as a collegian ... averaged 17.4 minutes off the bench as a sophomore ... a good shooter who has range to the three-point line ... Coach Brown Says: "He needs to do the dirty work to help us. He has great footwork in the low post and can face up to the basket and shoot. Has improved greatly from his sophomore year." ... 2003-04: Averaged 3.8 points and 2.2 rebounds ... made five starts in his 28 appearances ... scored 12 points, his first time in double figures at the collegiate level, against UMBC on Jan. 2 ... posted career-highs in points (15) and minutes (33) against Boston U. on Jan. 4 ... made 5-of-10 from the field and 5-of-7 from the line ... averaged 10.0 points over a four-game stretch from Dec. 30-Jan. 8 ... scored nine points in a 64-60 victory at UMBC (Feb. 4) ... tallied nine points and five rebounds against nationally-ranked Pittsburgh (Nov. 28) ... career-best six rebounds vs. Stony Brook on Feb. 18 ... career-best three assists at Vermont on Feb. 26 ... gathered in four or more rebounds on seven occasions ... 2002-03: Averaged 1.7 points and 1.0 rebounds in nearly 10 minutes per outing as a first-year player ... scored against 11 opponents ... season-high nine points on 4-of-5 shooting in America East Tournament quarterfinal against Vermont ... added two rebounds and one assist in a season-best 23 minutes ... tallied six points in his first game as a collegian versus Siena at Pepsi Arena ... three points and three rebounds in his only start of the season at Northeastern (Feb. 26) ... turned in his best effort since the month of December with four points and three rebounds in an overtime loss against Northeastern (Feb. 2) ... High School: Three-sport athlete in football, basketball and lacrosse at St. James School, located near Hagerstown, Maryland ... 2002 Tri-State Small School Player of the Year ... two-time consensus all-area selection ... chosen to the All-Washington County and All-Mid Atlantic Conference teams on two occasions ... averaged 28 points and 12 rebounds per game as a senior ... canned 75 three-point field goals ... finished his career as the school's alltime scorer with 1,638 points ... played tight end and defensive end on football team ... Personal: Major is information science and policy ... education minor ... born 10-12-83 in San Bernardino, Calif. ... given name is Jerrad Alexander Knotts ... parents are James and Gwen Knotts ... has one brother, Derek Nealy, and one sister, Nicole Knotts.

CAREER HIGHS

PTS: 15 vs. Boston U. (1-4-04)
REB: 6 vs. Stony Brook (2-18-04)
FG: 5 vs. Boston U. (1-4-04)
FGA: 11 vs. Pittsburgh (11-28-03)
FT: 6 vs. UMBC (1-2-04)
FTA: 8 vs. UMBC (1-2-04)
3FG: 3 vs. Pittsburgh (11-28-03)
AST: 3 vs. Vermont (2-26-04)
STL: 3 vs. New Hampshire (1-8-04)
BLK: 1 vs. six opponents

MIN: 33 vs. Boston U. (1-4-04)



14 Jon lati Guard, 5-9, 170, So. York Catholic H.S. York. Pa.

2004 America East Conference Rookie of the Year ... second consecutive UAlbany player to receive the award ... led nation in minutes played with 1,121 for a 40.0 average ... played 40 or more minutes in 21 contests ... scored more than 2,000 points at the scholastic level ... Coach Brown Says: "Jon had an unbelieveable freshman year, especially under the circumstances. He did not have the luxury to sit and learn. He handled the pressure placed on him and the minutes played to become the conference's top rookie." ... UAlbany: Ninth among the America East Conference leaders in scoring at 14.0 points per game ... also fifth in assists (3.0 pg) and sixth in 3-point field goals made (2.43 pg) ... lati's 68 three-pointers rank No. 8 on the school's single-season chart ... second-best 3-point total by a freshman ... America East rookie of the week seven times (Dec. 8, Dec. 15, Dec. 29, Jan. 12, Feb. 2, Feb. 9 & Feb. 23) ... scored in double digits in 23 of 28 games ... had a 12-game, double-figure scoring streak ended in the regular-season finale ... career-high 26 points (11-20 FGs) in 50 minutes of play against Stony Brook, a double-overtime affair on Feb. 18 ... 14 points and tied a career-best with six assists in a 77-59 win over Hartford (Feb. 21) ... posted a 5-to-1 assist/turnover ratio in his team's three conference wins ... 22 points and four assists in a 64-60 win at UMBC (Feb. 4) ... game-high 18 points vs. Vermont on Jan. 28, reaching that total or better on five occasions ... netted 14 of his 23 points in the first half in a 57-52 victory at New Hampshire on Jan. 8 ... scored 13 of his 15 points before halftime against Siena in the season opener ... four-plus assists vs. nine teams ... had a surgical procedure in August 2004 to repair a labrum tear in his shoulder ... High School: Associated Press Class AA first-team all-state selection ... averaged 23.7 points, five assists, five rebounds and four steals as a senior ... York Daily Record Division II Co-Player of the Year ... three-time York Interscholastic Athletic Association all-star ... beat Milton Hershey High with baseline jumper in overtime to propel Irish to first PIAA state tournament berth since 1999 ... York Catholic captured District 3 title ... AP Small School all-state fifth team as a junior, when he averaged 24.8 points per game ... set school's single-game mark with 56 points against York Suburban at 2001 Special Olympics Holiday Classic ... featured in Sports Illustrated's "Faces in the Crowd" ... school's all-time leading scorer with 2,216 points, the second-highest total in York County history ... Personal: Major is sociology ... born 11-15-84 ... given name is Jon P. lati ... parents are Frank and Lynne lati ... has one brother, Jacob.

CAREER HIGHS

PTS: 26 vs. Stony Brook (2-18-04) REB: 6 vs. New Hampshire (3-5-04) 11 vs. Stony Brook (2-18-04) FGA: 22 vs. Hartford (1-25-04) FT: 5 vs. two opponents

FTA: 7 vs. Army (12-5-03) 3FG: 4 vs. three opponents

AST: 6 vs. Massachusetts (12-28-03) & Hartford (2-21-04)

3 vs. New Hampshire (3-5-04) 50 vs. Stony Brook (2-18-04)



Courtney Johnson

Guard, 6-1, 200, So. Bishop Loughlin H.S. Far Rockaway, N.Y.

Made UAlbany team as a walk-on in the fall of 2003 ... became a starter in late December ... Coach Brown Says: "A good defender who can guard the best perimeter player on the other team. He's a tough kid, a hard worker, and has spent a tremendous amount of time in the gym on his shooting." ... UAlbany: A starter in 19 of 28 games ... saw action in 40-plus minutes on seven occasions ... averaged 5.6 points, 3.8 rebounds and 2.4 assists in his first collegiate season ... scored in twin figures for the fifth time with 10 points, six rebounds and two assists vs. Northeastern on Feb. 29 ... had 13 points and seven rebounds in 43 minutes against Stony Brook on Feb. 18 ... collected a career-high nine rebounds at UMBC (Feb. 4) ... handed out a career-best eight assists vs. Vermont on Jan. 28 ... had three or more assists against 13 opponents ... scored 13 of his career-high 17 points in the second half against Stony Brook on Jan. 21, a 65-61 overtime loss ... added five rebounds, three assists and two steals while playing all 45 minutes ... his steal and three-point play with 2:20 left keyed his team's victory over New Hampshire on Jan. 8 ... scored in double digits for the first time as a collegian vs. Lehigh on Dec. 22 ... had 10 points and three steals in 43 minutes ... High **School:** Averaged 12.0 points per game as a senior, when he was named All-CHSAA honorable mention ... chosen team MVP as a junior and senior ... two varsity letters ... **Personal:** Major is business administration ... born 9-13-85 ... given name is Courtney Johnson ... parents are Larry and Michelle Beatty ... has three brothers, Jahmah, Allen and Michael, and two sisters, Lekisha Johnson and Ayesha Beatty.

CAREER HIGHS

PTS: 17 vs. Stony Brook (1-21-04) **REB:** 9 vs. UMBC (2-4-04) 6 vs. Stony Brook (1-21-04) FGA: 15 vs. Stony Brook (1-21-04) 6 vs. Northeastern (2-29-04) FTA: 7 vs. two opponents 3FG: 2 vs. Pittsburgh (11-28-03) **AST:** 8 vs. Vermont (1-28-04) STL: 4 vs. UMBC (1-2-04) BLK: 1 vs. two opponents

MIN: 45 vs. Stony Brook (1-21-04)



NACDA Officers for 2004-05 are UAlbany Director of Athletics Lee McElroy, 2nd Vice President, Kevin White (Notre Dame), 3rd Vice President; Gene DeFilippo (Boston College), President; and Tim Curley (Penn State), 1st Vice President.







4 Lucious Jordan Guard, 6-2, 207, Jr. Colonie Central H.S.

Tri-Captain ... earned leadership role despite sitting out competition last year as Loyola (Md.) College transfer ... expected to have an immediate impact on the UAlbany program ... Coach Brown Says: "He's an absolute warrior who wants to win desperately. His two years in the Metro Atlantic Athletic Conference give him instant credibility. Lucious brings a physical presence to the perimeter with his strength and agressiveness." ... At Loyola: Led the Greyhounds in scoring as a sophomore with a 13.2 average ... added 3.6 rebounds and 2.0 assists in 28 appearances ... led team in minutes played at 34.6 per game ... named to the Metro Atlantic Athletic Conference (MAAC) All-Rookie Team as a freshman ... Lovola's top scorer at 13.0 points per game, the only frosh in the conference to lead his team in that category ... High School: Earned second-team all-state and first-team all-area recognition as a senior ... averaged 21.2 points, 7.3 rebounds and 3.1 assists ... Suburban Council Player of the Year ... finished his career as the school's all-time scorer with nearly 2,000 points ... member of state championship team as a sophomore ... played for former UAlbany basketball captain Doug Kilmer ...

two-time team captain ... Personal: Major is communication

with a minor in sociology ... born 5-31-83 ... given name is Lucious Jordan ... parents are Lucious, Jr. and Benita Lindsay-Jordan ... has one sister, Tamiko Lindsay ... 2004 New York


Albanv. N.Y.



Giants training camp staff.

12 Kirsten ZoellnerCenter, 7-1, 275, Jr.
IGS-Hannover-Linden
Hannover, Germany

Ready to make a contribution after not playing last year due to NCAA transfer rules ... came to the UAlbany program from Boston College ... tallest basketball player in school history ... Coach Brown Says: "He brings a new dimension to our team as a true center. He's a match-up problem for our opponents with his size and strength as a low post player. We paid a lot of attention to him during practice last year. I think he will have some initial rust, but he also has worked against high-level competition in the Big East Conference." ... At Boston College: Appeared in nine games as a sophomore ... Eagles finished 19-12 and reached the NIT's second round ... also played in six games as a freshman ... Secondary School: Three-year member of TK Hannover club team in Germany ... averaged 14.0 points, 10.0 rebounds and four blocks in 2000-01 ... Personal: Major is geography with a minor in economics ... born 8-2-81 ... given name is Kirsten Zoellner ... parents are Lothar and Adelheid Zoellner ... his older brother, Klaas, played at the University of Akron from 1997-2001 ... spent one year in the state of lowa as an exchange student.




Jon lati (14)



Jerrad Knotts (23)







5 Kenny MacCallaGuard, 6-2, 190, Jr.

Middletown H.S. Middletown, N.Y.

Made the roster as a walk-on in mid-season during the 2003-04 campaign ... Coach Brown Says: "He helped last year with our numbers down. I appreciate his effort, passion and willingness to help. He improved during the preseason." ... UAlbany: Added to the roster on Jan. 27 ... appeared in four games during the month of February ... scored two points against both Vermont and Northeastern in the final two games of the season ... High School: Averaged 20 points, six rebounds and four assists as a senior in 2000-01 ... member of Section IX, Class A championship squad ... scored nearly 1,000 career points ... honorable mention selection for sectional player of the year ... first-team All-Orange County Interscholastic Athletic Association ... two-time captain ... earned all-conference recognition as a sweeper back in soccer on three occasions ... Personal: Major is communication with a minor in business administration ... born 2-20-83 ... given name is Kenny C. MacCalla ... parents are Kenneth and Penny MacCalla ... has one brother, Jordan, and one sister, Tisa ... originally attended Dominican College ... 2002 Empire State Games participant.



1 Brandon Perry

Guard, 6-2, 190, Jr. Newman-Smith H.S. Carrollton, Texas


His first year with UAlbany program after transferring from Jacksonville (Texas) Community College ... Coach Brown Says: "He is the best conditioned player in our program, and as good a shooter as we have. Brandon has the experience of playing on the junior college level. His shooting and experience will benefit us." ... Junior College: Averaged 15.5 points, 3.3 rebounds, 2.8 assists and 1.2 steals as a sophomore ... chosen All-Region XIV Conference ... shot 41.2 percent from three-point arc and 81.2 percent from free throw line ... the Jaguars finished 15-16 overall, including 11-11 in the conference play, as a member of one of the top JUCO leagues in the nation ... scored at a 13.9 clip as a freshman on a 17-14 squad, when he converted 78 three-point field goals ... made 14 threepointers against Panola Junior College, a single-game conference record ... High School: Named Class 5A All-District first team as a senior, when he averaged 22.8 points ... added five assists, four rebounds and four steals per game ... earned three varsity letters as a shooting guard ... team MVP as a senior ... also received all-district recognition as a junior ... two-time captain ... Personal: Major is sociology ... born 3-2-84 ... given name is Brandon Tyrell Perry ... mother is Barbara Perry ... has one sister, Bria.



3 David Bauman

Guard, 6-2, 165, Fr. Freeport H.S. Sarver, Pa.

Sharpshooter who can play both guard positions ... Coach Brown Says: "He has a good feel for the game and high basketball intelligence. David needs to improve his physical strength. He has a chance to be a good player in the America East Conference." ... High School: First-team All-Valley News Dispatch on two occasions ... two-time All-Butler County selection ... averaged 15.6 points, 5.6 assists, 6.1 rebounds and 2.6 steals as a senior captain ... 875 career points ... averaged 16.9 points and connected on 56 three-point field goals as a junior when he was the Class AA, Section I co-player of the year ... led his team to a 17-5 record and the WPIAL Class AA tournament's first round ... scored 46 points against Jeannette High, when he canned eight 3-pointers ... lettered on three teams that posted a combined 55-14 record and captured three conference championships ... Freeport reached WPIAL and PIAA quarterfinals in 2003-04 ... Personal: Major is business administration with an emphasis in accounting ... wants to specialize in taxes ... born 9-16-85 ... given name is David Earl Bauman ... mother is Jeanne Bauman ... has two brothers, Alan and Adam.



Aquawasi St. Hillaire (44)







54 Joe DysonCenter, 6-9, 260, Fr.
Sanford School
Wilmington, Del.

A frontcourt player with a bright future ... Coach Brown Says: "Joe has great size and a nice touch in the low post. He has to get acclimated to the speed of the game at the collegiate level. Going against (Kirsten) Zoellner in practice every day will help him." ... High School: Earned third-team all-state honors by the Wilmington News Journal ... named first-team All-Independent Conference twice ... averaged 17.0 points and 10.0 rebounds per game as a senior captain ... nominated for McDonald's All-American ... honorable mention all-state as a junior, as he averaged 14.0 points and 10.0 rebounds ... led squad to state tournament's quarterfinal round ... member of 2002 state championship squad ... won a varsity letter on teams that posted 20-plus wins in four consecutive seasons ... teammate Will Sheridan is a sophomore at Villanova ... Personal: Major is undeclared ... born 2-27-85 ... given name is Joseph Christopher Dyson ... parents are Reynold Dyson and Berneice Mayo ... has three brothers, Reynold, Malcolm, and Micheal and two sisters, Sarah and Monique.




20 Brian LillisGuard/Forward, 6-5, 210, Fr.
West Des Moines Dowling H.S.
Urbandale, Iowa

A player with solid perimeter skills ... can swing between the guard and forward positions ... great passer who sees the floor with great jumping ability ... Coach Brown Says: "He can have an impact without even taking a shot with his intelligence on the floor. A solid perimeter shooter who could play all three perimeter positions. He's always a play ahead with his passing ability and court vision." .. High School: Named to the Class 4A all-state second team by the Iowa Newspaper Association ... averaged 13.4 points, 5.5 assists, 5.5 rebounds and 2.4 steals as a senior ... WDM Dowling High was eighth among the state's top teams ... two-time All-Metro selection ... first-team All-CIML Central Conference twice ... totaled 16.5 points, 6.5 rebounds and 5.5 assists as a junior ... led Maroons to Class 4A Substate 8 final and a No. 4 state ranking ... third-team allconference choice as a sophomore ... two-time captain ... played on AAU under-19 national championship team, plus under-17 runner-up squad ... his AAU teammate was UAlbany freshman Brent Wilson ... Personal: Major is undeclared ... born 11-21-85 ... given name is Brian James Lillis ... parents are Terry and Joyce Lillis ... has two sisters, Renee and Jennie ... Jennie, a three-time All-Big Ten Conference basketball standout at the University of Iowa from 2000-04, is fourth in scoring with 1,742 points and fifth in rebounds (827) on the school's career charts ... avid fan of the Chicago Cubs.



34
Brent Wilson
Forward, 6-8, 230, Fr.
Prairie H.S.
Cedar Rapids, Iowa

Extremely skilled big man who can pass and shoot ... unselfish player who will fit into any style of play ... Coach Brown Says: "He's the most skilled big man in our program. He can shoot from the perimeter and is solid in the low post. Brent can have a positive impact right away because he defends and rebounds." ... High School: Chosen Class 4A first-team all-state by the Iowa Newspaper Association ... second-team all-state by the Des Moines Register ... averaged 19.1 points and 10.2 rebounds per game ... first-team All-Mississippi Valley Conference on two occasions ... two-time first-team All-Metro forward ... honorable mention all-state player as a junior, when he averaged 16.0 points and 10.3 rebounds and 2.5 blocks for a 14-10 team ... earned a pair of team MVP awards ... served as a captain twice ... played on AAU under-19 national championship squad, plus under-17 runner-up team ... his AAU teammate was UAlbany freshman Brian Lillis ... Personal: Major is undeclared ... born 9-29-85 ... given name is Brent Michael Wilson ... parents are Steve Wilson and Nadine Garrett ... follows the Chicago Cubs ... favorite all-time player is Hall of Famer Larry Bird.



Courtney Johnson (2)





CAREER STATISTICS OF RETURNING GREAT DANE PLAYERS

#2 COURTNEY Year 2003-04	JOHNSO GP-GS 28-19	FGM-FGA 49-145	FG% .338	3FG-FGA 6-36	FG% .167	FTM-FTA 53-75	FT% .707	REB/AVG. 107/ 3.8	AS 68	TO 76	BS 2	ST 37	PTS/AVG. 157/ 5.6
#11 LEVI LEVII Year 2003-04 2002-03 Totals	RE GP-GS 28-28 28-28 56-56	FGM-FGA 143-378 131-305 274-683	FG% .378 .430 .401	3FG-FGA 41-128 31-79 72-207	FG% .320 .392 .348	FTM-FTA 110-135 76-98 186-233	FT% .815 .776 .798	REB/AVG. 171/ 6.1 167/ 6.0 338/ 6.0	70 49	TO 99 53 152	9 19	ST 46 44 90	PTS/AVG. 400/ 14.3 369/ 13.2 769/ 13.7
#14 JON IATI Year 2003-04	GP-GS 28-28	FGM-FGA 145-409	FG% .355	3FG-FGA 68-217	FG% .313	FTM-FTA 34-45	FT% .756	REB/AVG. 55/ 2.0	AS 84	_	BS 0	ST 21	PTS/AVG. 392/ 14.0
#21 CHRIS WY Year 2003-04 2002-03 2001-02 Totals	ATT GP-GS 28-23 24-5 25-19 77-47	FGM-FGA 71-125 17-58 47-93 135-276	FG% .568 .293 .505 .489	3FG-FGA 0-0 0-0 0-0 0-0	FG% .000 .000 .000 .000	FTM-FTA 34-50 7-20 23-38 64-108	FT% .680 .350 .605 .593	REB/AVG. 139/ 5.0 79/ 3.3 75/ 3.0 293/ 3.8	18 9 16	TO 61 28 39 128	BS 15 9 16 40	ST 27 11 19 57	PTS/AVG. 176/ 6.3 41/ 1.7 117/ 4.7 334/ 4.3
#23 JERRAD F Year 2003-04 2002-03 Totals	KNOTTS GP-GS 28-5 25-1 53-6	FGM-FGA 37-111 16-51 53-162	FG% .333 .314 .327	3FG-FGA 9-33 4-25 13-58	FG% .273 .160 .224	FTM-FTA 22-34 6-10 28-44	FT% .647 .600 .636	REB/AVG. 63/ 2.2 26/ 1.0 89/ 1.7	AS 17 4 21		BS 5 1 6	ST 12 6 18	PTS/AVG. 105/ 3.8 42/ 1.7 147/ 2.8
#31 JAMAR W Year 2003-04 2002-03 Totals	ILSON GP-GS 1-1 27-26 28-27	FGM-FGA 4-14 183-375 187-389	FG% .286 .488 .481	3FG-FGA 0-4 33-92 33-96	FG% .000 .359 .344	FTM-FTA 5-6 110-135 115-141	FT% .833 .815 .816	REB/AVG. 1/ 1.0 102/ 3.8 103/ 3.8	2 90	TO 5 98 103	BS 0 2 2	ST 0 21 21	PTS/AVG. 13/ 13.0 509/ 18.9 522/ 18.6
#44 AQUAWAS Year 2003-04	SI ST. HIL GP-GS 28-27	LAIRE FGM-FGA 110-217	FG% .507	3FG-FGA 1-6	FG% .167	FTM-FTA 53-65	FT% .815	REB/AVG. 190/ 6.8	AS 36	TO 45	BS 29	ST 39	PTS/AVG. 274/ 9.8

UAlbany Player	2003-04 Season-Highs
#2 Courtney Johnson	#21 Chris Wyatt
PTS: 17 vs. Stony Brook (1-21-04)	PTS: 13 vs. Northeastern (2-29-04)
REB: 9 vs. UMBC (2-4-04)	REB: 12 vs. New Hampshire (2-7-04)
FG: 6 vs. Stony Brook (1-21-04)	FG: 5 vs. Stony Brook (2-18-04)
FGA: 15 vs. Stony Brook (2-18-04)	FGA: 7 vs. four opponents
FT: 6 vs. Northeastern (2-29-04)	FT: 6 vs. New Hampshire (3-5-04)
FTA: 7 vs. two opponents	FTA: 6 vs. two opponents
3FG: 2 vs. Pittsburgh (11-28-03)	AST: 3 vs. Binghamton (2-11-04)
AST: 8 vs. Vermont (1-28-04)	STL: 4 vs. Vermont (1-28-04)
STL : 4 vs. UMBC (1-2-04)	#23 Jerrad Knotts
#11 Levi Levine	PTS: 15 vs. Boston U. (1-4-04)
PTS: 30 vs. Long Island (12-10-03)	REB: 6 vs. Stony Brook (2-18-04)
REB: 10 vs. two opponents	FG: 5 vs. Boston U. (1-4-04)
FG: 10 vs. Long Island (12-10-03)	FGA: 11 vs. Pittsburgh (11-28-03)
FGA: 21 vs. two opponents	FT: 6 vs. UMBC (1-2-04)
FT: 9 vs. Long Island (12-10-03)	FTA: 8 vs. UMBC (1-2-04)
FTA: 11 vs. Long Island (12-10-03)	3FG: 3 vs. Pittsburgh (11-28-03)
3FG: 4 vs. Boston U. (1-4-04)	AST: 3 vs. Vermont (2-26-04)
AST: 7 vs. Sacred Heart (12-20-03)	STL: 3 vs. New Hampshire (1-8-04)
STL: 5 vs. New Hampshire (2-7-04)	(· · · · · · · · · · · · · · ·
(=	#44 Aquawasi St. Hillaire
#14 Jon lati	PTS: 19 vs. Northeastern (1-11-04)
PTS: 26 vs. Stony Brook (2-18-04)	REB : 14 vs. Colgate (12-2-03)
REB: 6 vs. New Hampshire (3-5-04)	FG: 9 vs. Northeastern (1-11-04)
FG: 11 vs. Stony Brook (2-18-04)	FGA: 13 vs. Maine (2-14-04)
FGA: 22 vs. Hartford (1-25-04)	FT: 7 vs. Massachusetts (12-28-03
FT: 5 vs. two opponents	FTA: 8 vs. Massachusetts (12-28-03
FTA: 7 vs. Army (12-5-03)	3FG: 1 vs. Long Island (12-10-03)
3FG: 4 vs. three opponents	AST: 6 vs. Northeastern (2-29-04)
AST: 6 vs. two opponents	STL: 3 vs. three opponents





AMERICA EAST: UAlbany is in its fourth year as a full member of America East Conference. Eighteen of the school's 19 intercollegiate teams compete for conference championships and NCAA post-season play. The America East basketball membership includes UAlbany, Binghamton, Boston University, Hartford, Maine, UMBC, New Hampshire, Northeastern, Stony Brook and Vermont. UAlbany elevated its men's and women's athletics program to the NCAA Division I level in 1999.

SCHEDULE HIGHLIGHTS: UAlbany begins its America East schedule on Jan. 2 against Boston University, and concludes the season with the America East Conference Tournament on March 4-12. The Great Danes' non-conference slate is highlighted by a pair of Big East Conference teams in Syracuse and Villanova. The Orangemen finished 23-8 last year, and reached the NCAA Phoenix Regional. UAlbany faces Villanova, a 2004 NIT participant, on Dec. 22 and meets Siena on Nov. 23 at Pepsi Arena.

CROSSTOWN RIVALRY: UAlbany and Siena renewed their crosstown rivalry in 2001 at Pepsi Arena, a 15,500-seat downtown facility. The two schools had not met since 1976-77. The Saints, who compete in the Metro Atlantic Athletic Conference, hold a 26-17 lead in a series that dates back to January 1940.

CONSISTENT LEVINE: Junior forward **Levi Levine** scored in double figures in 23 of 28 games last season. He tallied 20-plus points for the eighth time in his career with 20 markers against Northeastern on Feb. 29. Levine, a member of the 2003 America East All-Rookie Team, has made 56 consecutive starts.

MOVING FORWARD: UAlbany's **Aquawasi St. Hillaire** became a consistent force on the baseline last year. St. Hillaire recorded his fifth double-double with an 18-point, 12-rebound effort against New Hampshire in the America East Conference Tournament. He averaged 9.8 points and 6.8 rebounds en route to earning the program's 2004 most valuable player award.

JAMAR'S RETURN: Sophomore Jamar Wilson, the 2002-03 America East Rookie of the Year, returns after have season-ending knee surgery last December. Wilson finished second in the league in scoring with an 18.9 average as a freshman. He set the school's single-season scoring record by a freshman. Wilson's 509 points eclipsed a standard established in 1955-56.

TOP ROOKIE: Sophomore guard **Jon lati** followed in Jamar Wilson's footsteps as the America East Conference's Rookie of the Year in 2003-04. lati, who received the league's rookie of the week award seven times last year, ranked ninth among the A-East leaders in scoring at 14.0 points per game. He was also fifth in assists (3.0 pg) and sixth in 3-point field goals made (2.4 pg).

AT THE LINE: The Great Danes ranked among the NCAA Division I leaders in free throw percentage for the second consecutive year. Coach Brown's squad was 22nd nationally at 73.8 percent. UAlbany was 46th the previous season (.734).

IRON MEN: UAlbany's **Jon lati** and **Levi Levine** each played more than 1,000 minutes last season. lati, who registered 40-plus on 21 occasions, led the nation with 1,121 minutes for a 40.0 average. Levine, who averaged nearly 38 minutes per outing, played 40 or more minutes in 13 contests.

TRANSFERS: Capital Region native Lucious Jordan is one of three UAlbany captains after transferring from Loyola (Md.)



UAlbany Captains Christopher Wyatt (21), Lucious Jordan (4) and Aquawasi St. Hillaire (44) with Head Coach Will Brown.

College. Jordan scored at a 13.2 clip in his final year with the Greyhounds. **Kirsten Zoellner**, a 7-foot-1 center, comes to the Great Danes from Boston College. Zoellner's brother, Klaas, played at Akron from 1997-2001. **Brandon Perry** performed at the community college level, when he once made 14 three-point field goals to set a conference single-game record.

BEING A LEADER: Senior **Christopher Wyatt** will serve as a tri-captain this season. Wyatt was one of 321 NCAA student-athletes to attend the 2004 NCAA Leadership Conference. Wyatt, who averaged 6.3 points and 5.0 rebounds last year, is a member of UAlbany's Student-Athlete Advisory Committee.

WALK-ON: UAlbany's **Courtney Johnson** made the team as a walk-on in the fall of 2003 and became a starter in late December. Johnson, a solid defender, totaled 5.6 points, 3.8 rebounds and 2.4 assists in his first collegiate season.

COACH BROWN: UAlbany's **Will Brown** was named head coach on March 13, 2002, after serving on an interim basis the previous season. Brown, 33, is one of the youngest Division I head coaches in the nation. He was the head coach at Sullivan County Community College in Upstate New York for three years and an assistant coach at Division II St. Rose from 1995-98.

RACC ARENA: UAlbany's Recreation and Convocation Center opened in December 1992. The on-campus facility seats capacity crowds of 5,000. The RACC's three playing surfaces, located on the arena level, have been completely changed over to Robbins biochannel flooring, plus a new synthetic surface covers the 170-meter indoor track. The facility's sound system, wiring, and telecommunication and data line have been upgraded. UAlbany has a combined 88-57 record in the arena.

WINNING RECORD: UAlbany began varsity play in 1909-10, and has competed at the NAIA, NCAA College Division, NCAA Division III and NCAA Division II levels prior to 1999-2000. The Great Danes have a 984-722 record in 90 seasons.

BIG PURPLE GROWL: The eighth annual Big Purple Growl and Ferocious Feast is scheduled for Saturday, Feb. 5. UAlbany's Winter Homecoming will feature a men's and women's doubleheader against New Hampshire. Last year's crowd of 3,721 marked the fourth time the event has drawn 3,000-plus fans.





2003-04 Season Statistics

ALL GAMES

Player	GP-GS	MIN.	FGM-FGA	FG%	3FG-FGA	FG%	FTM-FTA	FT%	REB/AVG.	AS	то	BS	ST	PF-DQ	PTS/AVG.
Levi Levine	28-28	1059	143-378	.378	41-128	.320	110-135	.815	171/ 6.1	70	99	9	46	85-4	400/ 14.3
Jon lati	28-28	1121	145-409	.355	68-217	.313	34-45	.756	55/ 2.0	84	90	0	21	42-0	392/ 14.0
Aquawasi St. Hillaire	28-27	909	110-217	.507	1-6	.167	53-65	.815	190/ 6.8	36	45	29	39	73-3	274/ 9.8
Chris Wyatt	28-23	743	71-125	.568	0-0	.000	34-50	.680	139/ 5.0	18	61	15	27	96-5	176/ 6.3
Courtney Johnson	28-19	867	49-145	.338	6-36	.167	53-75	.707	107/ 3.8	68	76	2	37	78-3	157/ 5.6
Jerrad Knotts	28-5	487	37-111	.333	9-33	.273	22-34	.647	63/ 2.2	17	27	5	12	44-0	105/ 3.8
Todd Martin	27-7	337	23-66	.348	10-29	.345	5-8	.625	69/ 2.6	13	25	1	3	37-0	61/ 2.3
Kenny MacCalla	5-0	7	1-1	1.000	0-0	.000	2-2	1.000	0/ 0.0	0	0	0	0	1-0	4/ 0.8
Marvin Cheese	7-0	11	0-2	.000	0-2	.000	0-0	.000	1/ 0.1	1	1	0	0	5-0	0/ 0.0
Jamar Wilson	1-1	33	4-14	.286	0-4	.000	5-6	.833	1/ 1.0	2	5	0	0	2-0	13/ 13.0
Team									98/ 3.5		7				
ALBANY	28	5700	598-1493	.401	135-455	.297	290-393	.738	916/32.7	314	441	63	188	474-15	1621/57.9
Opponent	28	5700	660-1570	.420	179-539	.332	342-488	.701	1024/36.6	388	398	112	231	460- 4	1841/65.8

Record: 5-23 (Home: 3-10, Away: 2-12, Neutral: 0-1, Overtime: 1-2)

Returning Players in Bold



SEASON HIGHS

INDIVIDUAL

ALBANT				OPPONENTS
Levi Levine at Long Island, 12-10-03	30	Points	31	D.J. Munir, Stony Brook, 2-18-04
Aquawasi St. Hillaire at Colgate, 12-2-03	14	Rebounds	12	By Six Players
Jon lati vs. Stony Brook, 2-18-04	11	Field Goals	10	Rashaun Freeman, UMass, 12-28-03
Jon lati vs. Hartford, 1-25-04	22	FG Attempts	19	D.J. Munir, Stony Brook, 2-18-04
Levi Levine at Long Island, 12-10-03	9	Free Throws	9	James Williams, Long Island, 12-10-03
Levi Levine at Long Island, 12-10-03	11	FT Attempts	11	Howard Blue, Colgate, 12-2-03
By Four Players	4	3-Pt. Field Goals	6	Carl Krauser, Pittsburgh, 11-28-03
Jon lati vs. two opponents	12	3FG Attempts	11	Julius Page, Pittsburgh, 11-28-03
Courtney Johnson vs. Vermont, 1-28-04	8	Assists	9	By Two Players
Levi Levine vs. New Hampshire, 2-7-04	5	Steals	8	Shaun Wynn, Boston U., 1-4-04
Aquawasi St. Hillaire vs. Stony Brook, 2-18-04	4	Blocks	5	Seth Davis, UMBC, 1-2-04
Chris Wyatt vs. Hartford, 2-21-04	4			

TEAM

		IEAW		
ALBANY				OPPONENTS
vs. Hartford, 2-21-04	77	Points	83	by Pittsburgh, 11-28-03
vs. Maine, 2-14-04	36	Fewest Points	43	by New Hampshire, 3-5-04
vs. Stony Brook, 2-18-04	49	Rebounds	54	by Siena, 11-21-03
vs. Stony Brook, 2-18-04	29	Field Goals	31	by three opponents
vs. Stony Brook, 2-18-04	72	FG Attempts	73	by Siena, 11-21-03
vs. Hartford, 2-21-04	21	Free Throws	22	by two opponents
vs. Hartford, 2-21-04	28	FT Attempts	30	by Northeastern, 2-29-04
vs. Pittsburgh, 11-28-03	9	3-Pt. Field Goals	14	by Pittsburgh, 11-28-03
vs. Wagner, 12-30-03	28	3FG Attempts	29	by Maine, 1-18-04
vs. Northeastern, 1-11-04	18	Assists	25	by Vermont, 2-26-04
vs. New Hampshire, 2-7-04	12	Steals	15	by Boston U., 1-4-04
vs. Northeastern, 1-11-04	6	Blocks	9	by Stony Brook, 2-18-04
vs. Northeastern, 1-11-04	25	Turnovers	20	by Long Island, 12-10-03
vs. Pittsburgh, 11-28-03	7	Fewest Turn.	8	by two opponents





Game #1: SIENA 71, UALBANY 50

November 21, 2003, Pepsi Arena, Albany, N.Y.

UALBANY (50) Levine 6-16, 2-2, 15; St. Hillaire 2-7, 0-0, 4; Wyatt 3-6, 1-2, 7; lati 6-17, 0-0, 15; Martin 2-6, 1-3, 5; Knotts 1-4 2-2, 4; Johnson 0-1, 0-0, 0; Pipikis 0-0, 0-0, 0; Cheese 0-0, 0-0,0. TEAM 20-57 (.351), 6-9 (.667), 50.

SIENA (71) Miller 3-11, 3-4, 9; Jordan 2-6, 0-0, 5; Haddix 7-9, 4-8, 18; Jackson 4-13, 0-0, 9; Mitchell 6-15, 0-0, 15; Ryan 0-1, 2-2, 2; Andrews 0-3, 0-0, 0; Williams 1-4, 0-0, 2; Beers 2-6, 0-0, 5; Holle 0-1, 0-0, 0; Sniezyk 3-4, 0-3, 6. TEAM 28-73 (.384), 9-17 (.529), 71.

Total Rebounds: Siena 54, Albany 35.

Three Pointers: Albany 4-19 (lati 3-7, Levine 1-6, Knotts 0-3, St. Hillaire 0-1, Martin 0-1, Johnson 0-1), Siena 6-23 (Mitchell 3-9, Jackson 1-4, Beers 1-4, Jordan 1-2, Andrews 0-3, Ryan 0-1). Rebound Leaders: Albany (Levine 10), Siena (Haddix 11). Assist Leaders: Albany (Levine 5), Siena (Jackson, Jordan 5). Halftime Score: Siena 35, Albany 28.

Game #2: PITTSBURGH 83, UALBANY 54

November 28, 2003, Petersen Events Center, Pittsburgh, Pa.

UALBANY (54) Levine 7-21, 1-1, 16; Knotts 3-11, 0-0, 9, St. Hillaire 3-7, 0-0, 6; lati 3-10, 0-0, 8; Martin 3-5, 0-0, 7; Wyatt 1-2, 0-0, 2; Johnson 2-5, 0-0, 6; Pipikis 0-0, 0-0, 0. TEAM 22-61 (.361), 1-1 (1.000), 54.

PITTSBURGH (83) Troutman 3-5, 3-6, 9; Brown 4-8, 0-0, 8; Morris 0-2, 0-0, 0; Page 5-14, 2-3, 16; Krauser 8-12, 0-0, 22; Turner 1-2, 0-0, 3; Kendall 0-0, 0-0, 0; McCarroll 1-2, 0-0, 2; Graves 4-7, 0-0, 11; Taft 3-5, 4-5, 10; Gray 1-1, 0-0, 2. TEAM 30-58 (.517), 9-14 (.643), 83

Total Rebounds: Pittsburgh 41, Albany 29.

Three Pointers: Albany 9-27 (Knotts 3-8, lati 2-8, Johnson 2-4, Levine 1-5, Martin 1-2), Pittsburgh 14-29 (Krauser 6-9, Page 4-11, Graves 3-5, Turner 1-2, Brown 0-2).

Rebound Leaders: Albany (Levine 8), Pittsburgh (Taft 10). Assist Leaders: Albany (Johnson 5), Pittsburgh (Brown 6). Halftime Score: Pittsburgh 32, Albany 27.

Game #3: COLGATE 68, UALBANY 65

December 2, 2003, Cotterell Court, Hamilton, N.Y.

UALBANY (65) Levine 4-11, 6-6, 15; Knotts 2-5, 0-0, 6; St. Hillaire 6-10, 1-2, 13; lati 6-12, 0-0, 16; Wilson 4-14, 5-6, 13; Martin 0-1, 0-0, 0; Johnson 0-2, 0-0, 0; Pipikis 0-1, 0-0, 0; Wyatt 1-1, 0-0, 2. TEAM 23-57 (.404), 12-14 (.857), 65.

COLGATE (68) Blue 4-8, 8-11, 16; Humphrey 1-2, 0-0, 2; Zidar 4-6, 1-2, 9; Reed 8-12, 5-5, 26; Linebaugh 3-13, 4-4, 11; Chones 2-3, 0-0, 4; Williams 0-0, 0-0, 0; Gentile 0-3, 0-0, 0; Foss 0-0, 0-0, 0; Simon 0-3, 0-0, 0. TEAM 22-50 (.440), 18-22 (.818), 68.

Total Rebounds: Colgate 35, Albany 30.

Three Pointers: Albany 7-22 (lati 4-6, Knotts 2-5, Levine 1-4, Wilson 0-4, Johnson 0-2, St. Hillaire 0-1), Colgate 6-22 (Reed 5-9, Linebaugh 1-7, Gentile 0-2, Simon 0-2, Blue 0-1, Humphrey 0-1).

Rebound Leaders: Albany (St. Hillaire 14), Colgate (Zidar 9). Assist Leaders: Albany (Iati, Wilson 2), Colgate (Blue, Linebaugh, Reed 2).

Halftime Score: Albany 34, Colgate 32.

Game #4: UALBANY 68, ARMY 62

December 5, 2003, Recreation & Convocation Center, Albany, N.Y.

ARMY (62) Wilson 3-6, 2-2, 8; Engstrom 0-1, 0-0, 0; Owsley 1-2, 0-0, 3; Bell 2-7, 0-0, 6; O'Keefe 3-7, 4-4, 12; Fredrick 0-0, 0-0, 0; Harris 0-1, 0-0, 0; Jackson 3-5, 0-0, 6; Sinning 1-3, 4-4, 7; Mohr 3-6, 3-5, 9; Doleac 2-7, 2-2, 7; Pawling 0-1, 0-0, 0; Amadou 1-3, 2-2, 4. TEAM 19-50 (.380), 17-19 (.895), 62.

UALBANY (68) Levine 5-12, 4-4, 16; Knotts 0-0, 0-0, 0; St. Hillaire 3-7, 1-1, 7; lati 4-12, 5-7, 16; Martin 3-6, 2-2, 10; Johnson 1-2, 1-2, 4; Pipikis 5-6, 1-2, 11; Wyatt 2-5, 0-0, 4; Cheese 0-0, 0-0, 0. TEAM 23-50 (.460), 14-18 (.778), 68.

2003-04 BOXSCORES

Total Rebounds: Albany 34, Army 26

Three Pointers: Army 7-21 (O'Keefe 2-5, Bell 2-4, Doleac 1-4, Sinning 1-2, Owsley 1-2, Harris 0-1, Jackson 0-1, Mohr 0-1, Pawling 0-1), Albany 8-15 (lati 3-8, Levine 2-3, Martin 2-3, Johnson 1-1).

Rebound Leaders: Army (Mohr 7), Albany (Wyatt 8).

Rebound Leaders: Army (Mohr 7), Albany (Wyatt 8).

Assist Leaders: Army (Jackson 3), Albany (lati, Levine 3).

Halftime Score: Albany 25, Army 22.

Game #5: LONG ISLAND 78, UALBANY 65

December 10, 2003, Schwartz Athletic Center, Brooklyn, N.Y.

UALBANY (65) Levine 10-20, 9-11, 30; St. Hillaire 4-7, 1-1, 10; Wyatt 0-2, 0-0, 0; Martin 1-4, 0-0, 2; lati 5-16, 3-4, 17; Johnson 0-4, 1-2, 1; Pipikis 1-2, 1-2, 3; Cheese 0-1, 0-0, 0; Knotts 1-2, 0-0, 2. TEAM 22-58 (.379), 15-20 (.750), 65.

LONG ISLAND (78) Kotorobai 6-9, 3-4, 20; Maki-Tulokas 2-9, 0-0, 5; Edwards 4-5, 1-2, 9; Scott 2-5, 5-6, 9; J. Williams 2-11, 9-10, 13; Bell 1-1, 0-0, 2; M. Williams 1-3, 0-0, 3; Meekins 1-4, 0-0, 2; Thomas 6-11, 1-2, 15; Chambers 0-0, 0-0, 0. TEAM 25-58 (.431), 19-24 (.792), 78.

Total Rebounds: Long Island 41, Albany 32.

Three Pointers: Albany 6-19 (lati 4-9, Levine 1-3, St. Hillaire 1-1, Martin 0-2, Johnson 0-2, Cheese 0-1, Knotts 0-1), Long Island 9-27 (Kotorobai 5-8, Thomas 2-4, Maki-Tulokas 1-4, M. Williams 1-2, J. Williams 0-4, Scott 0-3, Meekins 0-2).

Rebound Leaders: Albany (Levine 9), Long Island (Edwards 9). Assist Leaders: Albany (lati 3), Long Island (J. Williams 7). Halftime Score: Albany 28, Long Island 28.

Game #6: SACRED HEART 75, UALBANY 69

December 20, 2003, Recreation & Convocation Center, Albany, N.Y.

SACRED HEART (75) Samuels 8-16, 2-2, 19; James 5-8, 0-0, 11; Mading 1-2, 1-1, 3; Wellington 2-3, 0-0, 5; Bailey 5-14, 3-4, 15; Queenan 0-2, 0-0, 0; Frye 3-5, 0-0, 7; Henley 0-1, 0-0, 0; Spivey 0-1, 0-0, 0; Trim 7-9, 1-2, 15. TEAM 31-61 (.508), 7-9 (.778), 75. **UALBANY (69)** Levine 9-21, 1-4, 22; St. Hillaire 0-1, 0-0, 0; Pipikis 7-10, 4-4, 18; lati 6-16, 2-2, 16; Martin 0-3, 0-0, 0; Johnson 2-6, 0-0, 4; Wyatt 1-1, 0-0, 2; Knotts 3-5, 0-0, 7. TEAM 28-63 (.444), 7-10 (.700)

Total Rebounds: Sacred Heart 35, Albany 33.

Three Pointers: Sacred Heart 6-13 (Bailey 2-5, Samuels 1-2, James 1-2, Wellington 1-2, Frye 1-1, Spivey 0-1), Albany 6-20 (Levine 3-5, lati 2-11, Knotts 1-1, Johnson 0-2, Martin 0-1). Rebound Leaders: Sacred Heart (Trim 11), Albany (Levine 8). Assist Leaders: Sacred Heart (Wellington 6), Albany (Levine 7). Halftime Score: Sacred Heart 35, Albany 34.

Game #7: UALBANY 63, LEHIGH 55 (OT)

December 22, 2003, Recreation & Convocation Center, Albany, N.Y.

LEHIGH (55) Monserez 0-4, 0-0, 0; Nurse 1-7, 1-2, 3; Mickelson 2-9, 3-4, 7; Rowland 7-12, 0-0, 17; Tiah 4-11, 1-3, 9; Mgebroff 1-4, 0-0, 2; Neptune 2-3, 2-4, 6; Olivero 3-11, 1-1, 8; Gilfillan 1-4, 1-1, 3; Tempest 0-1, 0-0, 0; Fischman 0-3, 0-0, 0. TEAM 21-69 (.304), 9-15 (.600), 55.

UALBANY (63) Levine 2-8, 4-5, 8; Knotts 2-9, 0-0, 4; Pipikis 2-6, 3-4, 7; Martin 1-1, 0-0, 2; lati 5-15, 2-2, 15; Johnson 3-9, 3-4, 10; Wyatt 1-3, 2-4, 4; St. Hillaire 4-6, 5-5, 13. TEAM 20-57 (.351), 19-24 (.792), 63.

Total Rebounds: Albany 44, Lehigh 44.

Three Pointers: Lehigh 4-20 (Rowland 3-7, Olivero 1-5, Monserez 0-2, Tiah 0-2, Gilfillan 0-2, Nurse 0-1, Neptune 0-1), Albany 4-14 (lati 3-9, Johnson 1-2, Knotts 0-2, Levine 0-1).

Rebound Leaders: Lehigh (Nurse 12), Albany (Levine, Wyatt 9).

Assist Leaders: Lehigh (Tiah 4), Albany (lati 5).

Halftime Score: Albany 26, Lehigh 20. End of Regulation: Albany 48, Lehigh 48.





2003-04 BOXSCORES

MEN'S BASKETBALL

Game #8: MASSACHUSETTS 82, UALBANY 66

December 28, 2003, Mullins Center, Amherst, Mass.

UALBANY (66) Levine 7-20, 4-6, 21; St. Hillaire 5-10, 7-8, 17; Wyatt 3-6, 0-0, 6; lati 6-13, 0-0, 15; Martin 0-0, 0-0, 0; Johnson 1-4, 0-0, 3; Knotts 2-3, 0-0, 4; Cheese 0-0, 0-0, 0. TEAM 24-56 (.429), 11-14 (.786), 66.

MASSACHUSETTS (82) Freeman 10-13, 2-4, 22; Viggiano 3-5, 2-2, 9; Lee 4-5, 1-2, 9; Anderson 2-9, 0-0, 6; Chadwick 2-4, 0-1, 6; Lasme 3-5, 1-2, 7; Maxwell 4-9, 1-2, 10; Bowers 3-9, 5-8, 13. TEAM 31-59 (.525), 12-21 (.571), 82.

Total Rebounds: Albany 34, Massachusetts 33.

Three Pointers: Albany 7-20 (lati 3-9, Levine 3-8, Johnson 1-3), Massachusetts 8-17 (Anderson 2-7, Bowers 2-5, Chadwick 2-3, Viggiano 1-1, Maxwell 1-1).

Rebound Leaders: Albany (St. Hillaire 12), Massachusetts (Freeman 10).

Assist Leaders: Albany (lati 6), Massachusetts (Anderson 9).

Halftime Score: Massachusetts 41, Albany 25.

Game #9: WAGNER 69, UALBANY 59

December 30, 2003, Recreation & Convocation Center, Albany, N.Y.

WAGNER (69) Day 1-5, 0-0, 2; Munson 5-9, 0-0, 10; Wyatte 4-11, 3-4, 11; Pritchard 6-10, 3-4, 18; Carroll 1-8, 1-2, 3; McLemore 3-6, 2-4, 9; McCrae 0-1, 0-0, 0; Boehret 0-0, 0-0, 0; Vinson 3-4, 2-4, 8; Mansour 0-0, 0-0, 0; Martin 1-2, 0-0, 2; Webb 2-6, 1-2, 6. TEAM 26-62 (.419), 12-20 (.600), 69.

UALBANY (59) Levine 6-13, 1-2, 15; St. Hillaire 5-7, 3-3, 13; Wyatt 3-6, 0-1, 6; Johnson 1-11, 0-0, 2; lati 5-15, 0-0, 12; Martin 2-5, 0-0, 5; Cheese 0-1, 0-0, 0; Knotts 2-8, 0-0, 6. TEAM 24-66 (.364), 4-6 (.667), 59.

Total Rebounds: Wagner 50, Albany 33.

Three Pointers: Wagner 5-16 (Pritchard 3-4, McLemore 1-3, Webb 1-1, Carroll 0-4, Day 0-1, Munson 0-1, Wyatte 0-1, McCrae 0-1), Albany 7-28 (lati 2-9, Levine 2-5, Knotts 2-5, Martin 1-2, Johnson 0-6, Cheese 0-1).

Rebound Leaders: Wagner (Munson, Pritchard 8), Albany (Levine 8).

Assist Leaders: Wagner (Pritchard 5), Albany (lati 5).

Halftime Score: Albany 36, Wagner 24.

Game #10: UMBC 67, UALBANY 62

January 2, 2004, Recreation & Convocation Center, Albany, N.Y.

UMBC (67) Davis 1-3, 0-0, 2; Zito 4-11, 0-4, 9; Feeley 3-6, 0-0, 6; Gogerty 6-10, 4-4, 18; Pugh 0-3, 0-0, 0; Washington 5-9, 7-8, 18; Dinkins 0-1, 2-3, 2; McJimson 3-5, 4-6, 10; Feckoua 0-0, 0-0, 0; Housman 1-1, 0-0, 2; Young 0-1, 0-0, 0. TEAM 23-50 (.460), 17-25 (.680), 67.

UALBANY (62) Levine 8-18, 6-8, 22; St. Hillaire 4-7, 2-2, 10; Wyatt 3-3, 0-2, 6; Johnson 2-7, 1-3, 5; lati 3-8, 0-3, 7; Martin 0-1, 0-0, 0; Knotts 3-9, 6-8, 12. TEAM 23-53 (.434), 15-26 (.577), 62.

Total Rebounds: UMBC 38, Albany 32.

Three Pointers: UMBC 4-13 (Gogerty 2-4, Washington 1-5, Zito 1-3, Pugh 0-1), Albany 1-9 (lati 1-3, Levine 0-3, Johnson 0-1, Martin 0-1, Knotts 0-1).

Rebound Leaders: UMBC (McJimson 12), Albany (St. Hillaire 7). Assist Leaders: UMBC (McJimson 4), Albany (Iati 3).

Halftime Score: UMBC 29, Albany 26.

Game #11: BOSTON U. 79, UALBANY 62

January 4, 2004, Recreation & Convocation Center, Albany, N.Y.

BOSTON U. (79) Fitzgerald 0-1, 0-0, 0; Gardner 4-6, 2-2, 10; Butt 4-9, 0-0, 8; Wynn 3-7, 2-2, 10; Carr 1-4, 1-2, 4; Martin 3-5, 0-0, 8; Bell 4-8, 6-8, 14; Brower 1-4, 0-0, 2; Grochowalski 3-5, 2-2, 9; Burton 0-0, 0-0, 0; Turner 5-10, 0-0, 14; Daccarett 0-0, 0-2, 0. TEAM 28-59 (.475), 13-18 (.722), 79.

UALBANY (62) Knotts 5-10, 5-7, 15; St. Hillaire 2-7, 4-4, 8; Wyatt 1-3, 2-2, 4; Levine 4-9, 0-1, 12; lati 4-10, 0-0, 10; Martin 3-6, 0-0, 7; Johnson 1-1, 4-4, 6; Cheese 0-0, 0-0, 0. TEAM 20-46 (.435), 15-18 (.833), 62.

Total Rebounds: Boston U. 31, Albany 29.

Three Pointers: Boston U. 10-23 (Turner 4-7, Wynn 2-4, Martin 2-4, Carr 1-3, Grochowalski 1-2, Butt 0-2, Fitzgerald 0-1), Albany 7-15

(Levine 4-6, lati 2-6, Martin 1-2, Knotts 0-1).

Rebound Leaders: Boston U. (Gardner 9), Albany (Martin 8). **Assist Leaders:** Boston U. (Wynn 6), Albany (Martin 4).

Halftime Score: Boston U. 45, Albany 28.

Game #12: UALBANY 57, NEW HAMPSHIRE 52

January 8, 2004, Lundholm Gymnasium, Durham, N.H.

UALBANY (57) Levine 4-13, 5-5, 14; St. Hillaire 0-5, 2-3, 2; Wyatt 1-3, 2-2, 4; Johnson 3-3, 1-1, 7; lati 8-19, 4-4, 23; Martin 0-1, 0-0, 0; Knotts 3-6, 1-2, 7. TEAM 19-50 (.380), 15-17 (.882), 57.

NEW HAMPSHIRE (52) Walls 5-8, 4-4, 14; Walker 1-4, 0-0, 3; Peterson 2-5, 1-2, 5; Bullock 2-7, 0-1, 6; Dennis 3-6, 0-0, 7; Karalis 0-1, 0-0, 0; Williams 1-1, 0-0, 2; Liddell 3-5, 0-0, 6; Childs 2-4, 0-0, 4; Janev 2-7, 0-0, 5. TEAM 21-48 (.438), 5-7 (.714), 52.

Total Rebounds: Albany 31, New Hampshire 30.

Three Pointers: Albany 4-15 (lati 3-10, Levine 1-4, Martin 0-1), New Hampshire 5-19 (Bullock 2-6, Dennis 1-4, Janev 1-4, Walker 1-3, Karalis 0-1, Childs 0-1).

Rebound Leaders: Albany (St. Hillaire 9), New Hampshire (Walls 8).

Assist Leaders: Albany (lati 5), New Hampshire (Childs 4). Halftime Score: Albany 29, New Hampshire 20.

Game #13: NORTHEASTERN 77, UALBANY 70

January 11, 2004, Solomon Court, Boston, Mass.

UALBANY (70) Levine 5-9, 0-0, 12; St. Hillaire 9-12, 1-1, 19; Wyatt 2-2, 0-0, 4; lati 6-16, 4-4, 18; Johnson 4-6, 4-7, 12; Martin 2-3, 0-0, 5; Cheese 0-0, 0-0, 0; Knotts 0-2, 0-0, 0. TEAM 28-50 (.560), 9-12 (.750), 70.

NORTHEASTERN (77) Wilson 7-16, 3-3, 18; Davis 7-8, 1-3, 16; Robinson 3-10, 3-6, 9; Barea 4-12, 9-9, 20; Barnes 2-10, 2-2, 8; Youmans 0-2, 0-0, 0; Kelly 1-1, 0-0, 3; Dunn 1-4, 1-2, 3. TEAM 25-63 (.397), 19-25 (.760), 77.

Total Rebounds: Northeastern 34, Albany 28.

Three Pointers: Albany 5-12 (lati 2-6, Levine 2-3, Martin 1-2, Johnson 0-1), Northeastern 8-25 (Barea 3-6, Barnes 2-8, Wilson 1-7, Davis 1-1, Kelly 1-1, Robinson 0-1, Youmans 0-1).

Rebound Leaders: Albany (St. Hillaire 7), Northeastern (Robinson 12).

Assist Leaders: Albany (lati, Johnson 5), Northeastern (Wilson 6). Halftime Score: Northeastern 33, Albany 31.

Game #14: BINGHAMTON 59, UALBANY 53

January 14, 2004, Recreation & Convocation Center, Albany, N.Y.

BINGHAMTON (59) Hermenier 1-4, 0-0, 2; Williams 2-5, 0-1, 6; Billings 4-6, 3-4, 11; Hailey 4-11, 4-4, 14; Carter 6-10, 3-4, 16; Todd 0-0, 0-0, 0; Watson 0-0, 0-0, 0; Karis 1-2, 0-0, 3; Casseus 0-2, 0-0, 0; White 3-10, 1-1, 7; Olomo 0-1, 0-0, 0. TEAM 21-51 (.412), 11-14 (.786), 59.

UALBANY (53) Levine 5-11, 0-0, 13; St. Hillaire 5-7, 3-4, 13; Wyatt 3-7, 5-5, 11; Johnson 0-2, 4-4, 4; lati 2-13, 2-2, 8; Martin 2-5, 0-0, 4; Knotts 0-0, 0-0, 0. TEAM 17-45 (.378), 14-15 (.933), 53.

Total Rebounds: Binghamton 30, Albany 29.

Three Pointers: Binghamton 6-22 (Williams 2-5, Hailey 2-5, Carter 1-4, Karis 1-2, White 0-3, Hermenier 0-1, Olomo 0-1, Casseus 0-1), Albany 5-17 (Levine 3-8, lati 2-7, Martin 0-2).

Rebound Leaders: Binghamton (White 12), Albany (St. Hillaire 7). Assist Leaders: Binghamton (Hermenier, Williams, Casseus 2), Albany (Iati, Levine 2).

Halftime Score: Albany 24, Binghamton 23.





2003-04 BOXSCORES

Game #15: MAINE 56, UALBANY 50

January 18, 2004, Alfond Sports Arena, Orono, Maine.

UALBANY (50) Levine 4-11, 2-3, 11; St. Hillaire 5-8, 0-0, 10; Wyatt 4-6. 2-6. 10; Johnson 1-2, 2-3, 4; lati 5-16, 0-1, 12; Martin 0-0, 0-0, 0; Knotts 0-4, 3-4, 3. TEAM 19-47 (.404), 9-17 (.529), 50.

MAINE (56) Campbell 4-8, 2-2, 11; Markwood 2-7, 0-0, 4; Flavin 2-5, 2-4, 6; Reed 5-12, 2-2, 15; Dobson 3-6, 5-6, 11; Hadiisotirov 0-4, 0-0, 0; Petkus 3-9, 0-1, 8; Dubois 0-1, 0-0, 0; Ahvenniemi 0-3, 1-2, 1. TEAM 19-55 (.345), 12-17 (.706), 56.

Total Rebounds: Maine 38, Albany 34.

Three Pointers: Albany 3-19 (lati 2-11, Levine 1-4, Knotts 0-2, St. Hillaire 0-1, Johnson 0-1), Maine 6-29 (Reed 3-8, Petkus 2-8, Campbell 1-5, Hadjisotirov 0-4, Markwood 0-3, Dobson 0-1). Rebound Leaders: Albany (Levine 9), Maine (Campbell, Reed 11).

Assist Leaders: Albany (Johnson 3), Maine (Dobson, Markwood

Halftime Score: Maine 21, Albany 19.

Game #16: STONY BROOK 65, UALBANY 61 (OT)

January 21, 2004, Indoor Sports Complex, Stony Brook, N.Y.

UALBANY (61) Levine 4-13, 1-1, 10; St. Hillaire 4-9, 3-4, 11; Wyatt 4-7, 1-2, 9; Johnson 6-11, 5-6, 17; lati 5-14, 0-0, 13; Martin 0-0, 0-0, 0; Knotts 0-2, 1-2, 1. TEAM 23-56 (.411), 11-15 (.733), 61.

STONY BROOK (65) Popoko 3-10, 5-8, 12; Konopka 6-13, 0-0, 13; Spencer 4-7, 4-5, 12; Munir 3-12, 1-1, 8; Santiago 2-6, 0-0, 6; Feist 1-1, 0-0, 2; Beauford 1-4, 3-6, 6; Orfini 1-4, 0-1, 2; Bennett 2-2, 0-2, 4. TEAM 23-59 (.390), 13-23 (.565), 65.

Total Rebounds: Stony Brook 44, Albany 31.

Three Pointers: Albany 4-14 (lati 3-9, Levine 1-4, Johnson 0-1), Stony Brook 6-15 (Santiago 2-3, Munir 1-6, Konopka 1-3, Popoko 1-2, Beauford 1-1).

Rebound Leaders: Albany (St. Hillaire 10), Stony Brook (Popoko 11).

Assist Leaders: Albany (Levine 5), Stony Brook (Munir 5).

Halftime Score: Stony Brook 40, Albany 22. End of Regulation: Albany 55, Stony Brook 55.

Game #17: HARTFORD 57, UALBANY 48

January 25, 2004, Chase Family Arena, New Haven, Conn.

UALBANY (48) Levine 4-13, 2-3, 12; St. Hillaire 5-9, 1-1, 11; Wyatt 2-2, 0-0, 4; Johnson 0-3, 2-4, 2; lati 7-22, 0-1, 17; Martin 0-1, 0-0, 0; Knotts 1-2, 0-0, 2. TEAM 19-52 (.365), 5-9 (.556), 48.

HARTFORD (57) Regan 1-3, 4-5, 6; Taylor 0-6, 1-2, 1; Zimnickas 1-4, 2-4, 4; Stys 2-11, 1-1, 6; Cook 6-12, 4-4, 19; Ford 2-5, 0-0, 5; Bosley 2-2, 1-2, 5; Baker 4-5, 2-2, 11; Dodge 0-0, 0-0, 0. TEAM 18-48 (.375), 15-20 (.750), 57.

Total Rebounds: Hartford 38, Albany 34.

Three Pointers: Albany 5-21 (lati 3-12, Levine 2-6, Johnson 0-1, Martin 0-1, Knotts 0-1), Hartford 6-14 (Cook 3-5, Stys 1-4, Ford 1-3, Baker 1-1, Zimnickas 0-1).

Rebound Leaders: Albany (Johnson 8), Hartford (Regan, Taylor

Assist Leaders: Albany (Levine 4), Hartford (Zimnickas 3).

Halftime Score: Hartford 31, Albany 18.

Game #18: VERMONT 53, UALBANY 48

January 28, 2004, Recreation & Convocation Center, Albany, N.Y.

VERMONT (53) Coppenrath 7-12, 3-4, 17; Njila 4-6, 0-0, 9; Jones 5-7, 2-2, 12; Sorrentine 4-10, 0-0, 9; Hehn 2-5, 1-1, 5; Klimes 0-1, 0-0, 0; Jensen 0-2, 1-3, 1; Sullivan 0-1, 0-0, 0. TEAM 22-44 (.500), 7-10 (.700), 53,

ALBANY (48) Levine 3-7, 1-2, 8; St. Hillaire 4-7, 0-0, 8; Wyatt 3-5, 2-2, 8; Johnson 3-5, 0-0, 6; lati 7-18, 2-2, 18; Martin 0-2, 0-0, 0; Knotts 0-2, 0-0, 0. TEAM 20-46 (.435), 5-6 (.833), 48.

Total Rebounds: Vermont 28, Albany 21.

Three Pointers: Vermont 2-12 (Sorrentine 1-5, Njila 1-1, Hehn 0-3, Jensen 0-2, Sullivan 0-1), Albany 3-17 (lati 2-11, Levine 1-3, Johnson 0-1, Martin 0-1, Knotts 0-1).

Rebound Leaders: Vermont (Jones 9), Albany (Wyatt, Johnson

Assist Leaders: Vermont (Jones 5), Albany (Johnson 8).

Halftime Score: Vermont 28, Albany 18.

Game #19: BOSTON U. 67, UALBANY 55

February 1, 2004, Case Gymnasium, Boston, Mass.

UALBANY (55) Levine 6-13, 4-4, 18; St. Hillaire 1-4, 6-6, 8; Wyatt 4-6, 0-0, 8; Johnson 1-8, 2-2, 4; lati 5-10, 0-0, 13; Martin 0-0, 0-0, 0; Knotts 2-2, 0-1, 4. TEAM 19-43 (.442), 12-13 (.923), 55. BOSTON U. (67) Bell 5-12, 3-3, 14; Fitzgerald 2-4, 0-0, 4; Butt 3-8, 0-0, 6; Wynn 4-5, 0-0, 11; Carr 4-10, 1-2, 10; Martin 0-0, 0-0, 0; Brower 0-1, 0-0, 0; Grochowalski 2-6, 2-2, 8; Burton 0-1, 0-0, 0; Gardner 1-2, 0-0, 2; Turner 5-9, 0-0, 12; Daccarett 0-0, 0-0, 0. TEAM 26-58 (.448), 6-7 (.857), 67.

Total Rebounds: Albany 30, Boston U. 27.

Three Pointers: Albany 5-10 (lati 3-5, Levine 2-5), Boston U. 9-19 (Wynn 3-3, Grochowalski 2-5, Turner 2-5, Carr 1-2, Bell 1-1, Fitzgerald 0-2, Butt 0-1).

Rebound Leaders: Albany (Wyatt 6), Boston U. (Bell 7). Assist Leaders: Albany (lati, Levine 3), Boston U. (Carr 4).

Halftime Score: Boston U. 28, Albany 26.

Game #20: UALBANY 64, UMBC 60

February 4, 2004, RAC Arena, Catonsville, Md.

UALBANY (64) Levine 3-10, 3-4, 10; St. Hillaire 6-8, 0-0, 12; Wyatt 3-4, 2-2, 8; Johnson 0-3, 3-5, 3; lati 7-17, 5-6, 22; Martin 0-1, 0-0, 0; Knotts 3-5, 3-4, 9. TEAM 22-48 (.458), 16-21 (.762), 64. UMBC (60) Davis 0-1, 0-0, 0; McJimson 3-6, 5-6, 11; Feeley 3-8, 0-0, 6; Gogerty 3-10, 0-0, 6; Pugh 2-7, 3-3, 7; Washington 4-8, 3-4, 13; Dinkins 1-2, 1-2, 4; Zito 4-9, 2-9, 10; Housman 1-3, 1-3, 3.

TEAM 21-54 (.389), 15-27 (.556), 60.

Total Rebounds: Albany 34, UMBC 34, Three Pointers: Albany 4-12 (lati 3-7, Levine 1-4, Martin 0-1), UMBC 3-13 (Washington 2-4, Dinkins 1-2, Gogerty 0-4, Zito 0-2, Pugh 0-1).

Rebound Leaders: Albany (Johnson 9), UMBC (Feeley 8). Assist Leaders: Albany (lati, Johnson 4), UMBC (Gogerty 7). Halftime Score: Albany 33, UMBC 27.

Game #21: NEW HAMPSHIRE 60, UALBANY 54

February 7, 2004, Recreation & Convocation Center, Albany, N.Y.

NEW HAMPSHIRE (60) Walker 2-6, 3-5, 7; Walls 4-6, 0-0, 8; Janev 3-11, 2-4, 9; Bullock 7-10, 0-1, 19; Karalis 3-6, 0-0, 9; Sturgill 0-0, 0-2, 0; Childs 1-3, 0-0, 2; Dennis 2-6, 0-0, 4; Anderson 0-1, 0-0, 0; Peterson 1-2, 0-0, 2. TEAM 23-51 (.451), 5-12 (.417), 60. **UALBANY (54)** Levine 5-17, 3-4, 14; St. Hillaire 5-12, 0-0, 10; Wyatt 3-5, 0-0, 6; Johnson 3-8, 2-2, 8; lati 6-18, 0-0, 16; Martin 0-2, 0-0, 0; Knotts 0-0, 0-0, 0. TEAM 22-62 (.355), 5-6 (.833), 54. Total Rebounds: Albany 40, New Hampshire 33.

Three Pointers: New Hampshire 9-21 (Bullock 5-7, Karalis 3-4, Janev 1-6, Walker 0-2, Childs 0-1, Dennis 0-1), Albany 5-18 (lati 4-12, Levine 1-4, St. Hillaire 0-1, Martin 0-1).

Rebound Leaders: New Hampshire (Walker, Walls, Janev 7), Albany (Wyatt 12).

Assist Leaders: New Hampshire (Childs 3), Albany (Johnson, Levine 3).

Halftime Score: New Hampshire 31, Albany 29.

Game #22: BINGHAMTON 58, UALBANY 46

February 11, 2004, Events Center, Vestal, N.Y.

UALBANY (46) Levine 7-13, 2-4, 18; St. Hillaire 1-5, 0-0, 2; Wyatt 3-6, 1-3, 7; Johnson 2-6, 2-2, 6; lati 4-11, 0-0, 10; Martin 0-3, 0-0, 0; Knotts 1-2, 0-0, 3; MacCalla 0-0, 0-0, 0. TEAM 18-46 (.391), 5-9 (.556), 46.





2003-04 BOXSCORES

BINGHAMTON (58) Hermenier 0-3, 0-0, 0; Williams 3-6, 0-1, 8; Billings 6-13, 5-6, 17; Hailey 2-7, 0-0, 6; Carter 2-8, 0-0, 5; Todd 0-0, 0-0, 0; Watson 0-1, 0-0, 0; Schultz 0-0, 1-2, 1; Karis 0-0, 0-0, 0; Kloostra 0-0, 0-0, 0; Casseus 1-4, 0-0, 2; White 0-0, 0-0, 0; Adediran 7-9, 3-3, 17; Olomo 1-2, 0-0, 2. TEAM 22-53 (.415), 9-12 (.750), 58.

Total Rebounds: Binghamton 38, Albany 25.

Three Pointers: Albany 5-13 (Levine 2-6, lati 2-4, Knotts 1-1, Martin 0-1, Johnson 0-1), Binghamton 5-17 (Williams 2-4, Hailey 2-4, Carter 1-6, Casseus 0-2, Hermenier 0-1).

Rebound Leaders: Albany (St. Hillaire 7), Binghamton (Billings

Assist Leaders: Albany (lati, Wyatt, Johnson 3), Binghamton (Williams 5).

Halftime Score: Binghamton 24, Albany 21.

Game #23: MAINE 48, UALBANY 36

February 14, 2004, Recreation & Convocation Center, Albany, N.Y.

MAINE (48) Petkus 2-3, 6-6, 12; Markwood 2-8, 2-2, 7; Flavin 3-7, 4-5, 10; Dobson 3-11, 3-3, 9; Reed 1-10, 1-2, 3; Hadjisotirov 2-4, 0-0, 6; Dubois 0-1, 1-2, 1. TEAM 13-44 (.295), 17-20 (.850), 48. UALBANY (36) Levine 1-9, 0-0, 2; St. Hillaire 4-13, 2-2, 10; Wyatt 2-4, 0-0, 4; Johnson 2-7, 1-2, 6; lati 5-19, 0-0, 12; Knotts 1-4, 0-0, 2. TEAM 15-56 (.268), 3-4 (.750), 36.

Total Rebounds: Albany 39, Maine 35.

Three Pointers: Maine 5-12 (Hadjisotirov 2-3, Petkus 2-2, Markwood 1-4, Dobson 0-2, Reed 0-1), Albany 3-11 (lati 2-7, Johnson 1-2, Levine 0-2).

Rebound Leaders: Maine (Flavin, Reed 8), Albany (St. Hillaire 11).

Assist Leaders: Maine (Dobson, Markwood 3), Albany (Johnson

Halftime Score: Maine 24, Albany 18.

Game #24: STONY BROOK 81, UALBANY 74 (20T)

February 18, 2004, Recreation & Convocation Center, Albany, N.Y.

STONY BROOK (81) Popoko 5-9, 4-5, 16; Konopka 3-7, 1-3, 7; Spencer 5-16, 5-7, 15; Beauford 4-9, 4-6, 12; Munir 9-19, 8-8, 31; Feist 0-3, 0-0, 0; Santiago 0-2, 0-0, 0; Bennett 0-1, 0-0, 0. TEAM 26-66 (.394), 22-29 (.759), 81.

UALBANY (74) Levine 4-19, 5-8, 13; St. Hillaire 2-6, 1-3, 5; Wyatt 5-7, 0-0, 10; Johnson 5-15, 3-3, 13; lati 11-20, 1-2, 26; Martin 1-4, 2-2, 5; Knotts 1-1, 0-0, 2. TEAM 29-72 (.403), 12-18 (.667), 74.

Total Rebounds: Albany 49, Stony Brook 41. Three Pointers: Stony Brook 7-17 (Munir 5-10, Popoko 2-4, Feist 0-2, Konopka 0-1), Albany 4-12 (lati 3-3, Martin 1-1, Levine 0-6, St. Hillaire 0-1, Johnson 0-1).

Rebound Leaders: Stony Brook (Spencer 12), Albany (St. Hillaire 10).

Assist Leaders: Stony Brook (Munir, Spencer 3), Albany (lati, Levine 3).

Halftime Score: Albany 39, Stony Brook 38. End of Regulation: Albany 62, Stony Brook 62. End of First Overtime: Albany 67, Stony Brook 67.

Game #25: UALBANY 77, HARTFORD 59

February 21, 2004, Recreation & Convocation Center, Albany, N.Y.

HARTFORD (59) Regan 1-5, 2-3, 4; Taylor 3-7, 0-0, 6; Zimnickas 0-1, 0-0, 0; Cook 6-13, 5-5, 19; Stys 4-14, 0-0, 8; Ford 3-7, 1-3, 7; Bosley 2-2, 0-0, 4; Baker 4-9, 0-0, 11. TEAM 23-58 (.397), 8-11

UALBANY (77) Levine 8-13, 3-3, 22; St. Hillaire 6-9, 5-7, 17; Wyatt 3-4, 3-4, 9; Johnson 2-3, 5-7, 9; lati 4-12, 4-5, 14; Martin 1-2, 0-0, 3; MacCalla 0-0, 0-0, 0; Knotts 1-3, 1-2, 3. TEAM 25-46 (.543), 21-28 (.750), 77.

Total Rebounds: Albany 32, Hartford 30.

Three Pointers: Hartford 5-19 (Baker 3-6, Cook 2-6, Stys 0-5, Ford 0-2), Albany 6-13 (Levine 3-4, lati 2-7, Martin 1-1, Johnson 0-

MEN'S BASKETBALL

Rebound Leaders: Hartford (Regan 8), Albany (Levine 10). Assist Leaders: Hartford (Ford, Baker 2), Albany (lati 6).

Halftime Score: Albany 32, Hartford 28.

Game #26: VERMONT 77, UALBANY 45

February 26, 2004, Patrick Gymnasium, Burlington, Vt.

UALBANY (45) Levine 2-13, 0-0, 4; St. Hillaire 4-7, 2-2, 10, Wyatt 4-7, 0-1, 8; Johnson 1-2, 0-2, 2; lati 7-19, 0-0, 16; Martin 1-2, 0-1, 3; MacCalla 0-0, 2-2, 2; Knotts 0-3, 0-2, 0. TEAM 19-53 (.358), 4-10 (.400), 45.

VERMONT (77) Klimes 1-5, 0-0, 2; Njila 2-5, 0-0, 4; Jones 8-10, 0-0, 16; Sorrentine 3-12, 6-6, 14; Hehn 3-5, 0-0, 7; Phelan 0-1, 0-0, 0; Goia 0-2, 0-0, 0; Jensen 6-11, 0-0, 17; Sullivan 0-1, 0-0, 0; Hanson 4-7, 1-3, 9; Sheftic 4-7, 0-0, 8. TEAM 31-66 (.470), 7-9 (.778), 77. Total Rebounds: Vermont 44, Albany 30.

Three Pointers: Albany 3-15 (lati 2-8, Martin 1-1, Levine 0-6), Vermont 8-22 (Jensen 5-7, Sorrentine 2-7, Hehn 1-3, Hanson 0-2, Goia 0-2, Njila 0-1).

Rebound Leaders: Albany (Levine 7), Vermont (Jones 10). Assist Leaders: Albany (St. Hillaire, Knotts 3), Vermont (Sorrentine

Halftime Score: Vermont 38, Albany 15.

Game #27: NORTHEASTERN 80, UALBANY 62

February 29, 2004, Recreation & Convocation Center, Albany, N.Y.

NORTHEASTERN (80) Wilson 2-10, 5-5, 10; Davis 4-5, 3-5, 11; Robinson 3-5, 2-4, 8; Barnes 4-12, 2-2, 14; Barea 8-12, 6-9, 25; Popoola 0-1, 0-0, 0; Youmans 1-2, 1-2, 3; Kelly 0-0, 0-0, 0; Wright 1-1, 0-0, 2; Dunn 2-4, 3-3, 7; Melvin 0-0, 0-0, 0. TEAM 25-52 (.481), 22-30 (.733), 80.

UALBANY (62) Levine 8-13, 2-2, 20; St. Hillaire 3-8, 1-1, 7; Wyatt 4-7, 5-6, 13; Johnson 2-5, 6-6, 10; lati 3-14, 0-0, 7; Martin 1-2, 0-0, 3; MacCalla 1-1, 0-0, 2; Knotts 0-5, 0-0, 0. TEAM 22-55 (.400), 14-15 (.933), 62.

Total Rebounds: Northeastern 36, Albany 30.

Three Pointers: Northeastern 8-22 (Barnes 4-9, Barea 3-5, Wilson 1-6, Youmans 0-1, Dunn 0-1), Albany 4-19 (Levine 2-6, lati 1-9, Martin 1-2, Johnson 0-2).

Rebound Leaders: Northeastern (Robinson 10), Albany (St. Hillaire

Assist Leaders: Northeastern (Robinson 4), Albany (St. Hillaire 6). Halftime Score: Northeastern 43, Albany 34.

Game #28: NEW HAMPSHIRE 43, UALBANY 38

March 5, 2004, America East Tournament (First Round), Walter Brown Arena, Boston, Mass.

UALBANY (38) Levine 2-12, 2-3, 3; St. Hillaire 8-12, 2-5, 18; Wyatt 2-5, 6-6, 10; Johnson 1-4, 1-4, 2; lati 0-7, 0-0, 0; Martin 0-0, 0-0, 0; MacCalla 0-0, 0-0, 0; Knotts 0-2, 0-0, 0. TEAM 13-42 (.310), 11-18 (.611), 38.

NEW HAMPSHIRE (43) Walker 2-9, 0-1, 4; Janev 3-5, 4-4, 11; Sturgill 3-7, 2-2, 8; Childs 1-2, 0-0, 2; Bullock 1-8, 0-1, 3; Dennis 0-4, 0-0, 0; Karalis 0-0, 0-0, 0; Liddell 3-7, 0-0, 6; Peterson 0-0, 0-0, 0. TEAM 17-51 (.333), 7-11 (.636), 43.

Total Rebounds: New Hampshire 36, Albany 34.

Three Pointers: Albany 1-9 (Levine 1-4, lati 0-4, Knotts 0-1), New Hampshire 2-17 (Bullock 1-7, Janev 1-1, Walker 0-5, Dennis 0-2, Anderson 0-1).

Rebound Leaders: Albany (St. Hillaire 12), New Hampshire (Sturgill

Assist Leaders: Albany (lati 4), New Hampshire (Anderson 6).

Halftime Score: Albany 24, New Hampshire 21.



SEASON-BY-SEASON

2003-04

Record: 5-23 (AE 3-13) Coach: Will Brown Captain(s): Levi Levine

u 11 (0). <u>2011 2011110</u>	
		71-50, L
	3	83-54, L
	0	68-65, L
	,	68-62, W
		78-65, L
		75-69, L
		63-55, W
		82-66, L
		69-59, L
		67-62, L
		79-62, L
		57-52, W
		77-70, L
	3	59-53, L
		56-50, L
	• ' '	65-61, L
		57-48, L
		53-48, L
1		67-55, L
4	at UMBC*	64-60, W
7	New Hampshire*	60-54, L
11	at Binghamton*	58-46, L
14	Maine*	48-36, L
18	Stony Brook* (2OT)	81-74, L
21	Hartford*	77-59, W
26	at Vermont*	77-45, L
29	Northeastern*	80-62, L
5	New Hampshire++	43-38, L
	21 28 2 5 10 20 22 28 30 2 4 8 11 14 18 21 25 28 11 14 18 21 25 28 11 11 14 15 16 16 16 16 16 16 16 16 16 16	28 at Pittsburgh 2 at Colgate 5 Army 10 at Long Island 20 Sacred Heart 22 Lehigh (OT) 28 at Massachusetts 30 Wagner 2 UMBC* 4 Boston U.* 8 at New Hampshire* 11 at Northeastern* 14 Binghamton* 18 at Maine* 21 at Stony Brook* (OT) 25 at Hartford* 27 Vermont* 1 at Boston U.* 4 at UMBC* 7 New Hampshire* 11 at Binghamton* 14 Maine* 15 at UMBC* 16 To New Hampshire* 17 at Binghamton* 18 Stony Brook* (2OT) 19 Hartford* 20 Northeastern*

+Pepsi Arena (Albany, N.Y.)


*America East Conference Opponent
++America East Conference Tournament
(Walter Brown Arena, Boston, Mass.)

2002-03

Record: **7-21 (AE 3-13)** Coach: **Will Brown**

Captain(s): Antione Johnson, Earv Opong,

Brian Ba	Brian Barnes			
Nov. 22	at Siena+	79-75, L		
Nov. 26	Bucknell	56-53, L		
Nov. 30	at Notre Dame	90-55, L		
Dec. 9	at Army	47-43, W		
Dec. 11	Long Island	78-62, L		
Dec. 21	Robert Morris	69-67, W		
Dec. 23	Quinnipiac	78-65, L		
Dec. 28	at Syracuse	109-79, L		
Dec. 30	at Lafayette	83-75, L		
Jan. 2	Colgate	61-54, W		
Jan. 4	at Maine*	90-71, L		
Jan. 8	Boston U.*	66-63, L		
Jan. 11	'	61-58, W		
Jan. 15	Vermont*	63-53, L		
Jan. 19	at Stony Brook* (2OT)	92-87, L		
Jan. 21	at Binghamton*	86-59, L		
Jan. 25	Dartmouth (3OT)	85-84, W		
Jan. 29	at Hartford*	80-68, L		
Feb. 2	Northeastern* (OT)	89-80, L		
Feb. 5	at Boston U.*	78-50, L		
Feb. 8	Maine*	82-71, L		
Feb. 14	Stony Brook*	82-74, W		
Feb. 16	at New Hampshire*	87-79, W		
Feb. 20	Binghamton*	76-59, L		
Feb. 22		67-53, L		
Feb. 26	at Northeastern*	69-54, L		
Mar. 2	at Vermont*	69-60, L		



Todd Cetnar (1996-2000) is tenth on the school's all-time scoring list with 1,345 points.

+Pepsi Arena (Albany, N.Y.)

*America East Conference Opponent
++America East Conference Tournament
(Walter Brown Arena, Boston, Mass.)

2001-02

Record: 8-20 (AE 5-11)
Coach: Scott Beeten/Will Brown
Captain(s): Will Brand, Joe Vukovic,
Antione Johnson

Nov.	17	Lafayette	80-72, L
Nov.	20	at Ohio State	87-62, L
Nov.	24	at Quinnipiac	79-65, L
Nov.	27	at Siena+	60-48, L
Dec.	2	Syracuse+	91-65, L
Dec.	5	at Bucknell	51-50, W
Dec.	8	at Yale	73-61, L
Dec.	11	Army	68-60, L
(Will	Brov	n named interim coach o	n Dec. 20)
Dec.	23	at Robert Morris	61-58, W
Dec.	31	at Vermont*	71-43, L
Jan.	2	at Maine*	59-52, L
Jan.	7	Binghamton*	69-61, L
Jan.	13	Maine* (OT)	73-66, L
Jan.	15	Columbia	41-40, W
Jan.	18	at Dartmouth	77-56, L
Jan.	20	at New Hampshire*	71-60, L
Jan.	24	Boston U.*	64-49, L
Jan.	26	Northeastern*	51-50, W
Jan.	30	New Hampshire*	74-57, W
Feb.	2	at Stony Brook*	65-54, W
Feb.	5	at Binghamton*	75-56, L
Feb.	8	at Hartford*	62-51, L
Feb.	10	Vermont*	61-45, W
Feb.	12	at Northeastern*	79-59, L
Feb.	16	at Boston U.*	68-56, L
Feb.	22	Hartford*	51-48, W
Feb.			48-47, L
Mar.	2	Hartford++	65-49, L

+Pepsi Arena (Albany, N.Y.)
*America East Conference Opponent
++America East Conference Tournament
(Matthews Arena, Boston, Mass.)

2000-01

Record: 6-22

Coach: Scott Beeten

Captain(s): Will Brand, Karim Ouattara, Joe Vukovic

Nov.	17	at Central Conn. State+	76-67, L
Nov.	18	Catholic+	56-59, L
Nov.	21	at Niagara	74-66, L
Nov.	26	Green Mountain	101-55, W
Nov.	30	at Vermont	100-73, L
Dec.	2	Harvard	82-78, W
Dec.	5	at Syracuse	105-75, L
Dec.	9	Monmouth	61-52, L
Dec.	11	at California	95-61, L
Dec.	14	at Army	70-66, L
Dec.	29	at Utah State++	88-43, L
Dec.	30	Cornell++	72-59, W
Jan.	3	Liberty	70-59, L
Jan.	6	at Elon	69-68, W
Jan.	9	MdEastern Shore (3OT)102-96, L
Jan.	13		84-69, L
Jan.	15	at Texas A&M-C. Christi	107-78, L
Jan.	20	at Dartmouth	88-76, L
Jan.	22	at Columbia	78-66, L
Jan.	24	Dartmouth	72-58, L
Jan.	27	Stony Brook	67-64, L
Feb.	3	Army (2OT)	88-86, W
Feb.	7	at Stony Brook	63-62, L
Feb.	10	Colgate	66-58, L
Feb.	14	Lafayette	78-65, L
Feb.	17	Lehigh (OT)	81-74, W
Feb.		Bucknell	76-67, L
Feb.	28	Delaware State	70-58, L

+Mohegan Sun Classic (New Britain, Conn.) ++Gossner Foods Classic (Logan, Utah)

1999-2000

Record: 11-17
Coach: Scott Hicks

Captain(s): Todd Cetnar, Will Brand, Matthew Haggarty

	•	
Nov. 19	at Central Conn. State+	70-56, L
Nov. 20	Colgate+	79-69, L
Nov. 23	at MdEastern Shore	59-52, L
Nov. 26	Elon	73-69, W
Nov. 28	Niagara	84-77, L
Dec. 2	Vermont	72-61, L
Dec. 4	at Liberty	75-59, W
Dec. 7	at Syracuse	86-46, L
Dec. 11	at Monmouth	61-49, L
Dec. 13	Green Mountain	77-57, W
Dec. 29	at Long Beach State	83-45, L
Jan. 3	at Wagner	71-66, L
Jan. 5	at Harvard	78-60, L
Jan. 8	at Lehigh	75-74, L
Jan. 12	MdEastern Shore	55-52, L
Jan. 17	Texas A&M-Cor. Christi	90-78, W
Jan. 19	at Delaware State	53-50, L
Jan. 21	at Stony Brook	51-47, W
Jan. 25	Southern Vermont	108-84, W
Jan. 29	Dartmouth	68-59, W
Jan. 31	Yale (OT)	77-69, W
Feb. 2	at Army	63-56, W
Feb. 5	Stony Brook	67-53, W
Feb. 7	at Lafayette	90-70, L
Feb. 14	at Rutgers	79-60, L
Feb. 19	Army	52-45, L
Feb. 23	at Bucknell	72-61, L
Feb. 29	at Colgate	86-70, W
+Mohegar	Sun Classic (New Britain, Con	n.)



Vermont++

81-62, L



SEASON-BY-SEASON

	1000	100	1600	10	10	H
1998	-99					

Coach: Scott Hicks

Record: 14-14

Captain(s): Bob Markel, Todd Cetnar, Matthew Haggarty

Nov. 14	at Duquesne	72-43, L
Nov. 18	Teikyo Post (OT)	86-85, L
Nov. 21	at Toledo	79-42, L
Nov. 23	at Arkansas-Little Rock	74-72, L
Nov. 28	Molloy (OT)	87-78, W
Nov. 30	Green Mountain	92-65, W
Dec. 2	Franklin Pierce*	68-55, L
Dec. 5	at So. Conn. State*	73-69, W
Dec. 9	at MassLowell*	58-54, L
Dec. 12	New Haven* (OT)	74-73, W
Jan. 6	at Sacred Heart*	72-63, L
Jan. 9	New Hamp. College*	81-76, L
Jan. 11	Bridgeport*	95-71, W
Jan. 13	at Green Mountain	87-62, W
Jan. 16	MassLowell*	51-46, W
Jan. 18	at Bridgeport*	71-55, W
Jan. 20	Southern Vermont	65-55, W
Jan. 23	So. Conn. State*	76-64, W
Jan. 27	Binghamton*	67-57, W
Jan. 30	at New Haven*	86-78, L
Feb. 3	at Franklin Pierce*	56-53, L
Feb. 6	Sacred Heart*	70-55, W
Feb. 8	St. Joseph, Vt.	90-55, W
Feb. 10	at New Hamp. College*	80-65, W
Feb. 13	at Stony Brook*	65-63, L
Feb. 17	at Binghamton*	72-70, L
Feb. 20	Stony Brook*	59-48, L
Mar. 6	Merrimack+++	76-62, L
*NECC Op		
+++ECAC	Division II Tournament (Newarl	k, N.J.)

1997-98

Record: 19-8 Coach: Scott Hicks

Captain(s): Andre Duncan, Darrin Jahnel, Tom McGoldrick

		iom wcGolari	CK	
	4	Georgia Southwestern+	78-68, L	
	5	Eckerd+	69-58, V	
Nov. 2		at MassLowell*	58-42, V	
	28	Barry%	61-59, L	
	29	St. Thomas%	71-66, V	
Dec.	2	New Hampshire Coll.*	75-66, V	
Dec.	4	at New Haven*	73-62, V	
Dec.	6	at So. Conn. State* (OT)		
Dec.	9	Teikyo Post	74-64, V	
Dec. 1		East Stroudsburg (OT)	83-78, V	
Dec. 3		Queens	93-74, V	
Jan.		Assumption++	83-70, V	
Jan.	•	St. Rose#	78-69, V	
	8	Stony Brook*	51-48, V	
Jan. 1	-	at Franklin Pierce*	80-67, L	-
Jan. 1		Southern Conn. State*	80-66, V	
Jan. 1	8	Sacred Heart*#	82-78, V	Ν
Jan. 2	-	Franklin Pierce*	70-62, L	
Jan. 2	7	at New Hamp. College*	75-71, V	Ν
Jan. 2	9	New Haven*	87-79, V	Ν
Jan. 3	1	Bridgeport*	80-69, V	Ν
	4	Massachusetts-Lowell*	68-48, V	Ν
Feb.	7	at Sacred Heart*	89-75, L	_
Feb.	9	at Bridgeport*	98-64, V	Ν
Feb. 1	4	at Stony Brook*	90-71, L	_
Feb. 2	2	Southern Vermont	86-64, V	Ν
Mar.	6	Merrimack+++	92-82, L	_
*NECC			_	
+West C	+West Chester Tip-Off Classic (West Chester, Pa.)			

%Holiday Inn Calder Classic (Miami Shores, Fla.)

++Capital Key Classic, RACC (Albany, N.Y.)
#Capital Key Classic, Pepsi Arena (Albany, N.Y.) +++ECAC Division II Tournament (Albany, N.Y.)

1996-97

Record: 17-10

Coach: Richard Sauers

Captain(s): Andre Duncan, Rich Dormer, Tom McGoldrick

Nov. 17 Nov. 20 Nov. 26 Dec. 1 Dec. 4 Dec. 7 Dec. 11	Maine-Presque Isle at Le Moyne Old Westbury East Stroudsburg MassLowell* at Bridgeport* at MassLowell*	80-59, W 72-69, W 75-53, W 93-68, W 63-59, L 107-57, W 67-64, L
Dec. 14	Keene State*	90-62, W
Dec. 30	Quinnipiac	50-47, W+
Dec. 31	American International	81-76, L+
Jan. 6	Skidmore	91-58, W
Jan. 9	at Teikyo Post (OT)	100-88, W
Jan. 11	Sacred Heart*	83-77, L
Jan. 14	at Keene State	89-76, W
Jan. 16	at So. Connecticut State*	67-60, L
Jan. 18	New Haven*	95-62, W
Jan 20	at Franklin Pierce*	78-63, L
Jan. 22	New Hampshire College*	85-76, L
Jan. 25	at New Haven*	104-70, W
Jan. 29	Stony Brook*	81-63, W
Feb. 1	at Sacred Heart*	78-72, W
Feb. 4	at New Hampshire Coll.*	84-61, L
Feb. 8	Bridgeport*	89-71, W
Feb. 15	Franklin Pierce*	88-78, W
Feb. 18	at Stony Brook*	77-60, W
Feb. 20	So. Connecticut State*	85-78, L
Feb. 24	MassLowell	61-50, L**

*NECC Opponent

Record: 12-15

+Great Dane/Ramada Inn Classic (Albany, N.Y.)
**NECC Tournament - Quarterfinals

Coach: Richard Sauers

1995-96

Captain(s): Rich Dormer				
Nov. 21	at Keuka	89-75, W		
Nov. 28	Plattsburgh	71-60, W		
Dec. 2	New Haven*	74-62, W		
Dec. 3	So. Connecticut State*	81-75, W		
Dec. 9	at MassLowell*	79-69, L		
Dec. 10	at New Hampshire Coll.*	87-66, L		
Dec. 30	Hilbert	101-49, W+		
Dec. 31	Stonehill	69-62, L+		
Jan. 6	Bridgeport* (2OT)	78-73, W		
Jan. 7	Sacred Heart*	80-78, L		
Jan. 10	at So. Connecticut State*	86-62, L		
Jan. 13	at Franklin Pierce*	76-54, L		
Jan. 14	at Keene State*	95-78, W		
Jan. 17	at Stony Brook*	76-67, W		
Jan 20	New Hampshire Coll.*	71-59, L		
Jan. 21	MassLowell*	68-66, W		
Jan. 24	at LeMoyne*	70-64, L		
Jan. 27	Old Westbury	67-63, L		
Feb. 3		95-72, W		
Feb. 4		61-59, W		
Feb. 7	LeMoyne*	67-66, L		

Feb. 27 at LeMoyne (OT)

76-73, L**

*NECC Opponent

+Great Dane/Ramada Inn Classic (Albany, N.Y.)
**NECC Tournament - Quarterfinals

MEN'S BASKETBALL

1994-95

Record: 18-8

Coach: Richard Sauers Captain(s): Ted Hotaling

,	Nov. 18	Union	79-68, W+
,	Nov. 19	Skidmore	84-78, L+
,	Nov. 22	at Binghamton	76-60, W
	Nov. 30		67-54, W
Ν	Dec. 2	Johnson & Wales	80-50, W*
•	Dec. 3	Staten Island	73-56, L*
,	Dec. 10	Potsdam	78-70, W
+	Dec. 14	at Union	88-66, L
-	Dec. 29	Hunter	84-82, L#
,	Dec. 30	Johnson State	70-64, W#
Ν	Jan. 10	Ithaca	76-69, W
	Jan. 17	at Rensselaer	81-69, W
,	Jan. 21	Cortland	87-80, W
	Jan. 24	at Plattsburgh	87-85, L
,	Jan. 26	Mount St. Mary	78-56, W
	Jan. 31	Oneonta State (3OT)	91-86, W
	Feb. 7	at North Adams State	78-62, W
Ν	Feb. 9	Keuka	64-60, W
1	Feb. 11	at Elmira (OT)	91-89, W
,	Feb. 14	at Hartwick	73-59, L
	Feb. 16	at Skidmore	78-66, W
,	Feb. 18	Southern Vermont	78-55, W
,	Feb. 21	at St. John Fisher	89-82, L
,	Feb. 25	Stony Brook	62-50, W
	Mar. 2	at St. John Fisher	92-84, W*
*	Mar. 4	Geneseo	71-70, L**

+Capital District Tournament (Albany, N.Y.) *Great Dane Tournament (Albany, N.Y.) #WCSU Holiday Hoopla (Danbury, Conn.)

NCAA Tournament - First Round (Rochester, N.Y.) *NCAA Tournament - Second Round (Albany, N.Y.)

1993-94

Record: 25-3 Coach: Richard Sauers

		(s): Jason Graber	
	Nov. 19	Rensselaer	90-53, W+
	Nov. 20	at Union	74-66, W+
	Nov. 23	B Binghamton	78-61, L
	Nov. 30	at Castleton State	80-62, W
+	Dec. 4	l Union	68-66, W*
+	Dec. 7	7 at Ithaca	64-63, W
	Dec. 12	2 Buffalo State	62-61, W
	Dec. 29) Widener	83-65, W#
	Dec. 30	at Staten Island	80-74, W#
	Jan.	7 St. Lawrence	84-35, W
	Jan. 10	at Cortland	62-61, W
	Jan. 13	3 at Upsala	76-74, W
	Jan. 14	4 at Stony Brook	53-45, W
	Jan. 18	B Rensselaer	76-60, W
	Jan. 20) Hamilton	67-62, W
	Jan. 2	5 Plattsburgh	86-62, W
	Jan. 29		79-55, W
	Feb. 3		74-40, W
	Feb. 5		77-55, W
	Feb. 8		86-79, L
	Feb. 12	(-)	93-88, W
	Feb. 15		71-56, W
	Feb. 19		74-64, W
	Feb. 23		81-60, W
	Feb. 26	S Skidmore	86-75, W





at Southern Vermont

70-68, L

97-89, L

68-61, L

65-63, L

79-65, W

Feb. 10 at Sacred Heart*

Feb. 11 at Bridgeport*

Feb. 17 at New Haven*

Feb. 18 Stony Brook*

Feb. 14

Mar.	5	St. John Fisher	84-72, W**
Mar.	11	Richard Stockton	60-54, W**
Mar.	12	New York U.	84-72, W** 60-54, W** 67-65, L**

*Capital District Tournament (Schenectady, N.Y.) +ECAC Challenge (Knickerbocker Arena) #Dolphin Holiday Tournament (Staten Island, N.Y.) **NCAA Tournament (RACC, Albany, N.Y.)

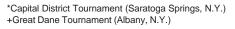
1992-93

Record: **15-10**

Coach: Richard Sauers

Captain(s): Jason Graber, Garry Murray

Nov. 20 Nov. 21 Nov. 24 Dec. 2 Dec. 4 Dec. 5 Dec. 8 Dec. 10 Dec. 12 Jan. 4 Jan. 6 Jan. 9 Jan. 16 Jan. 21 Jan. 23	Green Mountain Western Connecticut Ithaca at Hamilton (OT) Upsala at Plattsburgh at Buffalo State at Old Westbury Oneonta State at Union Cortland	68-52, W+ 84-70, W+ 61-55, L 76-55, W 59-57, W* 54-53, W* 62-54, L 85-84, L 92-66, W 90-77, L 69-44, L 95-77, W 68-53, W 69-61, L 79-72, L 78-70, W
	'	
	· ·	,
		,
		,
		,
Jan. 30	Mount St. Mary	78-70, W
Feb. 2	Utica Tech	72-50, W
Feb. 4	at North Adams State	56-51, W
Feb. 6	Stony Brook	61-48, W
Feb. 10	at Skidmore	62-60, L
Feb. 13		87-68, L
Feb. 17		65-56, L
Feb. 20		48-44, W
Feb. 24		77-69, W
Feb. 27	at Rensselaer	65-60, W



1991-92

Record: **21-7**Coach: **Richard Sauers**

Captain(s): Jeff Farnsworth, Ed Feller

Nov. 22	Union	72-57, W*
Nov. 23	at Rensselaer	80-60, L*
Nov. 26	Binghamton (OT)	83-77, W
Nov. 30	Allegheny	86-78, L+
Dec. 1	St. Lawrence	63-61, L+
Dec. 4	Castleton State	75-61, W
Dec. 7	at Alfred	84-68, W
Dec. 9	Southern Maine	82-69, W
Dec. 11	Hamilton	73-71, L
Dec. 14	at Ithaca	69-61, L
Jan. 4	Montclair State	69-56, W
Jan. 8	at Oneonta State	91-62, W
Jan. 11	Buffalo State (OT)	71-67, L
Jan. 15	Alfred	72-68, W
Jan. 23	Union	65-43, W
Jan. 25	at Cortland	65-59, W
Jan. 28	Plattsburgh (OT)	79-76, W
Feb. 1	at Potsdam	73-69, W
Feb. 4	at Eastern Conn. (OT)	83-78, W
Feb. 6	North Adams State	76-52, W
Feb. 8	at Stony Brook	79-51, W
Feb. 12	Skidmore	81-68, W
Feb. 15	Old Westbury	102-66, W
Feb. 18	Hartwick	65-57, W
Feb. 22	at Upsala	101-66, W
Feb. 29	Rensselaer	90-76, W



Will Brand (1998-2002) totaled 1,405 points and 688 rebounds during his four-year career.

Mar.	5	at New York U.	72-66, W**
Mar.	7	at Rochester	75-49, L**

*Capital District Tournament (Troy, N.Y.) +Chuck Resler Tournament (Rochester, N.Y.) **NCAATournament

1990-91

Record: 14-12
Coach: Richard Sauers
Captain(s): Michael Shene

Nov.	16	Rensselaer	74-73,	L*
Nov.	17	Skidmore	94-59,	W*
Dec.	1	at Binghamton	78-69,	W
Dec.	5	at Hamilton	79-63,	L
Dec.	8	Western Connecticut	79-69,	W#
Dec.	9	at Alfred (OT)	73-64,	L#
Dec.	12	at Buffalo	60-56,	L
Dec.	15	Plymouth State	82-67,	W
Dec.	28	Old Westbury	71-55,	W+
Dec.	29	Green Mountain	82-75,	W+
Jan.	3	at Montclair State	70-68,	L
Jan.	5	at North Adams State	64-62,	W
Jan.	9	Oneonta State	65-63,	L
Jan.	12	at Buffalo State (2OT)	76-70,	L
Jan.	15	at Union	70-59,	L
Jan.	19	Cortland	84-74,	W
Jan.	22	at Plattsburgh	81-68,	W
Jan.	26	Potsdam (2OT)	65-69,	W
Jan.	28	at Plymouth State	72-69,	L
Jan.	31	at Old Westbury	78-74,	W
Feb.	2	Stony Brook	81-75,	L
Feb.	5	E. Connecticut St. (OT)	52-50,	W
Feb.	9	Ithaca	87-80,	L
Feb.	10	at Hartwick	79-59,	L
Feb.	13	at Skidmore	62-52,	W
Feb.	23	at Rensselaer	78-73,	W
*Cani	tal Die	strict Tournament (Albany, N.Y.	`\	

*Capital District Tournament (Albany, N.Y.) #Alfred (N.Y.) Tournament

+Great Dane Tournament (Albany, N.Y.)

1989-90

/ Record: **20-9**

Coach: Richard Sauers

SEASON-BY-SEASON

Captain(s):	Stephen Mulderry,	
	Stephen Sauers	

Nov. 17	Norwich	68-43, W+
Nov. 18	Alfred	77-66, L+
Nov. 26	Skidmore	71-65, L*
Nov. 27	at Union	60-58, L*
Dec. 1	at Oneonta State	73-49, W
Dec. 2	Binghamton	90-75, W
Dec. 6	Hamilton	88-67, W
Dec. 9	at St. Lawrence	89-75, W
Dec. 12	Green Mountain	70-56, W
Dec. 28	Scranton (OT)	91-85, W#
Dec. 29	Jersey City State (OT)	93-91, W#
Jan. 4	Montclair State	76-66, W
Jan. 10	SUNY-New Paltz	85-69, W
Jan. 12	Buffalo State	61-60, L
Jan. 16	Union	82-74, W
Jan. 21	at Cortland (OT)	99-95, L
Jan. 23	Plattsburgh	80-68, W
Jan. 27	at Potsdam	56-55, L
Jan. 30	at Ithaca	79-65, W
Feb. 3	at Stony Brook	85-75, W
Feb. 6	at E. Connecticut State	74-62, W
Feb. 10	Hartwick	70-66, W
Feb. 14	Skidmore	71-63, W
Feb. 17	at Catholic	72-67, W
Feb. 19	at Marymount	84-59, W
Feb. 24	Rensselaer (OT)	73-70, L
Mar. 3	at Potsdam	85-75, W**
Mar. 9		69-66, L**
Mar. 10	SE Massachusetts	93-90, L**

*Great Dane Tournament (Albany, N.Y.) +Capital District Tournament (Schenectady, N.Y.) #Staten Island Tournament (Staten Island, N.Y.) **NCAA Tournament

1988-89

Record: 20-8
Coach: Richard Sauers

Cantain(s): Stephen Jermyn Morrison Teague

	Captain(s)	: Stephen Jermyn, Morris	son Teague
	Nov. 18	Westfield	79-71, W+
Ł	Nov. 19	Staten Island	74-73, L+
	Nov. 27	Union	74-62, W*
	Nov. 28	Rensselaer	76-74, W*
	Dec. 3	at Hartwick	92-63, L
-	Dec. 8	at Hamilton	76-59, L
-	Dec. 10	St. Lawrence	77-72, W
	Dec. 12	Old Westbury	84-75, W
	Jan. 7	E. Connecticut St.	76-60, W
	Jan. 9	Catholic	73-63, W
	Jan. 12	at Montclair State	67-64, W
	Jan. 14	at Buffalo State	76-63, L
	Jan. 17	at Union	61-53, W
	Jan. 21		72-70, W
	Jan. 23	Plattsburgh	71-61, W
	Jan. 26	at Skidmore	79-58, W
	Jan. 28	at Binghamton	78-75, L
	Feb. 1	Oneonta State	75-68, W
	Feb. 6	J	76-73, L
	Feb. 8		75-72, W
	Feb. 13		86-72, W
	Feb. 15	3	105-90, W
		Potsdam	67-63, W
	Feb. 21	` '	61-57, L
	Feb. 25		105-79, L
	Mar. 4		74-60, W**
	Mar. 8		85-75, W**
	Mar. 11	Geneseo	83-76, W**
		ne Tournament (Albany, N.Y.)	NAME OF THE PERSON OF THE PERS
		strict Tournament (Saratoga Spantate N.V. Tournament (Alban	
	ECAC U	ostate N.Y. Tournament (Alban	y, IN. T.)





SEASON-BY-SEA	12	THE RESIDENCE OF THE PARTY OF T	A CONTRACTOR OF THE PARTY OF TH				
1987-88		1985-86		++SUNYAC Tournament (Albany, N.Y.)			
Record: 16-10		Record: 18-9		**NCAA Northeast Regional (Worcester, Mass.)			
Coach: Barry Cavanaugh		Coach: Richard Sauers		1000.01			
Captain(s): Brett Axelrod, John	Carmello	Captain(s): Doug Kilmer, Bria	ın Kauppila	1983-84			
Nav. 04 Helen	00.07.1	Dec. 4 December	74.00 \\	Record: 14-11			
Nov. 21 Union	86-67, L+	Dec. 1 Rensselaer	,	Coach: Richard Sauers			
Nov. 22 Skidmore Dec. 2 at SUNY-New Paltz	67-60, W+ 85-68, W	Dec. 2 at Union Dec. 4 at Cortland	81-76, W+	Captain(s): Wilson Thomas			
Dec. 5 at St. Lawrence	89-87, W	Dec. 7 at Plattsburgh	98-70, W 72-65, W	Nov. 18 CCNY	99-65, W+		
Dec. 7 Rensselaer (OT)	102-98, L	Dec. 9 SUNY-New Paltz	86-78, W	Nov. 19 Union	60-53, W+		
Dec. 9 Hartwick	86-81, L	Dec. 11 Skidmore	79-60, W	Nov. 22 Hartwick	74-51, L		
Dec. 11 Hamilton	77-75, W	Dec. 14 Hartwick (OT)	56-54, L	Dec. 3 at Stony Brook	70-68, W		
Dec. 14 at Old Westbury	80-79, W	Jan. 3 Muhlenberg	72-71, L*	Dec. 7 Oneonta State	63-54, W		
Dec. 29 Widener	64-63, W*	Jan. 4 Buffalo State	69-61, L*	Dec. 10 Cortland	84-55, W		
Dec. 30 at Staten Island	95-82, W*	Jan. 7 Rensselaer	78-60, W	Dec. 13 at Hunter Dec. 29 John Jay	73-71, L 80-63, W*		
Jan. 11 at Catholic	80-69, L	Jan. 10 at Hunter	78-75, W	Dec. 30 Buffalo State	77-72, W*		
Jan. 16 at Oneonta State (OT) Jan. 20 Montclair State	73-66, W 89-60, W	Jan. 11 at Staten Island Jan. 15 Hamilton	78-68, W 72-68, L	Jan. 3 at Montclair State	75-66, L		
Jan. 23 at Potsdam	102-83, L	Jan. 18 at Oneonta State	77-68, W	Jan. 4 at King's, Pa. (OT)	60-59, L		
Jan. 25 at Plattsburgh	77-76, L	Jan. 22 at Binghamton	69-65, W	Jan. 11 Union	80-72, W		
Jan. 28 Skidmore	81-69, W	Jan. 25 at Potsdam	69-51, L	Jan. 14 at Staten Island	63-57, L		
Jan. 30 Binghamton	86-81, L	Jan. 29 Cortland	81-49, W	Jan. 17 at Binghamton (OT)	62-60, W		
Feb. 3 Union (2OT)	75-73, W	Feb. 1 Plattsburgh	67-58, W	Jan. 21 at Ithaca	67-60, W		
Feb. 6 at Stony Brook	75-66, W	Feb. 5 Union	77-58, W	Jan. 25 Rensselaer	62-61, L		
Feb. 10 at Oneonta State	77-71, W	Feb. 8 Oneonta State	90-62, W	Jan. 28 at Potsdam Feb. 1 at Plattsburgh	81-68, L 81-77, L		
Feb. 13 at Binghamton	82-79, W	Feb. 10 at Ithaca	62-61, L	Feb. 4 Binghamton	65-55, L		
Feb. 16 Buffalo State Feb. 20 Potsdam	87-75, L 70-68, L	Feb. 12 Binghamton Feb. 15 Potsdam	79-75, W 75-62, L	Feb. 8 Plattsburgh	51-44, W		
Feb. 23 at Ithaca	64-56, L	Feb. 18 at SUNY-New Paltz	88-76, W	Feb. 10 Potsdam (OT)	62-56, W		
Feb. 27 Trinity	101-83, W		66-64, L#	Feb. 15 at Oneonta State	66-58, L		
Mar. 1 Wesleyan	100-84, W		98-58, W**	Feb. 18 at Cortland	84-71, W		
		Mar. 2 Binghamton	62-61, L**	Feb. 21 Hamilton	65-58, W		
+Capital District Tournament (Troy, N.Y	,	0 11 15 11 17	(L NIXA	Feb. 23 at Binghamton	46-44, L**		
*Staten Island Tournament (Staten Isla	iiu, iv. i .)	+Capital District Tournament (Schene *Great Dane Classic	ectady, N.Y.)	+Capital District Tournament (Albany, N	I.Y.)		
1986-87		#SUNYAC Playoffs (Buffalo, NY)		*Great Dane Classic (Albany, N.Y.)			
Record: 21-7		**ECAC Upstate New York Tournament	(Albany, N.Y.)	**ECAC Upstate N.Y. Tournament (Bing	gnamton, N.Y.)		
Occasion Biological Occasion		1001.00		1002.02			
Coach: Richard Sauers				1907-03			
Coach: Richard Sauers Captain(s): Mike Cinque, Adam	Ursprung	1984-85		1982-83 Record: 17-10			
Captain(s): Mike Cinque, Adam		Record: 22-6		Record: 17-10 Coach: Richard Sauers			
Captain(s): Mike Cinque, Adam Nov. 22 at Salem State	90-80, W+	Record: 22-6 Coach: Richard Sauers	Croutier	Record: 17-10			
Captain(s): Mike Cinque, Adam	90-80, W+ 84-79, L+ 89-64, W*	Record: 22-6 Coach: Richard Sauers Captain(s): David Adam, Dan		Record: 17-10 Coach: Richard Sauers Captain(s): John Dieckelman	62.57 W.		
Captain(s): Mike Cinque, Adam Nov. 22 at Salem State Nov. 23 Nazareth Nov. 30 Skidmore Dec. 1 Rensselaer (OT)	90-80, W+ 84-79, L+	Record: 22-6 Coach: Richard Sauers Captain(s): David Adam, Dan Nov. 24 Union	70-61 W+	Record: 17-10 Coach: Richard Sauers Captain(s): John Dieckelman Nov. 19 Rensselaer	62-57, W+		
Captain(s): Mike Cinque, Adam Nov. 22 at Salem State Nov. 23 Nazareth Nov. 30 Skidmore Dec. 1 Rensselaer (OT) Dec. 3 SUNY-New Paltz	90-80, W+ 84-79, L+ 89-64, W* 77-75, W* 101-77, W	Record: 22-6 Coach: Richard Sauers Captain(s): David Adam, Dan Nov. 24 Union Nov. 25 York	70-61, W+	Record: 17-10 Coach: Richard Sauers Captain(s): John Dieckelman Nov. 19 Rensselaer Nov. 20 at Union (3OT)	79-74, L+		
Captain(s): Mike Cinque, Adam Nov. 22 at Salem State Nov. 23 Nazareth Nov. 30 Skidmore Dec. 1 Rensselaer (OT) Dec. 3 SUNY-New Paltz Dec. 6 at Cortland	90-80, W+ 84-79, L+ 89-64, W* 77-75, W* 101-77, W 71-69, W	Record: 22-6 Coach: Richard Sauers Captain(s): David Adam, Dan Nov. 24 Union Nov. 25 York Nov. 28 Ithaca	70-61, W+ 102-67, W 86-65, W	Record: 17-10 Coach: Richard Sauers Captain(s): John Dieckelman Nov. 19 Rensselaer			
Captain(s): Mike Cinque, Adam Nov. 22 at Salem State Nov. 23 Nazareth Nov. 30 Skidmore Dec. 1 Rensselaer (OT) Dec. 3 SUNY-New Paltz Dec. 6 at Cortland Dec. 9 at Binghamton	90-80, W+ 84-79, L+ 89-64, W* 77-75, W* 101-77, W 71-69, W 87-77, W	Record: 22-6 Coach: Richard Sauers Captain(s): David Adam, Dan Nov. 24 Union Nov. 25 York Nov. 28 Ithaca Dec. 1 Stony Brook	70-61, W+	Record: 17-10 Coach: Richard Sauers Captain(s): John Dieckelman Nov. 19 Rensselaer Nov. 20 at Union (3OT) Nov. 23 King's, Pa.	79-74, L+ 93-78, W		
Captain(s): Mike Cinque, Adam Nov. 22 at Salem State Nov. 23 Nazareth Nov. 30 Skidmore Dec. 1 Rensselaer (OT) Dec. 3 SUNY-New Paltz Dec. 6 at Cortland Dec. 9 at Binghamton Dec. 11 Ithaca	90-80, W+ 84-79, L+ 89-64, W* 77-75, W* 101-77, W 71-69, W 87-77, W 71-62, W	Record: 22-6 Coach: Richard Sauers Captain(s): David Adam, Dan Nov. 24 Union Nov. 25 York Nov. 28 Ithaca	70-61, W+ 102-67, W 86-65, W 75-60, W	Record: 17-10 Coach: Richard Sauers Captain(s): John Dieckelman Nov. 19 Rensselaer Nov. 20 at Union (3OT) Nov. 23 King's, Pa. Dec. 1 at Plattsburgh Dec. 4 Middlebury Dec. 5 at Ithaca	79-74, L+ 93-78, W 87-67, W 86-53, W# 75-60, W#		
Captain(s): Mike Cinque, Adam Nov. 22 at Salem State Nov. 23 Nazareth Nov. 30 Skidmore Dec. 1 Rensselaer (OT) Dec. 3 SUNY-New Paltz Dec. 6 at Cortland Dec. 9 at Binghamton Dec. 11 Ithaca Dec. 13 at Hartwick (OT)	90-80, W+ 84-79, L+ 89-64, W* 77-75, W* 101-77, W 71-69, W 87-77, W	Record: 22-6 Coach: Richard Sauers Captain(s): David Adam, Dan Nov. 24 Union Nov. 25 York Nov. 28 Ithaca Dec. 1 Stony Brook Dec. 5 Cortland	70-61, W+ 102-67, W 86-65, W 75-60, W 74-59, W	Record: 17-10 Coach: Richard Sauers Captain(s): John Dieckelman Nov. 19 Rensselaer Nov. 20 at Union (3OT) Nov. 23 King's, Pa. Dec. 1 at Plattsburgh Dec. 4 Middlebury Dec. 5 at Ithaca Dec. 8 Oneonta State	79-74, L+ 93-78, W 87-67, W 86-53, W# 75-60, W# 62-50, W		
Captain(s): Mike Cinque, Adam Nov. 22 at Salem State Nov. 23 Nazareth Nov. 30 Skidmore Dec. 1 Rensselaer (OT) Dec. 3 SUNY-New Paltz Dec. 6 at Cortland Dec. 9 at Binghamton Dec. 11 Ithaca Dec. 13 at Hartwick (OT)	90-80, W+ 84-79, L+ 89-64, W* 77-75, W* 101-77, W 71-69, W 87-77, W 71-62, W 77-72, W	Record: 22-6 Coach: Richard Sauers Captain(s): David Adam, Dan Nov. 24 Union Nov. 25 York Nov. 28 Ithaca Dec. 1 Stony Brook Dec. 5 Cortland Dec. 8 at Plattsburgh Dec. 10 Hunter Dec. 12 at Rensselaer	70-61, W+ 102-67, W 86-65, W 75-60, W 74-59, W 75-57, W 87-54, W 74-60, W	Record: 17-10 Coach: Richard Sauers Captain(s): John Dieckelman Nov. 19 Rensselaer Nov. 20 at Union (3OT) Nov. 23 King's, Pa. Dec. 1 at Plattsburgh Dec. 4 Middlebury Dec. 5 at Ithaca Dec. 8 Oneonta State Dec. 11 Potsdam	79-74, L+ 93-78, W 87-67, W 86-53, W# 75-60, W# 62-50, W 79-66, W		
Captain(s): Mike Cinque, Adam Nov. 22 at Salem State Nov. 23 Nazareth Nov. 30 Skidmore Dec. 1 Rensselaer (OT) Dec. 3 SUNY-New Paltz Dec. 6 at Cortland Dec. 9 at Binghamton Dec. 11 Ithaca Dec. 13 at Hartwick (OT) Jan. 2 Westfield	90-80, W+ 84-79, L+ 89-64, W* 77-75, W* 101-77, W 71-69, W 87-77, W 71-62, W 77-72, W 80-73, W#	Record: 22-6 Coach: Richard Sauers Captain(s): David Adam, Dan Nov. 24 Union Nov. 25 York Nov. 28 Ithaca Dec. 1 Stony Brook Dec. 5 Cortland Dec. 8 at Plattsburgh Dec. 10 Hunter Dec. 12 at Rensselaer Dec. 15 at Hartwick	70-61, W+ 102-67, W 86-65, W 75-60, W 74-59, W 75-57, W 87-54, W 74-60, W 67-49, L	Record: 17-10 Coach: Richard Sauers Captain(s): John Dieckelman Nov. 19 Rensselaer Nov. 20 at Union (3OT) Nov. 23 King's, Pa. Dec. 1 at Plattsburgh Dec. 4 Middlebury Dec. 5 at Ithaca Dec. 8 Oneonta State Dec. 19 St. Lawrence	79-74, L+ 93-78, W 87-67, W 86-53, W# 75-60, W# 62-50, W 79-66, W 71-63, W*		
Captain(s): Mike Cinque, Adam Nov. 22 at Salem State Nov. 23 Nazareth Nov. 30 Skidmore Dec. 1 Rensselaer (OT) Dec. 3 SUNY-New Paltz Dec. 6 at Cortland Dec. 9 at Binghamton Dec. 11 Ithaca Dec. 13 at Hartwick (OT) Jan. 2 Westfield Jan. 3 St. Anselm Jan. 6 at Rensselaer Jan. 10 Staten Island	90-80, W+ 84-79, L+ 89-64, W* 77-75, W* 101-77, W 71-69, W 87-77, W 71-62, W 77-72, W 80-73, W# 79-55, L# 86-76, W 69-54, L	Record: 22-6 Coach: Richard Sauers Captain(s): David Adam, Dan Nov. 24 Union Nov. 25 York Nov. 28 Ithaca Dec. 1 Stony Brook Dec. 5 Cortland Dec. 8 at Plattsburgh Dec. 10 Hunter Dec. 12 at Rensselaer Dec. 15 at Hartwick Jan. 4 Jersey City State	70-61, W+ 102-67, W 86-65, W 75-60, W 74-59, W 75-57, W 87-54, W 74-60, W 67-49, L 83-81, L#	Record: 17-10 Coach: Richard Sauers Captain(s): John Dieckelman Nov. 19 Rensselaer Nov. 20 at Union (3OT) Nov. 23 King's, Pa. Dec. 1 at Plattsburgh Dec. 4 Middlebury Dec. 5 at Ithaca Dec. 8 Oneonta State Dec. 11 Potsdam Dec. 29 St. Lawrence Dec. 30 Scranton	79-74, L+ 93-78, W 87-67, W 86-53, W# 75-60, W# 62-50, W 79-66, W 71-63, W* 73-63, L*		
Captain(s): Mike Cinque, Adam Nov. 22 at Salem State Nov. 23 Nazareth Nov. 30 Skidmore Dec. 1 Rensselaer (OT) Dec. 3 SUNY-New Paltz Dec. 6 at Cortland Dec. 9 at Binghamton Dec. 11 Ithaca Dec. 13 at Hartwick (OT) Jan. 2 Westfield Jan. 3 St. Anselm Jan. 6 at Rensselaer Jan. 10 Staten Island Jan. 14 at Hamilton (OT)	90-80, W+ 84-79, L+ 89-64, W* 77-75, W* 101-77, W 71-69, W 87-77, W 77-62, W 80-73, W# 79-55, L# 86-76, W 69-54, L 82-80, W	Record: 22-6 Coach: Richard Sauers Captain(s): David Adam, Dan Nov. 24 Union Nov. 25 York Nov. 28 Ithaca Dec. 1 Stony Brook Dec. 5 Cortland Dec. 8 at Plattsburgh Dec. 10 Hunter Dec. 12 at Rensselaer Dec. 15 at Hartwick Jan. 4 Jersey City State Jan. 5 Buffalo	70-61, W+ 102-67, W 86-65, W 75-60, W 74-59, W 75-57, W 87-54, W 74-60, W 67-49, L 83-81, L# 82-64, W#	Record: 17-10 Coach: Richard Sauers Captain(s): John Dieckelman Nov. 19 Rensselaer Nov. 20 at Union (3OT) Nov. 23 King's, Pa. Dec. 1 at Plattsburgh Dec. 4 Middlebury Dec. 5 at Ithaca Dec. 8 Oneonta State Dec. 11 Potsdam Dec. 29 St. Lawrence Dec. 30 Scranton	79-74, L+ 93-78, W 87-67, W 86-53, W# 75-60, W# 62-50, W 79-66, W 71-63, W*		
Captain(s): Mike Cinque, Adam Nov. 22 at Salem State Nov. 23 Nazareth Nov. 30 Skidmore Dec. 1 Rensselaer (OT) Dec. 3 SUNY-New Paltz Dec. 6 at Cortland Dec. 9 at Binghamton Dec. 11 Ithaca Dec. 13 at Hartwick (OT) Jan. 2 Westfield Jan. 3 St. Anselm Jan. 6 at Rensselaer Jan. 10 Staten Island Jan. 14 at Hamilton (OT) Jan. 17 at Oneonta State	90-80, W+ 84-79, L+ 89-64, W* 77-75, W* 101-77, W 71-69, W 87-77, W 77-62, W 80-73, W# 79-55, L# 86-76, W 69-54, L 82-80, W 65-64, L	Record: 22-6 Coach: Richard Sauers Captain(s): David Adam, Dan Nov. 24 Union Nov. 25 York Nov. 28 Ithaca Dec. 1 Stony Brook Dec. 5 Cortland Dec. 8 at Plattsburgh Dec. 10 Hunter Dec. 12 at Rensselaer Dec. 15 at Hartwick Jan. 4 Jersey City State Jan. 5 Buffalo Jan. 12 Staten Island	70-61, W+ 102-67, W 86-65, W 75-60, W 74-59, W 75-57, W 87-54, W 74-60, W 67-49, L 83-81, L# 82-64, W# 93-77, W	Record: 17-10 Coach: Richard Sauers Captain(s): John Dieckelman Nov. 19 Rensselaer Nov. 20 at Union (3OT) Nov. 23 King's, Pa. Dec. 1 at Plattsburgh Dec. 5 at Ithaca Dec. 8 Oneonta State Dec. 11 Potsdam Dec. 29 St. Lawrence Dec. 30 Scranton Jan. 5 at Hamilton	79-74, L+ 93-78, W 87-67, W 86-53, W# 75-60, W# 62-50, W 79-66, W 71-63, W* 73-63, L* 69-53, L		
Captain(s): Mike Cinque, Adam Nov. 22 at Salem State Nov. 23 Nazareth Nov. 30 Skidmore Dec. 1 Rensselaer (OT) Dec. 3 SUNY-New Paltz Dec. 6 at Cortland Dec. 9 at Binghamton Dec. 11 Ithaca Dec. 13 at Hartwick (OT) Jan. 2 Westfield Jan. 3 St. Anselm Jan. 6 at Rensselaer Jan. 10 Staten Island Jan. 14 at Hamilton (OT) Jan. 17 at Oneonta State Jan. 22 at Plattsburgh	90-80, W+ 84-79, L+ 89-64, W* 77-75, W* 101-77, W 71-69, W 87-77, W 77-62, W 80-73, W# 79-55, L# 86-76, W 69-54, L 82-80, W 65-64, L 93-89, W	Record: 22-6 Coach: Richard Sauers Captain(s): David Adam, Dan Nov. 24 Union Nov. 25 York Nov. 28 Ithaca Dec. 1 Stony Brook Dec. 5 Cortland Dec. 8 at Plattsburgh Dec. 10 Hunter Dec. 12 at Rensselaer Dec. 15 at Hartwick Jan. 4 Jersey City State Jan. 5 Buffalo Jan. 12 Staten Island Jan. 15 Montclair State	70-61, W+ 102-67, W 86-65, W 75-60, W 74-59, W 75-57, W 87-54, W 74-60, W 67-49, L 83-81, L# 82-64, W#	Record: 17-10 Coach: Richard Sauers Captain(s): John Dieckelman Nov. 19 Rensselaer Nov. 20 at Union (3OT) Nov. 23 King's, Pa. Dec. 1 at Plattsburgh Dec. 5 at Ithaca Dec. 8 Oneonta State Dec. 11 Potsdam Dec. 29 St. Lawrence Dec. 30 Scranton Jan. 5 at Hamilton Jan. 8 at Hartwick	79-74, L+ 93-78, W 87-67, W 86-53, W# 75-60, W# 62-50, W 79-66, W 71-63, W* 73-63, L* 69-53, L 66-47, L		
Captain(s): Mike Cinque, Adam Nov. 22 at Salem State Nov. 23 Nazareth Nov. 30 Skidmore Dec. 1 Rensselaer (OT) Dec. 3 SUNY-New Paltz Dec. 6 at Cortland Dec. 9 at Binghamton Dec. 11 Ithaca Dec. 13 at Hartwick (OT) Jan. 2 Westfield Jan. 3 St. Anselm Jan. 6 at Rensselaer Jan. 10 Staten Island Jan. 14 at Hamilton (OT) Jan. 17 at Oneonta State Jan. 22 at Plattsburgh Jan. 24 at Potsdam	90-80, W+ 84-79, L+ 89-64, W* 77-75, W* 101-77, W 71-69, W 87-77, W 71-62, W 77-72, W 80-73, W# 79-55, L# 86-76, W 69-54, L 82-80, W 65-64, L 93-89, W 75-69, L	Record: 22-6 Coach: Richard Sauers Captain(s): David Adam, Dan Nov. 24 Union Nov. 25 York Nov. 28 Ithaca Dec. 1 Stony Brook Dec. 5 Cortland Dec. 8 at Plattsburgh Dec. 10 Hunter Dec. 12 at Rensselaer Dec. 15 at Hartwick Jan. 4 Jersey City State Jan. 5 Buffalo Jan. 12 Staten Island Jan. 15 Montclair State	70-61, W+ 102-67, W 86-65, W 75-60, W 74-59, W 75-57, W 87-54, W 74-60, W 67-49, L 83-81, L# 82-64, W# 93-77, W 80-54, W	Record: 17-10 Coach: Richard Sauers Captain(s): John Dieckelman Nov. 19 Rensselaer Nov. 20 at Union (3OT) Nov. 23 King's, Pa. Dec. 1 at Plattsburgh Dec. 4 Middlebury Dec. 5 at Ithaca Dec. 11 Potsdam Dec. 29 St. Lawrence Dec. 30 Scranton Jan. 5 at Hamilton Jan. 8 at Hartwick Jan. 12 Cortland Jan. 15 at Potsdam Jan. 15 at Potsdam Jan. 18 at Rensselaer	79-74, L+ 93-78, W 87-67, W 86-53, W# 75-60, W# 62-50, W 79-66, W 71-63, L* 69-53, L 66-47, L 94-74, W 73-65, L 57-55, W		
Captain(s): Mike Cinque, Adam Nov. 22 at Salem State Nov. 23 Nazareth Nov. 30 Skidmore Dec. 1 Rensselaer (OT) Dec. 3 SUNY-New Paltz Dec. 6 at Cortland Dec. 9 at Binghamton Dec. 11 Ithaca Dec. 13 at Hartwick (OT) Jan. 2 Westfield Jan. 3 St. Anselm Jan. 6 at Rensselaer Jan. 10 Staten Island Jan. 14 at Hamilton (OT) Jan. 17 at Oneonta State Jan. 22 at Plattsburgh	90-80, W+ 84-79, L+ 89-64, W* 77-75, W* 101-77, W 71-69, W 87-77, W 77-62, W 80-73, W# 79-55, L# 86-76, W 69-54, L 82-80, W 65-64, L 93-89, W	Record: 22-6 Coach: Richard Sauers Captain(s): David Adam, Dan Nov. 24 Union Nov. 25 York Nov. 28 Ithaca Dec. 1 Stony Brook Dec. 5 Cortland Dec. 8 at Plattsburgh Dec. 10 Hunter Dec. 12 at Rensselaer Dec. 15 at Hartwick Jan. 4 Jersey City State Jan. 5 Buffalo Jan. 12 Staten Island Jan. 15 Montclair State Jan. 19 at Oneonta State Jan. 23 at Binghamton Jan. 26 at Potsdam	70-61, W+ 102-67, W 86-65, W 75-60, W 74-59, W 75-57, W 87-54, W 74-60, W 67-49, L 83-81, L# 82-64, W# 93-77, W 80-54, W 79-65, W	Record: 17-10 Coach: Richard Sauers Captain(s): John Dieckelman Nov. 19 Rensselaer Nov. 20 at Union (3OT) Nov. 23 King's, Pa. Dec. 1 at Plattsburgh Dec. 4 Middlebury Dec. 5 at Ithaca Dec. 11 Potsdam Dec. 29 St. Lawrence Dec. 30 Scranton Jan. 5 at Hamilton Jan. 5 at Hamilton Jan. 8 at Hartwick Jan. 12 Cortland Jan. 15 at Potsdam Jan. 15 at Rensselaer Jan. 25 at Binghamton (OT)	79-74, L+ 93-78, W 87-67, W 86-53, W# 75-60, W# 62-50, W 71-63, W* 73-63, L* 69-53, L 66-47, L 94-74, W 73-65, L 57-55, W 78-76, L		
Captain(s): Mike Cinque, Adam Nov. 22 at Salem State Nov. 23 Nazareth Nov. 30 Skidmore Dec. 1 Rensselaer (OT) Dec. 3 SUNY-New Paltz Dec. 6 at Cortland Dec. 9 at Binghamton Dec. 11 Ithaca Dec. 13 at Hartwick (OT) Jan. 2 Westfield Jan. 3 St. Anselm Jan. 6 at Rensselaer Jan. 10 Staten Island Jan. 14 at Hamilton (OT) Jan. 17 at Oneonta State Jan. 22 at Plattsburgh Jan. 24 at Potsdam Jan. 28 Cortland	90-80, W+ 84-79, L+ 89-64, W* 77-75, W* 101-77, W 71-69, W 87-77, W 71-62, W 77-72, W 80-73, W# 79-55, L# 86-76, W 69-54, L 82-80, W 65-64, L 93-89, W 75-69, L 70-58, W	Record: 22-6 Coach: Richard Sauers Captain(s): David Adam, Dan Nov. 24 Union Nov. 25 York Nov. 28 Ithaca Dec. 1 Stony Brook Dec. 5 Cortland Dec. 8 at Plattsburgh Dec. 10 Hunter Dec. 12 at Rensselaer Dec. 15 at Hartwick Jan. 4 Jersey City State Jan. 5 Buffalo Jan. 12 Staten Island Jan. 15 Montclair State Jan. 19 at Oneonta State Jan. 23 at Binghamton Jan. 26 at Potsdam Jan. 30 at Cortland	70-61, W+ 102-67, W 86-65, W 75-60, W 74-59, W 75-57, W 87-54, W 74-60, W 67-49, L 83-81, L# 82-64, W# 93-77, W 80-54, W 79-65, W 62-61, W 75-65, L 78-65, W	Record: 17-10 Coach: Richard Sauers Captain(s): John Dieckelman Nov. 19 Rensselaer Nov. 20 at Union (3OT) Nov. 23 King's, Pa. Dec. 1 at Plattsburgh Dec. 4 Middlebury Dec. 5 at Ithaca Dec. 11 Potsdam Dec. 29 St. Lawrence Dec. 30 Scranton Jan. 5 at Hamilton Jan. 8 at Hartwick Jan. 12 Cortland Jan. 15 at Potsdam Jan. 15 at Potsdam Jan. 15 at Potsdam Jan. 15 at Rensselaer Jan. 25 at Binghamton (OT) Jan. 29 at Cortland	79-74, L+ 93-78, W 87-67, W 86-53, W# 75-60, W# 62-50, W 71-63, W* 73-63, L* 69-53, L 66-47, L 94-74, W 73-65, L 57-55, W 78-76, L 79-75, L		
Captain(s): Mike Cinque, Adam Nov. 22 at Salem State Nov. 23 Nazareth Nov. 30 Skidmore Dec. 1 Rensselaer (OT) Dec. 3 SUNY-New Paltz Dec. 6 at Cortland Dec. 9 at Binghamton Dec. 11 Ithaca Dec. 13 at Hartwick (OT) Jan. 2 Westfield Jan. 3 St. Anselm Jan. 6 at Rensselaer Jan. 10 Staten Island Jan. 14 at Hamilton (OT) Jan. 17 at Oneonta State Jan. 22 at Plattsburgh Jan. 28 Cortland Jan. 31 at Skidmore Feb. 4 at SUNY-New Paltz Feb. 10 Binghamton	90-80, W+ 84-79, L+ 89-64, W* 77-75, W* 101-77, W 71-69, W 87-77, W 71-62, W 77-72, W 80-73, W# 79-55, L# 86-76, W 69-54, L 93-89, W 75-69, L 70-58, W 97-55, W 86-74, W 96-85, W	Record: 22-6 Coach: Richard Sauers Captain(s): David Adam, Dan Nov. 24 Union Nov. 25 York Nov. 28 Ithaca Dec. 1 Stony Brook Dec. 5 Cortland Dec. 8 at Plattsburgh Dec. 10 Hunter Dec. 12 at Rensselaer Dec. 15 at Hartwick Jan. 4 Jersey City State Jan. 5 Buffalo Jan. 12 Staten Island Jan. 15 Montclair State Jan. 19 at Oneonta State Jan. 23 at Binghamton Jan. 26 at Potsdam Jan. 30 at Cortland Feb. 2 Plattsburgh	70-61, W+ 102-67, W 86-65, W 75-60, W 74-59, W 75-57, W 87-54, W 74-60, W 67-49, L 83-81, L# 82-64, W# 93-77, W 80-54, W 79-65, W 62-61, W 75-65, L 78-65, W 74-51, W	Record: 17-10 Coach: Richard Sauers Captain(s): John Dieckelman Nov. 19 Rensselaer Nov. 20 at Union (3OT) Nov. 23 King's, Pa. Dec. 1 at Plattsburgh Dec. 4 Middlebury Dec. 5 at Ithaca Dec. 11 Potsdam Dec. 29 St. Lawrence Dec. 30 Scranton Jan. 5 at Hamilton Jan. 8 at Hartwick Jan. 12 Cortland Jan. 15 at Potsdam Jan. 15 at Potsdam Jan. 15 at Potsdam Jan. 15 at Rensselaer Jan. 25 at Binghamton (OT) Jan. 29 at Cortland Feb. 1 Binghamton	79-74, L+ 93-78, W 87-67, W 86-53, W# 75-60, W# 62-50, W 71-63, W* 73-63, L* 69-53, L 66-47, L 94-74, W 73-65, L 57-55, W 78-76, L 79-75, L 70-44, W		
Captain(s): Mike Cinque, Adam Nov. 22 at Salem State Nov. 23 Nazareth Nov. 30 Skidmore Dec. 1 Rensselaer (OT) Dec. 3 SUNY-New Paltz Dec. 6 at Cortland Dec. 9 at Binghamton Dec. 11 Ithaca Dec. 13 at Hartwick (OT) Jan. 2 Westfield Jan. 3 St. Anselm Jan. 6 at Rensselaer Jan. 10 Staten Island Jan. 14 at Hamilton (OT) Jan. 17 at Oneonta State Jan. 22 at Plattsburgh Jan. 28 Cortland Jan. 31 at Skidmore Feb. 4 at SUNY-New Paltz Feb. 10 Binghamton Feb. 12 Oneonta State	90-80, W+ 84-79, L+ 89-64, W* 77-75, W* 101-77, W 71-69, W 87-77, W 71-62, W 77-72, W 80-73, W# 79-55, L# 86-76, W 69-54, L 82-80, W 65-64, L 93-89, W 75-69, L 70-58, W 97-55, W 86-74, W 96-85, W 73-52, W	Record: 22-6 Coach: Richard Sauers Captain(s): David Adam, Dan Nov. 24 Union Nov. 25 York Nov. 28 Ithaca Dec. 1 Stony Brook Dec. 5 Cortland Dec. 8 at Plattsburgh Dec. 10 Hunter Dec. 12 at Rensselaer Dec. 15 at Hartwick Jan. 4 Jersey City State Jan. 5 Buffalo Jan. 15 Montclair State Jan. 19 at Oneonta State Jan. 23 at Binghamton Jan. 26 at Potsdam Jan. 30 at Cortland Feb. 2 Plattsburgh Feb. 4 at Skidmore	70-61, W+ 102-67, W 86-65, W 75-60, W 74-59, W 75-57, W 87-54, W 74-60, W 67-49, L 83-81, L# 82-64, W# 93-77, W 80-54, W 79-65, W 62-61, W 75-65, L 78-65, W 74-51, W 74-65, W	Record: 17-10 Coach: Richard Sauers Captain(s): John Dieckelman Nov. 19 Rensselaer Nov. 20 at Union (3OT) Nov. 23 King's, Pa. Dec. 1 at Plattsburgh Dec. 4 Middlebury Dec. 5 at Ithaca Dec. 11 Potsdam Dec. 29 St. Lawrence Dec. 30 Scranton Jan. 5 at Hamilton Jan. 8 at Hartwick Jan. 12 Cortland Jan. 15 at Potsdam Jan. 15 at Potsdam Jan. 18 at Rensselaer Jan. 25 at Binghamton (OT) Jan. 29 at Cortland Feb. 1 Binghamton Feb. 5 Stony Brook	79-74, L+ 93-78, W 87-67, W 86-53, W# 75-60, W# 62-50, W 71-63, W* 73-63, L* 69-53, L 66-47, L 94-74, W 73-65, L 57-55, W 78-76, L 79-75, L 70-44, W 59-57, W		
Captain(s): Mike Cinque, Adam Nov. 22 at Salem State Nov. 23 Nazareth Nov. 30 Skidmore Dec. 1 Rensselaer (OT) Dec. 3 SUNY-New Paltz Dec. 6 at Cortland Dec. 9 at Binghamton Dec. 11 Ithaca Dec. 13 at Hartwick (OT) Jan. 2 Westfield Jan. 3 St. Anselm Jan. 6 at Rensselaer Jan. 10 Staten Island Jan. 14 at Hamilton (OT) Jan. 17 at Oneonta State Jan. 28 Cortland Jan. 28 Cortland Jan. 31 at Skidmore Feb. 4 at SUNY-New Paltz Feb. 10 Binghamton Feb. 12 Oneonta State Feb. 14 Union	90-80, W+ 84-79, L+ 89-64, W* 77-75, W* 101-77, W 71-69, W 87-77, W 71-62, W 77-72, W 80-73, W# 79-55, L# 86-76, W 69-54, L 82-80, W 65-64, L 93-89, W 75-69, L 70-58, W 97-55, W 86-74, W 96-85, W 73-52, W 76-72, W	Record: 22-6 Coach: Richard Sauers Captain(s): David Adam, Dan Nov. 24 Union Nov. 25 York Nov. 28 Ithaca Dec. 1 Stony Brook Dec. 5 Cortland Dec. 8 at Plattsburgh Dec. 10 Hunter Dec. 12 at Rensselaer Dec. 15 at Hartwick Jan. 4 Jersey City State Jan. 5 Buffalo Jan. 12 Staten Island Jan. 15 Montclair State Jan. 19 at Oneonta State Jan. 23 at Binghamton Jan. 26 at Potsdam Jan. 30 at Cortland Feb. 2 Plattsburgh Feb. 4 at Skidmore Feb. 6 at Union	70-61, W+ 102-67, W 86-65, W 75-60, W 74-59, W 75-57, W 87-54, W 74-60, W 67-49, L 83-81, L# 82-64, W# 93-77, W 80-54, W 79-65, W 62-61, W 75-65, L 78-65, W 74-51, W 74-65, W 63-60, W	Record: 17-10 Coach: Richard Sauers Captain(s): John Dieckelman Nov. 19 Rensselaer Nov. 20 at Union (3OT) Nov. 23 King's, Pa. Dec. 1 at Plattsburgh Dec. 4 Middlebury Dec. 5 at Ithaca Dec. 11 Potsdam Dec. 29 St. Lawrence Dec. 30 Scranton Jan. 5 at Hamilton Jan. 8 at Hartwick Jan. 12 Cortland Jan. 15 at Potsdam Jan. 15 at Potsdam Jan. 15 at Potsdam Jan. 15 at Rensselaer Jan. 25 at Binghamton (OT) Jan. 29 at Cortland Feb. 1 Binghamton	79-74, L+ 93-78, W 87-67, W 86-53, W# 75-60, W# 62-50, W 71-63, W* 73-63, L* 69-53, L 66-47, L 94-74, W 73-65, L 57-55, W 78-76, L 79-75, L 70-44, W		
Captain(s): Mike Cinque, Adam Nov. 22 at Salem State Nov. 23 Nazareth Nov. 30 Skidmore Dec. 1 Rensselaer (OT) Dec. 3 SUNY-New Paltz Dec. 6 at Cortland Dec. 9 at Binghamton Dec. 11 Ithaca Dec. 13 at Hartwick (OT) Jan. 2 Westfield Jan. 3 St. Anselm Jan. 6 at Rensselaer Jan. 10 Staten Island Jan. 14 at Hamilton (OT) Jan. 17 at Oneonta State Jan. 22 at Plattsburgh Jan. 24 at Potsdam Jan. 28 Cortland Jan. 31 at Skidmore Feb. 4 at SUNY-New Paltz Feb. 10 Binghamton Feb. 12 Oneonta State Feb. 14 Union Feb. 24 Plattsburgh	90-80, W+ 84-79, L+ 89-64, W* 77-75, W* 101-77, W 71-69, W 87-77, W 71-62, W 77-72, W 80-73, W# 79-55, L# 86-76, W 69-54, L 82-80, W 65-64, L 93-89, W 75-69, L 70-58, W 97-55, W 86-74, W 96-85, W 73-52, W 76-72, W 79-71, W	Record: 22-6 Coach: Richard Sauers Captain(s): David Adam, Dan Nov. 24 Union Nov. 25 York Nov. 28 Ithaca Dec. 1 Stony Brook Dec. 5 Cortland Dec. 8 at Plattsburgh Dec. 10 Hunter Dec. 12 at Rensselaer Dec. 15 at Hartwick Jan. 4 Jersey City State Jan. 5 Buffalo Jan. 12 Staten Island Jan. 15 Montclair State Jan. 19 at Oneonta State Jan. 23 at Binghamton Jan. 26 at Potsdam Jan. 30 at Cortland Feb. 2 Plattsburgh Feb. 4 at Skidmore Feb. 6 at Union Feb. 9 Oneonta State	70-61, W+ 102-67, W 86-65, W 75-60, W 74-59, W 75-57, W 87-54, W 74-60, W 67-49, L 83-81, L# 82-64, W# 93-77, W 80-54, W 79-65, W 62-61, W 75-65, L 78-65, W 74-51, W 74-65, W	Record: 17-10 Coach: Richard Sauers Captain(s): John Dieckelman Nov. 19 Rensselaer Nov. 20 at Union (3OT) Nov. 23 King's, Pa. Dec. 1 at Plattsburgh Dec. 4 Middlebury Dec. 5 at Ithaca Dec. 11 Potsdam Dec. 29 St. Lawrence Dec. 30 Scranton Jan. 5 at Hamilton Jan. 8 at Hartwick Jan. 12 Cortland Jan. 15 at Potsdam Jan. 18 at Rensselaer Jan. 25 at Binghamton (OT) Jan. 29 at Cortland Feb. 1 Binghamton Feb. 5 Stony Brook Feb. 9 Plattsburgh	79-74, L+ 93-78, W 87-67, W 86-53, W# 75-60, W# 62-50, W 79-66, W 71-63, L* 69-53, L 66-47, L 94-74, W 73-65, L 57-55, W 78-76, L 79-75, L 70-44, W 59-57, W 59-57, W		
Captain(s): Mike Cinque, Adam Nov. 22 at Salem State Nov. 23 Nazareth Nov. 30 Skidmore Dec. 1 Rensselaer (OT) Dec. 3 SUNY-New Paltz Dec. 6 at Cortland Dec. 9 at Binghamton Dec. 11 Ithaca Dec. 13 at Hartwick (OT) Jan. 2 Westfield Jan. 3 St. Anselm Jan. 6 at Rensselaer Jan. 10 Staten Island Jan. 14 at Hamilton (OT) Jan. 17 at Oneonta State Jan. 22 at Plattsburgh Jan. 28 Cortland Jan. 31 at Skidmore Feb. 4 at SUNY-New Paltz Feb. 10 Binghamton Feb. 12 Oneonta State Feb. 14 Union Feb. 24 Plattsburgh Feb. 27 at Buffalo	90-80, W+ 84-79, L+ 89-64, W* 77-75, W* 101-77, W 71-69, W 87-77, W 71-62, W 77-72, W 80-73, W# 79-55, L# 86-76, W 69-54, L 82-80, W 65-64, L 93-89, W 75-69, L 70-58, W 97-55, W 86-74, W 96-85, W 73-52, W 76-72, W 79-71, W 70-69, L++	Record: 22-6 Coach: Richard Sauers Captain(s): David Adam, Dan Nov. 24 Union Nov. 25 York Nov. 28 Ithaca Dec. 1 Stony Brook Dec. 5 Cortland Dec. 8 at Plattsburgh Dec. 10 Hunter Dec. 12 at Rensselaer Dec. 15 at Hartwick Jan. 4 Jersey City State Jan. 5 Buffalo Jan. 12 Staten Island Jan. 15 Montclair State Jan. 19 at Oneonta State Jan. 23 at Binghamton Jan. 26 at Potsdam Jan. 30 at Cortland Feb. 2 Plattsburgh Feb. 4 at Skidmore Feb. 6 at Union	70-61, W+ 102-67, W 86-65, W 75-60, W 74-59, W 75-57, W 87-54, W 74-60, W 67-49, L 83-81, L# 82-64, W# 93-77, W 80-54, W 79-65, W 62-61, W 75-65, L 78-65, W 74-51, W 74-65, W 63-60, W 82-55, W	Record: 17-10 Coach: Richard Sauers Captain(s): John Dieckelman Nov. 19 Rensselaer Nov. 20 at Union (3OT) Nov. 23 King's, Pa. Dec. 1 at Plattsburgh Dec. 5 at Ithaca Dec. 8 Oneonta State Dec. 11 Potsdam Dec. 29 St. Lawrence Dec. 30 Scranton Jan. 5 at Hamilton Jan. 8 at Hartwick Jan. 12 Cortland Jan. 15 at Potsdam Jan. 15 at Potsdam Jan. 16 at Potsdam Jan. 17 at Potsdam Jan. 18 at Rensselaer Jan. 25 at Binghamton (OT) Jan. 29 at Cortland Feb. 1 Binghamton Feb. 5 Stony Brook Feb. 9 Plattsburgh Feb. 12 Staten Island Feb. 15 at Oneonta State Feb. 17 at Union	79-74, L+ 93-78, W 87-67, W 86-53, W# 75-60, W# 62-50, W 79-66, W 71-63, L* 69-53, L 66-47, L 94-74, W 73-65, L 57-55, W 78-76, L 70-44, W 59-57, W 59-57, W 57-48, W 62-53, W 54-50, L		
Captain(s): Mike Cinque, Adam Nov. 22 at Salem State Nov. 23 Nazareth Nov. 30 Skidmore Dec. 1 Rensselaer (OT) Dec. 3 SUNY-New Paltz Dec. 6 at Cortland Dec. 11 Ithaca Dec. 13 at Hartwick (OT) Jan. 2 Westfield Jan. 3 St. Anselm Jan. 6 at Rensselaer Jan. 10 Staten Island Jan. 14 at Hamilton (OT) Jan. 17 at Oneonta State Jan. 22 at Plattsburgh Jan. 28 Cortland Jan. 31 at Skidmore Feb. 4 at SUNY-New Paltz Feb. 10 Binghamton Feb. 12 Oneonta State Feb. 14 Union Feb. 24 Plattsburgh Feb. 27 at Buffalo Mar. 7 Hartwick	90-80, W+ 84-79, L+ 89-64, W* 77-75, W* 101-77, W 71-69, W 87-77, W 71-62, W 77-72, W 80-73, W# 79-55, L# 86-76, W 69-54, L 82-80, W 65-64, L 93-89, W 75-69, L 70-58, W 97-55, W 86-74, W 97-55, W 76-72, W 76-72, W 79-71, W 70-69, L++ 72-60, W**	Record: 22-6 Coach: Richard Sauers Captain(s): David Adam, Dan Nov. 24 Union Nov. 25 York Nov. 28 Ithaca Dec. 1 Stony Brook Dec. 5 Cortland Dec. 8 at Plattsburgh Dec. 10 Hunter Dec. 12 at Rensselaer Dec. 15 at Hartwick Jan. 4 Jersey City State Jan. 5 Buffalo Jan. 12 Staten Island Jan. 15 Montclair State Jan. 19 at Oneonta State Jan. 23 at Binghamton Jan. 30 at Cortland Feb. 2 Plattsburgh Feb. 4 at Skidmore Feb. 6 at Union Feb. 9 Oneonta State Feb. 13 Binghamton Feb. 16 Potsdam	70-61, W+ 102-67, W 86-65, W 75-60, W 74-59, W 75-57, W 87-54, W 74-60, W 67-49, L 83-81, L# 82-64, W# 93-77, W 80-54, W 79-65, W 62-61, W 75-65, L 78-65, W 74-51, W 74-65, W 63-60, W 82-55, W 80-66, W 63-57, W 81-64, I	Record: 17-10 Coach: Richard Sauers Captain(s): John Dieckelman Nov. 19 Rensselaer Nov. 20 at Union (3OT) Nov. 23 King's, Pa. Dec. 1 at Plattsburgh Dec. 4 Middlebury Dec. 5 at Ithaca Dec. 8 Oneonta State Dec. 11 Potsdam Dec. 29 St. Lawrence Dec. 30 Scranton Jan. 5 at Hamilton Jan. 5 at Hamilton Jan. 8 at Hartwick Jan. 12 Cortland Jan. 15 at Potsdam Jan. 18 at Rensselaer Jan. 25 at Binghamton (OT) Jan. 29 at Cortland Feb. 1 Binghamton Feb. 5 Stony Brook Feb. 9 Plattsburgh Feb. 12 Staten Island Feb. 15 at Oneonta State Feb. 17 at Union Feb. 19 Ithaca	79-74, L+ 93-78, W 87-67, W 86-53, W# 75-60, W# 62-50, W 79-66, W 71-63, L* 69-53, L 66-47, L 94-74, W 73-65, L 57-55, W 78-76, L 70-44, W 59-57, W 59-57, W 57-48, W 62-53, W 54-50, L 60-52, W		
Captain(s): Mike Cinque, Adam Nov. 22 at Salem State Nov. 23 Nazareth Nov. 30 Skidmore Dec. 1 Rensselaer (OT) Dec. 3 SUNY-New Paltz Dec. 6 at Cortland Dec. 9 at Binghamton Dec. 11 Ithaca Dec. 13 at Hartwick (OT) Jan. 2 Westfield Jan. 3 St. Anselm Jan. 6 at Rensselaer Jan. 10 Staten Island Jan. 14 at Hamilton (OT) Jan. 17 at Oneonta State Jan. 22 at Plattsburgh Jan. 28 Cortland Jan. 31 at Skidmore Feb. 4 at SUNY-New Paltz Feb. 10 Binghamton Feb. 12 Oneonta State Feb. 14 Union Feb. 24 Plattsburgh Feb. 27 at Buffalo	90-80, W+ 84-79, L+ 89-64, W* 77-75, W* 101-77, W 71-69, W 87-77, W 71-62, W 77-72, W 80-73, W# 79-55, L# 86-76, W 69-54, L 82-80, W 65-64, L 93-89, W 75-69, L 70-58, W 97-55, W 86-74, W 96-85, W 73-52, W 76-72, W 79-71, W 70-69, L++	Record: 22-6 Coach: Richard Sauers Captain(s): David Adam, Dan Nov. 24 Union Nov. 25 York Nov. 28 Ithaca Dec. 1 Stony Brook Dec. 5 Cortland Dec. 8 at Plattsburgh Dec. 10 Hunter Dec. 12 at Rensselaer Dec. 15 at Hartwick Jan. 4 Jersey City State Jan. 5 Buffalo Jan. 12 Staten Island Jan. 15 Montclair State Jan. 19 at Oneonta State Jan. 23 at Binghamton Jan. 26 at Potsdam Jan. 30 at Cortland Feb. 2 Plattsburgh Feb. 4 at Skidmore Feb. 6 at Union Feb. 9 Oneonta State Feb. 13 Binghamton Feb. 16 Potsdam Feb. 19 at Hamilton Feb. 19 at Hamilton Feb. 22 Brockport	70-61, W+ 102-67, W 86-65, W 75-60, W 74-59, W 75-57, W 87-54, W 74-60, W 67-49, L 83-81, L# 82-64, W# 93-77, W 80-54, W 79-65, W 62-61, W 75-65, L 78-65, W 74-51, W 74-65, W 63-60, W 82-55, W 80-66, W 63-57, W 81-64, L 91-66 W+	Record: 17-10 Coach: Richard Sauers Captain(s): John Dieckelman Nov. 19 Rensselaer Nov. 20 at Union (3OT) Nov. 23 King's, Pa. Dec. 1 at Plattsburgh Dec. 4 Middlebury Dec. 5 at Ithaca Dec. 10 Potsdam Dec. 29 St. Lawrence Dec. 30 Scranton Jan. 5 at Hamilton Jan. 5 at Hamilton Jan. 12 Cortland Jan. 15 at Potsdam Jan. 15 at Potsdam Jan. 16 at Rensselaer Jan. 25 at Binghamton (OT) Jan. 29 at Cortland Feb. 1 Binghamton Feb. 5 Stony Brook Feb. 9 Plattsburgh Feb. 12 Staten Island Feb. 15 at Oneonta State Feb. 17 at Union Feb. 19 Ithaca Feb. 19 Ithaca Feb. 19 Ithaca Feb. 25 Buffalo State	79-74, L+ 93-78, W 87-67, W 86-53, W# 75-60, W# 62-50, W 79-66, W 71-63, L* 69-53, L 66-47, L 94-74, W 73-65, L 57-55, W 78-76, L 79-75, L 70-44, W 59-57, W 59-57, W 57-48, W 62-53, W 54-50, L 60-52, W 78-68, L++		
Captain(s): Mike Cinque, Adam Nov. 22 at Salem State Nov. 23 Nazareth Nov. 30 Skidmore Dec. 1 Rensselaer (OT) Dec. 3 SUNY-New Paltz Dec. 6 at Cortland Dec. 9 at Binghamton Dec. 11 Ithaca Dec. 13 at Hartwick (OT) Jan. 2 Westfield Jan. 3 St. Anselm Jan. 6 at Rensselaer Jan. 10 Staten Island Jan. 14 at Hamilton (OT) Jan. 17 at Oneonta State Jan. 22 at Plattsburgh Jan. 24 at Potsdam Jan. 28 Cortland Jan. 31 at Skidmore Feb. 4 at SUNY-New Paltz Feb. 10 Binghamton Feb. 12 Oneonta State Feb. 14 Union Feb. 24 Plattsburgh Feb. 27 at Buffalo Mar. 7 Hartwick Mar. 11 Plattsburgh Mar. 14 at Hamilton +Eastern Connecticut Tournament (Willin Heastern Connecticut Tournament (Willin Heastern Connecticut Tournament (Willin Heastern Connecticut Tournament (Willin Moverable Palts Adams Ada	90-80, W+ 84-79, L+ 89-64, W* 77-75, W* 101-77, W 71-69, W 87-77, W 77-62, W 80-73, W# 79-55, L# 86-76, W 69-54, L 82-80, W 65-64, L 93-89, W 75-69, L 70-58, W 97-55, W 97-55, W 97-55, W 96-74, W 97-55, W 70-69, L++ 72-60, W** 73-72, W** 65-62, L## mantic, Conn.)	Record: 22-6 Coach: Richard Sauers Captain(s): David Adam, Dan Nov. 24 Union Nov. 25 York Nov. 28 Ithaca Dec. 1 Stony Brook Dec. 5 Cortland Dec. 8 at Plattsburgh Dec. 10 Hunter Dec. 12 at Rensselaer Dec. 15 at Hartwick Jan. 4 Jersey City State Jan. 5 Buffalo Jan. 12 Staten Island Jan. 15 Montclair State Jan. 19 at Oneonta State Jan. 23 at Binghamton Jan. 26 at Potsdam Jan. 30 at Cortland Feb. 2 Plattsburgh Feb. 4 at Skidmore Feb. 6 at Union Feb. 9 Oneonta State Feb. 13 Binghamton Feb. 16 Potsdam Feb. 19 at Hamilton Feb. 22 Brockport Feb. 23 Buffalo State	70-61, W+ 102-67, W 86-65, W 75-60, W 74-59, W 75-57, W 87-54, W 74-60, W 67-49, L 83-81, L# 82-64, W# 93-77, W 80-54, W 79-65, W 62-61, W 75-65, L 78-65, W 74-51, W 74-65, W 63-60, W 82-55, W 80-66, W 81-64, L 91-66, W+ 73-64, L++	Record: 17-10 Coach: Richard Sauers Captain(s): John Dieckelman Nov. 19 Rensselaer Nov. 20 at Union (3OT) Nov. 23 King's, Pa. Dec. 1 at Plattsburgh Dec. 5 at Ithaca Dec. 8 Oneonta State Dec. 11 Potsdam Dec. 29 St. Lawrence Dec. 30 Scranton Jan. 5 at Hamilton Jan. 8 at Hartwick Jan. 12 Cortland Jan. 15 at Potsdam Jan. 15 at Potsdam Jan. 16 at Rensselaer Jan. 25 at Binghamton (OT) Jan. 29 at Cortland Feb. 1 Binghamton Feb. 5 Stony Brook Feb. 9 Plattsburgh Feb. 12 Staten Island Feb. 15 at Oneonta State Feb. 17 at Union Feb. 19 Ithaca Feb. 25 Buffalo State Feb. 26 Buffalo	79-74, L+ 93-78, W 87-67, W 86-53, W# 75-60, W# 62-50, W 79-66, W 71-63, L* 69-53, L 66-47, L 94-74, W 73-65, L 57-55, W 78-76, L 79-75, L 70-44, W 59-57, W 59-57, W 57-48, W 62-53, W 54-50, L 60-52, W 78-68, L++ 88-77, W++		
Captain(s): Mike Cinque, Adam Nov. 22 at Salem State Nov. 23 Nazareth Nov. 30 Skidmore Dec. 1 Rensselaer (OT) Dec. 3 SUNY-New Paltz Dec. 6 at Cortland Dec. 9 at Binghamton Dec. 11 Ithaca Dec. 13 at Hartwick (OT) Jan. 2 Westfield Jan. 3 St. Anselm Jan. 6 at Rensselaer Jan. 10 Staten Island Jan. 14 at Hamilton (OT) Jan. 17 at Oneonta State Jan. 22 at Plattsburgh Jan. 24 at Potsdam Jan. 28 Cortland Jan. 31 at Skidmore Feb. 4 at SUNY-New Paltz Feb. 10 Binghamton Feb. 12 Oneonta State Feb. 14 Union Feb. 24 Plattsburgh Feb. 27 at Buffalo Mar. 7 Hartwick Mar. 11 Plattsburgh Mar. 14 at Hamilton +Eastern Connecticut Tournament (Willin* *Capital District Tournament (Albany, N	90-80, W+ 84-79, L+ 89-64, W* 77-75, W* 101-77, W 71-69, W 87-77, W 77-62, W 80-73, W# 79-55, L# 86-76, W 69-54, L 82-80, W 65-64, L 93-89, W 75-69, L 70-58, W 97-55, W 97-55, W 97-55, W 96-74, W 97-55, W 70-69, L++ 72-60, W** 73-72, W** 65-62, L## mantic, Conn.)	Record: 22-6 Coach: Richard Sauers Captain(s): David Adam, Dan Nov. 24 Union Nov. 25 York Nov. 28 Ithaca Dec. 1 Stony Brook Dec. 5 Cortland Dec. 8 at Plattsburgh Dec. 10 Hunter Dec. 12 at Rensselaer Dec. 15 at Hartwick Jan. 4 Jersey City State Jan. 5 Buffalo Jan. 12 Staten Island Jan. 15 Montclair State Jan. 19 at Oneonta State Jan. 23 at Binghamton Jan. 26 at Potsdam Jan. 30 at Cortland Feb. 2 Plattsburgh Feb. 4 at Skidmore Feb. 6 at Union Feb. 9 Oneonta State Feb. 13 Binghamton Feb. 19 at Hamilton Feb. 19 at Hamilton Feb. 22 Brockport Feb. 23 Buffalo State Mar. 1 at Worcester Poly (O	70-61, W+ 102-67, W 86-65, W 75-60, W 74-59, W 75-57, W 87-54, W 74-60, W 67-49, L 83-81, L# 82-64, W# 93-77, W 80-54, W 79-65, W 62-61, W 75-65, L 78-65, W 74-51, W 74-65, W 63-60, W 82-55, W 80-66, W 63-57, W 81-64, L 91-66, W+ 73-64, L++	Record: 17-10 Coach: Richard Sauers Captain(s): John Dieckelman Nov. 19 Rensselaer Nov. 20 at Union (3OT) Nov. 23 King's, Pa. Dec. 1 at Plattsburgh Dec. 5 at Ithaca Dec. 8 Oneonta State Dec. 11 Potsdam Dec. 29 St. Lawrence Dec. 30 Scranton Jan. 5 at Hamilton Jan. 8 at Hartwick Jan. 12 Cortland Jan. 15 at Potsdam Jan. 18 at Rensselaer Jan. 25 at Binghamton (OT) Jan. 29 at Cortland Feb. 1 Binghamton Feb. 5 Stony Brook Feb. 9 Plattsburgh Feb. 12 Staten Island Feb. 15 at Oneonta State Feb. 17 at Union Feb. 19 Ithaca Feb. 25 Buffalo Mar. 4 Rochester	79-74, L+ 93-78, W 87-67, W 86-53, W# 75-60, W# 62-50, W 79-66, W 71-63, L* 69-53, L 66-47, L 94-74, W 73-65, L 57-55, W 78-76, L 79-75, L 70-44, W 59-57, W 59-57, W 59-57, W 57-48, W 62-53, W 54-50, L 60-52, W 78-68, L++ 88-77, W++ 90-76, L**		
Captain(s): Mike Cinque, Adam Nov. 22 at Salem State Nov. 23 Nazareth Nov. 30 Skidmore Dec. 1 Rensselaer (OT) Dec. 3 SUNY-New Paltz Dec. 6 at Cortland Dec. 9 at Binghamton Dec. 11 Ithaca Dec. 13 at Hartwick (OT) Jan. 2 Westfield Jan. 3 St. Anselm Jan. 6 at Rensselaer Jan. 10 Staten Island Jan. 14 at Hamilton (OT) Jan. 17 at Oneonta State Jan. 22 at Plattsburgh Jan. 24 at Potsdam Jan. 28 Cortland Jan. 31 at Skidmore Feb. 4 at SUNY-New Paltz Feb. 10 Binghamton Feb. 12 Oneonta State Feb. 14 Union Feb. 24 Plattsburgh Feb. 27 at Buffalo Mar. 7 Hartwick Mar. 11 Plattsburgh Mar. 14 at Hamilton +Eastern Connecticut Tournament (Willin Heastern Connecticut Tournament (Willin Heastern Connecticut Tournament (Willin Heastern Connecticut Tournament (Willin Moverable Palts Adams Ada	90-80, W+ 84-79, L+ 89-64, W* 77-75, W* 101-77, W 71-69, W 87-77, W 77-62, W 80-73, W# 79-55, L# 86-76, W 69-54, L 82-80, W 65-64, L 93-89, W 75-69, L 70-58, W 97-55, W 97-55, W 97-55, W 96-74, W 97-55, W 70-69, L++ 72-60, W** 73-72, W** 65-62, L## mantic, Conn.)	Record: 22-6 Coach: Richard Sauers Captain(s): David Adam, Dan Nov. 24 Union Nov. 25 York Nov. 28 Ithaca Dec. 1 Stony Brook Dec. 5 Cortland Dec. 8 at Plattsburgh Dec. 10 Hunter Dec. 12 at Rensselaer Dec. 15 at Hartwick Jan. 4 Jersey City State Jan. 5 Buffalo Jan. 12 Staten Island Jan. 15 Montclair State Jan. 19 at Oneonta State Jan. 23 at Binghamton Jan. 26 at Potsdam Jan. 30 at Cortland Feb. 2 Plattsburgh Feb. 4 at Skidmore Feb. 6 at Union Feb. 9 Oneonta State Feb. 13 Binghamton Feb. 16 Potsdam Feb. 19 at Hamilton Feb. 22 Brockport Feb. 23 Buffalo State Mar. 1 at Worcester Poly (O Mar. 2 Westfield State	70-61, W+ 102-67, W 86-65, W 75-60, W 74-59, W 75-57, W 87-54, W 74-60, W 67-49, L 83-81, L# 82-64, W# 93-77, W 80-54, W 79-65, W 62-61, W 75-65, L 78-65, W 74-51, W 74-65, W 63-60, W 82-55, W 80-66, W 63-57, W 81-64, L 91-66, W+ 73-64, L++ T) 58-57, L** 78-70, W**	Record: 17-10 Coach: Richard Sauers Captain(s): John Dieckelman Nov. 19 Rensselaer Nov. 20 at Union (3OT) Nov. 23 King's, Pa. Dec. 1 at Plattsburgh Dec. 4 Middlebury Dec. 5 at Ithaca Dec. 8 Oneonta State Dec. 11 Potsdam Dec. 29 St. Lawrence Dec. 30 Scranton Jan. 5 at Hamilton Jan. 8 at Hartwick Jan. 12 Cortland Jan. 15 at Potsdam Jan. 18 at Rensselaer Jan. 25 at Binghamton (OT) Jan. 29 at Cortland Feb. 1 Binghamton Feb. 5 Stony Brook Feb. 9 Plattsburgh Feb. 12 Staten Island Feb. 15 at Oneonta State Feb. 17 at Union Feb. 19 Ithaca Feb. 26 Buffalo Mar. 4 Rochester Feb. 10 Store Coreact Feb. 10 Strict Tournament (Schenect Fithaca Invitational (Ithaca, N.Y.)	79-74, L+ 93-78, W 87-67, W 86-53, W# 75-60, W# 62-50, W 79-66, W 71-63, L* 69-53, L 66-47, L 94-74, W 73-65, L 57-55, W 78-76, L 79-75, L 70-44, W 59-57, W 59-57, W 59-57, W 57-48, W 62-53, W 54-50, L 60-52, W 78-68, L++ 88-77, W++ 90-76, L**		
Captain(s): Mike Cinque, Adam Nov. 22 at Salem State Nov. 23 Nazareth Nov. 30 Skidmore Dec. 1 Rensselaer (OT) Dec. 3 SUNY-New Paltz Dec. 6 at Cortland Dec. 9 at Binghamton Dec. 11 Ithaca Dec. 13 at Hartwick (OT) Jan. 2 Westfield Jan. 3 St. Anselm Jan. 6 at Rensselaer Jan. 10 Staten Island Jan. 14 at Hamilton (OT) Jan. 17 at Oneonta State Jan. 22 at Plattsburgh Jan. 24 at Potsdam Jan. 28 Cortland Jan. 31 at Skidmore Feb. 4 at SUNY-New Paltz Feb. 10 Binghamton Feb. 12 Oneonta State Feb. 14 Union Feb. 24 Plattsburgh Feb. 27 at Buffalo Mar. 7 Hartwick Mar. 11 Plattsburgh Mar. 14 at Hamilton +Eastern Connecticut Tournament (Willin* *Capital District Tournament (Albany, N.Y.) **ECAC Upstate N.Y. Tournament (Albany, N.Y.) **ECAC Upstate N.Y. Tournament (Albar)	90-80, W+ 84-79, L+ 89-64, W* 77-75, W* 101-77, W 71-69, W 87-77, W 71-62, W 77-72, W 80-73, W# 79-55, L# 86-76, W 69-54, L 82-80, W 65-64, L 93-89, W 75-69, L 70-58, W 97-55, W 86-74, W 96-85, W 76-72, W 77-71, W 70-69, L++ 72-60, W** 73-72, W** 65-62, L## mantic, Conn.) .Y.)	Record: 22-6 Coach: Richard Sauers Captain(s): David Adam, Dan Nov. 24 Union Nov. 25 York Nov. 28 Ithaca Dec. 1 Stony Brook Dec. 5 Cortland Dec. 8 at Plattsburgh Dec. 10 Hunter Dec. 12 at Rensselaer Dec. 15 at Hartwick Jan. 4 Jersey City State Jan. 5 Buffalo Jan. 12 Staten Island Jan. 15 Montclair State Jan. 19 at Oneonta State Jan. 23 at Binghamton Jan. 26 at Potsdam Jan. 30 at Cortland Feb. 2 Plattsburgh Feb. 4 at Skidmore Feb. 6 at Union Feb. 9 Oneonta State Feb. 13 Binghamton Feb. 16 Potsdam Feb. 19 at Hamilton Feb. 22 Brockport Feb. 23 Buffalo State Mar. 1 at Worcester Poly (O Mar. 2 Westfield State +Capital District Tournament (Troy, N	70-61, W+ 102-67, W 86-65, W 75-60, W 74-59, W 75-57, W 87-54, W 74-60, W 67-49, L 83-81, L# 82-64, W# 93-77, W 80-54, W 79-65, W 62-61, W 75-65, L 78-65, W 74-51, W 74-65, W 63-60, W 82-55, W 80-66, W 63-57, W 81-64, L 91-66, W+ 73-64, L++ T) 58-57, L** 78-70, W**	Record: 17-10 Coach: Richard Sauers Captain(s): John Dieckelman Nov. 19 Rensselaer Nov. 20 at Union (3OT) Nov. 23 King's, Pa. Dec. 1 at Plattsburgh Dec. 4 Middlebury Dec. 5 at Ithaca Dec. 8 Oneonta State Dec. 11 Potsdam Dec. 29 St. Lawrence Dec. 30 Scranton Jan. 5 at Hamilton Jan. 8 at Hartwick Jan. 12 Cortland Jan. 15 at Potsdam Jan. 16 at Potsdam Jan. 17 at Potsdam Jan. 18 at Rensselaer Jan. 25 at Binghamton (OT) Jan. 29 at Cortland Feb. 1 Binghamton Feb. 5 Stony Brook Feb. 9 Plattsburgh Feb. 12 Staten Island Feb. 15 at Oneonta State Feb. 17 at Union Feb. 19 Ithaca Feb. 25 Buffalo State Feb. 26 Buffalo Mar. 4 Rochester +Capital District Tournament (Schenect #Ithaca Invitational (Ithaca, N.Y.) *Great Dane Classic (Albany, N.Y.)	79-74, L+ 93-78, W 87-67, W 86-53, W# 75-60, W# 62-50, W 79-66, W 71-63, L* 69-53, L 66-47, L 94-74, W 73-65, L 57-55, W 78-76, L 79-75, L 70-44, W 59-57, W 59-57, W 59-57, W 57-48, W 62-53, W 54-50, L 60-52, W 78-68, L++ 88-77, W++ 90-76, L** ady, N.Y.)		
Captain(s): Mike Cinque, Adam Nov. 22 at Salem State Nov. 23 Nazareth Nov. 30 Skidmore Dec. 1 Rensselaer (OT) Dec. 3 SUNY-New Paltz Dec. 6 at Cortland Dec. 9 at Binghamton Dec. 11 Ithaca Dec. 13 at Hartwick (OT) Jan. 2 Westfield Jan. 3 St. Anselm Jan. 6 at Rensselaer Jan. 10 Staten Island Jan. 14 at Hamilton (OT) Jan. 17 at Oneonta State Jan. 22 at Plattsburgh Jan. 28 Cortland Jan. 31 at Skidmore Feb. 4 at SUNY-New Paltz Feb. 10 Binghamton Feb. 12 Oneonta State Feb. 14 Union Feb. 24 Plattsburgh Feb. 27 at Buffalo Mar. 7 Hartwick Mar. 11 Plattsburgh Mar. 14 at Hamilton +Eastern Connecticut Tournament (Willin* *Capital District Tournament (Albany, N #Great Dane Classic (Albany, N.Y.) ++SUNYAC Playoffs (Potsdam, N.Y.)	90-80, W+ 84-79, L+ 89-64, W* 77-75, W* 101-77, W 71-69, W 87-77, W 71-62, W 77-72, W 80-73, W# 79-55, L# 86-76, W 69-54, L 82-80, W 65-64, L 93-89, W 75-69, L 70-58, W 97-55, W 86-74, W 96-85, W 76-72, W 77-71, W 70-69, L++ 72-60, W** 73-72, W** 65-62, L## mantic, Conn.) .Y.)	Record: 22-6 Coach: Richard Sauers Captain(s): David Adam, Dan Nov. 24 Union Nov. 25 York Nov. 28 Ithaca Dec. 1 Stony Brook Dec. 5 Cortland Dec. 8 at Plattsburgh Dec. 10 Hunter Dec. 12 at Rensselaer Dec. 15 at Hartwick Jan. 4 Jersey City State Jan. 5 Buffalo Jan. 12 Staten Island Jan. 15 Montclair State Jan. 19 at Oneonta State Jan. 23 at Binghamton Jan. 26 at Potsdam Jan. 30 at Cortland Feb. 2 Plattsburgh Feb. 4 at Skidmore Feb. 6 at Union Feb. 9 Oneonta State Feb. 13 Binghamton Feb. 16 Potsdam Feb. 19 at Hamilton Feb. 22 Brockport Feb. 23 Buffalo State Mar. 1 at Worcester Poly (O Mar. 2 Westfield State	70-61, W+ 102-67, W 86-65, W 75-60, W 74-59, W 75-57, W 87-54, W 74-60, W 67-49, L 83-81, L# 82-64, W# 93-77, W 80-54, W 79-65, W 62-61, W 75-65, L 78-65, W 74-51, W 74-65, W 63-60, W 82-55, W 80-66, W 63-57, W 81-64, L 91-66, W+ 73-64, L++ T) 58-57, L** 78-70, W**	Record: 17-10 Coach: Richard Sauers Captain(s): John Dieckelman Nov. 19 Rensselaer Nov. 20 at Union (3OT) Nov. 23 King's, Pa. Dec. 1 at Plattsburgh Dec. 4 Middlebury Dec. 5 at Ithaca Dec. 8 Oneonta State Dec. 11 Potsdam Dec. 29 St. Lawrence Dec. 30 Scranton Jan. 5 at Hamilton Jan. 8 at Hartwick Jan. 12 Cortland Jan. 15 at Potsdam Jan. 18 at Rensselaer Jan. 25 at Binghamton (OT) Jan. 29 at Cortland Feb. 1 Binghamton Feb. 5 Stony Brook Feb. 9 Plattsburgh Feb. 12 Staten Island Feb. 15 at Oneonta State Feb. 17 at Union Feb. 19 Ithaca Feb. 26 Buffalo Mar. 4 Rochester Feb. 10 Store Coreact Feb. 10 Strict Tournament (Schenect Fithaca Invitational (Ithaca, N.Y.)	79-74, L+ 93-78, W 87-67, W 86-53, W# 75-60, W# 62-50, W 79-66, W 71-63, L* 69-53, L 66-47, L 94-74, W 73-65, L 57-55, W 78-76, L 79-75, L 70-44, W 59-57, W 59-57, W 59-57, W 57-48, W 62-53, W 54-50, L 60-52, W 78-68, L++ 88-77, W++ 90-76, L** ady, N.Y.)		



MEN'S	BASKETBA		N.				. /	SE	A	SON-BY-SEAS	SON
ECAC Ups	state N.Y. Tournament (Clinton	n, N.Y.)		Mar.	7	at Potsdam (OT)	68-63, L			Binghamton Oswego	76-62, W 71-62, W
1981-82						Tip-Off Tournament (Brockport		Feb.	27	at Utica	70-65, W
Record: 1						a.Christmas Tree Tournament (strict Tournament (Albany, N.Y				Savannah State (OT)	82-81, L*
	ichard Sauers	mone		++SU	NYA	C Tournament (Potsdam, N.Y.)	,	Mar.	3	Lane (OT)	85-83, W*
. ` ` ′	: Joe Jednak, Ron Sim			**NC/	AA No	ortheast Regional (Potsdam, N.	Y.)			istrict Tournament (Albany, N.Y	·.)
Nov. 20	Union at Rensselaer	65-49, W 45-40, L		1979	9-80					vitational (Elmira, N.Y.) vision III Southeast Regional (D	anville. Kv.)
-	Binghamton	56-45, W		Reco						(-	
	at North Adams State	94-61, W	/ *			Richard Sauers		1977	-78	}	
	Williams	65-57, L		Capta	ain(s): Winston Royal		Recor			
	at Plattsburgh at King's, Pa.	61-40, W 75-68, L		Nov.		at King's, Pa.	79-69, W			Richard Sauers :): Kevin Keane	
	Rensselaer (OT)	58-50, W		Dec.		Oswego	82-52, W		·	•	
	Stony Brook	70-58, W		Dec.		Binghamton Cortland	81-66, W 65-61, W	Dec. Dec.		at Cortland Binghamton	79-61, W 91-69, W
Dec. 30 Jan. 9	Buffalo Brockport	55-48, W		Dec.			66-58, W	Dec.		at Geneseo	71-70, L
	Union (OT)	63-61, W				at Stony Brook	66-64, L+	Dec.		Hartwick	61-59, L
	Hartwick	54-51, W		Dec. Jan.		Quinnipiac at Union	81-69, W+ 57-55, W*	Dec. 2		Baldwin-Wallace	85-74, L+
	at Oneonta State at Cortland	58-48, W		Jan.		Tufts	82-71, W*	Dec. 2 Jan.		Oshkosh (OT) at Union	80-77, L+ 86-81, L#
Jan. 26		71-67, L 76-50, L		Jan.		Rensselaer	64-56, W		7	Marist	96-59, W#
	Potsdam	72-62, W		Jan.		Hamilton	70-68, W	Jan.		at Ithaca	68-60, W
	at Binghamton	59-45, W		Jan. Jan.		Potsdam (OT) Oneonta State	70-68, L 94-62, W	Jan. Jan.		at Potsdam Oneonta State	72-67, L 66-53, W
	at Utica Plattsburgh	67-59, L 70-63, W		Jan.		at Cortland	76-67, W			Fredonia	51-39, W
	Oneonta State	65-55, W		Jan.		Utica	80-67, W	Jan.		(-)	57-55, L
Feb. 17		101-61,		Jan. Feb.		Plattsburgh at Binghamton	70-56, W 67-60, W	Feb. Feb.		Rensselaer at Southern Conn. State	74-56, W
	at Potsdam	63-60, L		Feb.	5	at Oneonta State (OT)	63-62, L			at Brockport	65-62, W
Feb. 23 Feb. 26	· ·	87-68, W 53-51, L		Feb.		Hartwick	71-63, L		11	at Oswego	78-67, W
Feb. 27	at Buffalo State	72-68, L	٨	Feb.	9		85-70, W	Feb.		O .	89-42, W
	Oswego	70-66, W	/** **			at Southern Conn. State at Potsdam	88-86, W	Feb. Feb		at Gannon at Buffalo	66-61, L 104-97, L
	at Hamilton trict Tournament (Troy, N.Y.)	64-54, L				at Plattsburgh	73-68, W			Utica	80-76, W
*Berkshire C	Classic (North Adams, Mass.)					at Buffalo (4OT)	65-57, L++			Hamilton	94-83, W
	e Classic (Albany, N.Y.) ournament (Buffalo, N.Y.)					Buffalo State St. Lawrence	98-61, W++ 75-66, W**	Mar. Mar.		Oneonta State Hamilton (OT)	59-49, W* 101-95, W*
	state N.Y. Tournament (Clinton	n, N.Y.)				at Potsdam	87-72, L**			,	•
4000.04						ook Invitational (Stony Brook, N				nrine Holiday Tour. (New Conco istrict Tournament (Schenectad	, ,
1980-81 Record: 2	22-5					strict Tournament (Schenectad C Tournament (Buffalo, N.Y.)	y, IN. T.)			state New York Tournament (U	
	ichard Sauers			**NC/	AA Ea	ast Regional (Potsdam, N.Y.)					
Captain(s)	Ray Cesare, Rob Clui	ne		1978	2_70	1		1976			
Nov. 21	RIT	51-50, W		Reco				Recor		19-7 Richard Sauers	
Nov. 22	•	61-55, W	/+			Richard Sauers				s): Bob Audi	
	at Oswego Potsdam (3OT)	72-48, W 71-70, L		Capta	ain(s): Barry Cavanaugh,		Dec	2	Marist	103-85, W
	at Binghamton (OT)	52-50, W				Carmelo Verde	ejo	Dec.		Cortland	79-53, W
	King's, Pa.	95-76, W		Nov.		Southern Conn. State	71-60, W	Dec.		at Binghamton	58-49, W
Dec. 29 Dec. 30	Wittenberg	61-50, L		Dec.		Cortland at Binghamton	90-80, W 69-63, W	Dec. 2		Geneseo Union	91-88, W 91-66, W+
	Springfield	94-77, W		Dec.		Geneseo	81-56, W	Dec. 2		Siena	91-86, L+
	Union	65-61, W		Dec.		at Hartwick	61-49, L	Jan.	5	at Rollins	82-71, L
	Utica (OT)	63-58, W		Jan.	6	Union	61-44, W+				62-60, L
	at Plattsburgh at Cortland	57-43, W		Jan. Jan.	7 11	Springfield at Rollins	69-63, W+ 79-70, L	Jan. Jan		at Hamilton at Hartwick	97-91, L 79-74, L
	at Oneonta State	77-58, W		Jan.		at St. Leo's	80-63, W			at C.W. Post	84-61, W
	Southern Conn. State	65-53, W		Jan.		at Hamilton (OT)	56-53, L			Utica	77-57, W
	at Hamilton (OT) at Potsdam	68-64, W 64-53, L		Jan. Jan.		Buffalo at Colgate	80-35, W 89-82, L	Jan. 2 Jan. 2		at Fredonia at Oneonta State	72-62, W 80-65, L
	Binghamton	52-46, W		Jan.		at Oneonta State	72-71, L	Jan.		Ithaca	71-58, W
	at Rensselaer	55-44, W		Jan.	25	Brockport	74-58, W	Jan.		Southern Conn. State	91-68, W
	Plattsburgh	73-49, W		Jan.		C.W. Post	98-77, W	Feb.			62-49, W
Feb. 16 Feb. 18	at Union at Hartwick	66-64, W 96-76, L		Jan. Feb.	31	at Union at Fredonia	63-60, W 64-53, W		8 11	Buffalo Potsdam	107-77, W 74-56, W
	Oneonta State	60-54, W		Feb.		at Rensselaer	65-53, W			Oswego	93-56, W
	Cortland (OT)	66-64, W				Jersey City State	76-75, W#			at Plattsburgh	61-60, W
Feb. 27	Buffalo at Potsdam (OT)	48-39, W				at Elmira Potsdam	76-56, W# 72-69, W			Brockport at New Paltz	71-62, W 96-66, W
	St. Lawrence					at Plattsburgh (OT)	60-58, L			at Union	83-66, W





SEASON-BY-SEASON

75-58, W* Mar. 4 Ithaca Mar. 5 Oneonta State 47-46, L*

+Capital District Tournament (Albany, N.Y.) *NCAA East Regional (Albany, N.Y.)

1975-76

Record: 12-11

Coach: Richard Sauers Captain(s): Bob Audi

Dec.	6	at Cortland	75-45, W
Dec.	9	Binghamton	81-71, W
Dec.	11	at Ithaca	81-63, W
Dec.	13	C.W. Post	70-67, W
Dec.	29	Urbana	96-93, W+
Dec.	30	at Muskingum	61-59, L+
Jan.	3	Rensselaer	79-65, L#
Jan.	4	at Union	72-49, L#
Jan.	10	at Southern Conn. State	79-78, L
Jan.	16	at Geneseo	73-58, W
Jan.	17	at Buffalo	63-62, L
Jan.	21	at Potsdam	69-62, L
Jan.	24	Oneonta State (OT)	55-53, W
Jan.	27	Union	69-58, L
Jan.	31	Fredonia	66-50, W
Feb.	7	Siena	66-58, L
Feb.	11	at Oswego	71-69, L
Feb.	14	at Utica (OT)	77-73, W
Feb.	18	Plattsburgh	78-76, L
Feb.	21	at Brockport	77-76, W
Feb.	25	New Paltz	100-77, W
Feb.	27	Hartwick	70-68, L
Mar.	2	Hamilton	91-83, W


+Shriner's Classic (New Concord, Ohio) #Capital City Tournament (Schenectady, N.Y.)

1974-75

Record: 15-10 Coach: Richard Sauers Cantain(s): Pete Koola

Captaii	n(s)	: Pete Koola	
Dec.	4	at New Paltz	98-68, W
Dec.	7	Cortland	102-71, W
Dec. 1	0	at Binghamton	91-71, W
Dec. 1	2	at Hartwick (OT)	69-68, L
Dec. 1	4	Buffalo	111-94, W
Dec. 2	7	at Siena	104-80, L-
Dec. 2	8	Rensselaer	83-78, W+
Jan. 1	0	at Hamilton	95-80, L
Jan. 1	7	at Buffalo State	88-78, W
Jan. 1		at Fredonia	65-48, L
Jan. 2	21	Williams	75-71, L
		Southern Conn. State	105-85, W
Jan. 2	29	Utica	99-84, W
Feb.	1	Ithaca (OT)	111-94, W
		Geneseo	64-60, W
Feb.		at Siena	72-57, L
Feb. 1		at Oneonta State	66-51, L
		Potsdam	62-56, W
		Oswego	80-56, W
Feb. 2		at Plattsburgh	64-52, W
Feb. 2		Brockport	72-67, W
Feb. 2		at Marist	92-86, L
Mar.		at Stony Brook	82-70, W
		St. Lawrence	82-63, L#
Mar.	8	Rensselaer	72-55, L#

+Capital District Tournament (Loudonville, N.Y.) #NCAA Division III East Regional (Brockport, N.Y.)



The 1996-97 UAlbany squad was 17-10 in Richard "Doc" Sauers final season as coach.

	1973-74			Jan. Jan.		at Hamilton Marist	95-58,	
	Record:						71-57,	
		Richard Sauers				at Buffalo State at Fredonia (OT)	76-73,	
	Captain(s	:): Reggie Smith, Byron	Miller				62-58,	
,	Doc 1	ot Milliama	74 74 1			at Oneonta State	56-37,	
	Dec. 1 Dec. 4	at Williams	74-71, L			Southern Conn. State	71-48,	
		at Utica	57-56, W	Jan.		Brockport Potsdam	70-63,	
	Dec. 8	at Cortland	68-54, W	Feb.			63-54,	
	Dec. 13 Dec. 15	Hartwick	60-57, L	Feb.	-	Buffalo	76-62,	
		3	76-71, W			at Siena	78-75,	
	Dec. 28	Siena	86-76, L+			at Plattsburgh	79-76,	
		Rensselaer	88-77, W+ 77-73, L			Oswego at New Paltz	81-50,	
		at Brockport	,				87-54,	
	Jan. 12		,			Geneseo	77-68,	
		Stony Brook	77-70, W			Ithaca	84-75,	
	Jan. 22		70-52, W			Williams	83-81,	
	Jan. 25		93-71, L	Mar.		St. Lawrence	69-55,	
	Jan. 26		77-72, L#	iviai.	10	Union	69-64,	L
	Feb. 1 Feb. 2		74-67, W	+Capi	ital Di	istrict Tournament (Schenectad	dv. N.Y.)	
		Fredonia	57-48, W			state N.Y. Tournament (Albany		
		Plattsburgh	82-64, W			-		
F	Feb. 9	Siena Oneonta State	84-83, W	197	1-72			
		at Oswego	62-59, W 75-70, W	Reco				
	Feb. 21	0	75-70, W 84-73, W			Richard Sauers		
		at Potsdam): John Quattrocchi		
		New Paltz	66-53, L 102-81, W	o ap t	۵(۵	,		
	Mar. 2		74-73, W	Dec.	1	at Williams	73-69,	L
	Mar. 8		81-64, L*	Dec.	4	Stony Brook	69-62,	W
		Geneseo	94-73, W*	Dec.	8	Plattsburgh	82-68,	W
	Iviai. 3	Geneseo	34-73, VV	Dec.	11	Binghamton	67-44,	W
	+Capital Di	istrict Tournament (Albany, N.Y	′ .)	Dec.		Rensselaer	65-54,	W+
		Auditorium (Buffalo, N.Y.)		Dec.	30	Union	69-55,	W+
	*ECAC Up:	state N.Y. Tournament (Schen	ectady, N.Y.)	Jan.	8	at Oswego	74-66,	W
				Jan.		at Southern Conn. State	71-52,	W
	1972-73	}		Jan.	14	at Brockport	106-74	1, L
	Record:	17-8		Jan.		at Geneseo	72-63,	
		Richard Sauers		Jan.			72-52,	
	Captain(s): John Quattrocchi, R	eggie Smith	Jan.	22	Hartwick (OT)	70-68,	W
				Jan.	26	Oneonta State	64-57,	W
	Dec. 2	at Stony Brook	66-51, W	Jan.		at Potsdam	72-68,	
	Dec. 4	Utica	75-67, W	Feb.		Fredonia (OT)	59-50,	W
	Dec. 8	Cortland	96-68, W	Feb.		Buffalo State	66-61,	
		at Hartwick	72-57, L	Fab.	0	Hamilton	83-70,	W
	Dec. 13 Dec. 15	at Binghamton	68-66, L	Feb.			72-56,	

81-71, W+ Feb. 15 at Utica

57-52, W+ Feb. 23 New Paltz





86-69, L

97-65, W

Dec. 29 Siena

Dec. 30 at Union (OT)

Feb.	28	at Buffalo	76-67, L
Mar.	1	at Cortland	75-73, W
Mar.	3	at Marist	81-77, W

+Capital District Tournament (Albany, N.Y.)

1970-71

Record: 17-5

Coach: Richard Sauers

Captain(s): Jack Jordan, Alan Reid

Dec. 1	Williams	81-76, L				
Dec. 4	at Stony Brook	67-66, L				
Dec. 9	at Plattsburgh	84-65, W				
Dec. 12	at Binghamton	82-54, W				
Dec. 28	Rensselaer	72-64, W-				
Dec. 29	Union	71-67, L+				
Jan. 4	St. Francis, N.Y.	65-56, W				
Jan. 5	Buffalo State	60-53, L*				
Jan. 6	Scranton	72-69, W				
Jan. 13	at Hartwick	70-66, W				
Jan. 15	at Hobart	74-64, W				
Jan. 23	B Marist	88-66, L				
Jan. 27	' Buffalo	76-61, W				
Jan. 30) Potsdam	69-58, W				
Feb. 4	at Oneonta State	73-57, W				
Feb. 6	6 Cortland	78-63, W				
Feb. 9	at New Paltz	87-61, W				
Feb. 13	3 at Siena	85-70, W				
Feb. 17	7 Southern Conn. State	77-58, W				
Feb. 20) Ithaca	82-69, W				
Feb. 24	1 Utica	84-62, W				
Mar. 3	3 Oswego	73-65, W				
+Capital District Tournament (Albany, N.Y.)						

*Pocono Classic (East Stroudsburg, Pa.) #Mechanicville, N.Y.

1969-70

Record: 13-9

Coach: Richard Sauers Captain(s): Jack Adams

	•	•		
Dec.	2	at Williams (OT)	72-71,	W
Dec.	5	Stony Brook	58-49,	L
Dec.	9	Plattsburgh	73-53,	L
Dec.	11	Marist	66-64,	W
Dec.	16	Hartwick	63-62,	L
Jan.	2	Union	71-60,	W
Jan.	3	Rensselaer	68-56,	W
Jan.	6	Merrimack	67-59,	L
Jan.	13	Oneonta State	74-54,	W
Jan.	17	Hobart	59-55,	W
Jan.	29	at Pratt	76-70,	W
Jan.	31	at Potsdam	65-53,	W
Feb.	4	at Southern Conn. State	86-59,	L
Feb.	7	at Cortland (OT)	72-70,	L
Feb.	10	New Paltz	71-55,	W
Feb.	14	Siena	72-63,	W
Feb.	18	Central Conn. State	83-77,	L
Feb.	21	at Ithaca	73-51,	L
Feb.	26	at Buffalo	70-59,	L
Feb.	28	at Utica	89-77,	W
Mar.	3	at Oswego	64-56,	W
Mar.	7	Brooklyn	83-69,	W
		ty Tournament (Albany, N.Y.)	,	


1968-69

Record: 18-6

Coach: Richard Sauers

Captain(s): Rich Margison, Scott Price

Dec.	4	at Oneonta State	71-59, L
Dec.	7	Stony Brook	57-52, W



Andre Duncan (1994-98) led the Great Danes to an NCAA and ECAC berth during his career.

Dec.	10	at Plattsburgh	64-59, W
Dec.	14	Buffalo	66-59, L
Dec.	18	at Central Conn. State	76-42, L
Dec.	27	St. Lawrence	78-66, W+
Dec.	28	Siena	59-58, W+
Jan.	6	at Merrimack	76-75, W
Jan.	11	Harpur	70-50, W
Jan.	25	Pratt	81-65, W
Jan.	27	at West Chester	71-55, W
Jan.	29	at Hartwick (OT)	77-76, W
Feb.	1	at Brooklyn	68-66, W
Feb.	5	Cortland	82-81, W
Feb.	8	at Hobart	63-60, W
Feb.	12	Ithaca	73-68, W
Feb.	14	Siena	73-64, L#
Feb.	21	Potsdam	75-57, W
Feb.	22	Southern Conn. State	73-71, W
Feb.	26	Utica	81-53, W
Mar.	1	at New Paltz	64-59, L
Mar.	4	Oswego	62-54, W
Mar.	7	Wagner	109-64, L*
Mar.	8	at Le Moyne	71-70, W*

+Capital City Tournament (Albany, N.Y.)

#Troy, N.Y.

*NCAA College Div. East Regional (Syracuse, N.Y.)

1967-68

Record: 18-4

Coach: Richard Sauers Captain(s): Larry Marcus

Dec. 1	Rensselaer	76-64, W+
Dec. 2	Williams	73-69, L+
Dec. 6	Plattsburgh	96-88, W
Dec. 8	at Buffalo	92-69, L
Dec. 12	at Utica	107-75, W
Dec. 16	Central Conn. State	91-89, L
Dec. 28	Hamilton	105-87, W
Dec. 29	Rensselaer	86-69, W*
Dec. 30	Siena	69-62, W*
Jan. 6	Brooklyn	80-64, W
Jan. 10	at Southern Conn. State	88-80, W
Jan. 12	RIT	103-86, W

36

SEASON-BY-SEASON

Jan. 3	1	at Stony Brook	64-52, W
Feb.	3	at Potsdam	74-62, W
Feb.	6	at Harpur	75-60, W
Feb. 1	0	Hobart	83-68, W
Feb. 1	9	Siena	79-72, W
Feb. 2	1	New Paltz	80-56, W
Feb. 2	4	at Pratt	91-72, W
Feb. 2	8	Oneonta State	63-58, W
Mar.	1	at Ithaca	77-69, L
Mar.	2	at Cortland	76-73, W
+Albany	In	vitational (Albany, N.Y.)	
*Capital	Ci	ty Tournament (Albany, N.Y.)	

1966-67

Record: **15-7**

Dec. 3 Pratt

Coach: Richard Sauers Captain(s): Jim Constantino

Dec. 1 at Central Conn. State

80-73, L 84-67, W

	D00. (_	Tatt	O-1 O1, VV
l	Dec.	7	at Plattsburgh	58-56, W
l	Dec. 13	3	Potsdam	80-74, W
l	Dec. 15	5	at Brooklyn	63-61, W
l	Dec. 20	0	Merrimack	80-76, L
	Dec. 29	9	Marist	93-80, W+
	Dec. 30	0	at Siena	73-67, L+
	Jan.	4	at Montclair State	79-64, L
	Jan.	7	Southern Conn. State	78-70, L
	Jan. 1	1	at Utica	80-75, W
	Jan. 1	4	Harpur	68-56, W
	Feb.	4	Cortland	95-63, W
	Feb.	7	Utica	102-85, W
	Feb.	9	Oswego	77-60, W
	Feb. 1	1	Ithaca	91-83, W
	Feb. 1	7	at RIT	87-78, W
	Feb. 1	8	at Buffalo	90-68, L
	Feb. 2	2	Oneonta State	105-82, W
	Feb. 2	5	at Siena (OT)	76-75, W
	Feb. 2	8	at New Paltz	78-68, W
	Mar.	4	Buffalo	76-73, L

+Capital City Tournament (Loudonville, N.Y.)

1965-66

Record: 13-9

Coach: Richard Sauers Captain(s): Jim Constantino

o up.	۵(٥	,			
Dec. Dec. Dec. Dec. Jan. Jan. Jan. Jan. Jan. Jan.	4 10 11 14 17 18 6 8 12 15 29 31 2 5 11 12 15	Siena Montclair State Buffalo at Oneonta State New Paltz Siena at Oswego at Southern Conn. State Utica Central Conn. State at Harpur at Potsdam Pratt Brooklyn (OT) at Cortland at Ithaca Plattsburgh	73-71, W 84-73, L 80-66, L 81-72, L 84-72, W+ 91-88, W+ 71-66, W 90-87, W 74-56, W 98-81, L 71-67, W 75-65, L 84-69, W 82-81, W 70-69, W 91-79, L 79-54, L 88-63, L		
			,		
.lan	15	Central Conn. State	,		
Jan.	29	at Harpur	71-67, W		
Jan.	31	•	75-65, L		
Feb.	2	Pratt	84-69, W		
Feb.	5	Brooklyn (OT)			
Feb.	11	at Cortland	70-69, W		
Feb.	12	at Ithaca	91-79, L		
Feb.	15	Plattsburgh	79-54, L		
Feb.	19	at Buffalo	88-63, L		
Feb.	23	New Paltz	80-79, W		
Feb.	26	at Merrimack	83-75, L		
Mar.	2	at Hobart (OT)	72-71, W		
Mar.	5	at Utica	80-62, W		
	-	ty Tournament (Loudonville, N.	,		





SEASON-BY-SEASON

SEASON-BY-SEA	SON	2 1			ME	EN'S BASKETI	BALL
1964-65		Dec. 28	St. Lawrence	62-52, L+	Jan. 10	at New Paltz	79-50, W
Record: 16-6		Dec. 29	at Siena	60-52, L+	Jan. 14	at Siena	54-45, W
Coach: Richard Sauers		Jan. 5	Harpur	81-56, W	Jan. 19	at Plattsburgh	84-48, W
Captain(s): Dick Crossett, Dan Z	eh	Jan. 12	Siena	52-44, L	Feb. 3		72-60, W
		Jan. 16	at Oneonta State (OT)	40-39, L		' Utica	100-68, W
Dec. 1 at Montclair State	77-71, L	Jan. 19	at Plattsburgh	54-53, W	Feb. 11		66-57, L
Dec. 5 Siena	75-49, W	Jan. 31	Utica	77-54, L		Oneonta State	63-56, W
Dec. 7 Southern Conn. State Dec. 12 at Buffalo	78-76, W	Feb. 2 Feb. 8	Adelphi Merrimack	49-44, W		Cortland New Paltz	74-57, W
Dec. 16 Utica	89-65, L 83-59, W	Feb. 9	at Central Conn. State	69-67, W 79-66, L		3 at Pace	72-41, W 75-59, W
Dec. 18 at Siena	50-48, L+		Oneonta State	69-51, W		at Central Conn. State	75-65, W
Dec. 19 Marist	82-60, W+		New Paltz	61-59, W		5 Brockport	95-68, W
Jan. 8 Cortland	69-68, W	Feb. 16	Brockport	73-61, W		2 Oswego	76-60, L*
Jan. 9 Potsdam	60-50, W	Feb. 21	Ithaca	83-70, L	Mar. 3	B Plattsburgh	59-48, W*
Jan. 13 Oneonta State	68-56, W	Feb. 23	Oswego	75-63, W	Mar. 4	Buffalo State (OT)	69-67, L*#
Jan. 29 Pratt	69-63, W	Feb. 28	Oswego			at Jersey City State	64-63, W++
Jan. 30 at Pace	85-61, W	Mar. 1	Buffalo State		Mar. 8	Maryland State	69-53, L++
Feb. 4 Oswego	74-63, W	Mar. 2	Potsdam	49-40, L++	+ΝΔΙΔ C	hristmas Invitational (Montclair,	N I)
Feb. 6 at Hobart	69-44, W	+Capital C	ity Tournament (Loudonville, N	.Y.)		nvitational (Cortland, N.Y.)	14.0.)
Feb. 10 at Oneonta State	57-54, W		nvitational (Cortland, N.Y.)	,	#Won by	forfeit	
Feb. 12 Harpur Feb. 13 at Utica	74-44, W 60-50, W				++NAIA [District 31 Regional (Jersey City	/, N.J.)
Feb. 17 at Plattsburgh (2OT)	83-81, W	1961-62	2		4050.0	•	
Feb. 20 Buffalo	69-58, L	Record:			1959-6	-	
Feb. 23 at New Paltz	68-63, W		Richard Sauers		Record:	16-10 Richard Sauers	
Feb. 27 Ithaca	78-74, L	Captain(s	s): Roger Casey, John V	Vallace		(s): Dennis Johnson	
Mar. 3 at Central Conn. State	102-80, L	Dec. 2	at New Paltz	77-57, W	Captairi	(S). Denins Johnson	
+Capital City Tournament (Loudonville, N.	.Y.)	Dec. 5	at Oneonta State (OT)	51-50, W	Dec. 5	Pace	88-77, W
4002.04		Dec. 8	Buffalo State	79-62, W	Dec. 11	at Harpur	65-60, W
1963-64		Dec. 9	Geneseo	91-62, W	Dec. 12		65-57, L
Record: 11-11 Coach: Richard Sauers		Dec. 15	at Cortland	72-67, L	Dec. 15		78-73, L
Captain(s): Paul Sheehan		Dec. 16	at Harpur	62-58, L	Dec. 17 Dec. 28		74-67, L 82-68, W+
Capitalii(0). Tadi Olicellali		Dec. 19	at Utica	84-69, W	Dec. 29	, ,	69-55, W+
Dec. 4 Oneonta State	70-49, W	Dec. 27 Dec. 28	Rensselaer Alfred	79-49, W+ 61-60, L+	Dec. 30		87-85, W+
Dec. 7 New Paltz	55-43, W	Dec. 29	at Siena (3OT)	47-45, W+	Jan. 5	` ,	65-61, L
Dec. 14 at Ithaca	70-45, L	Jan. 6	Pace	66-53, W	Jan. 9	at Siena	72-47, L
Dec. 17 at Oswego Dec. 27 Rensselaer	74-51, L	Jan. 9	at New York Maritime	89-46, W	Jan. 12	New Paltz	74-55, W
Dec. 27 Rensselaer Dec. 28 St. Lawrence	72-64, W+ 73-50, W+	Jan. 13	Siena	49-47, W	Jan. 16		89-64, W
Jan. 8 at Harpur	78-52, W	Jan. 31	Utica	81-50, W	Jan. 30	S .	81-76, L
Jan. 11 Siena	36-32, L	Feb. 3	at Potsdam (OT)	74-67, W		2 Utica	84-58, W
Jan. 14 at Cortland	82-72, L		Oneonta State	70-54, W	Feb. 5		70-55, L 74-50, W
Jan. 17 Buffalo	62-54, L	Feb. 9	Suffolk	84-60, W	Feb. 9		67-56, W
Jan. 18 at Plattsburgh	79-70, W		Central Conn. State New Paltz	69-60, W		2 Suffolk	74-58, W
Jan. 30 at Utica	75-61, W		at Brockport (2OT)	63-55, W 92-89, L		3 Oswego	73-68, W
Feb. 1 at Potsdam	52-48, L		at Hobart	63-47, W	Feb. 17	Central Conn. State	75-67, W
Feb. 4 at Oneonta State	60-45, L		Plattsburgh	82-68, W	Feb. 19	at New Paltz	79-65, W
Feb. 7 Pace Feb. 8 Central Conn. State	65-61, W 77-65, L	Mar. 1	•	83-58, W*		New York Maritime	70-40, W#
Feb. 14 Montclair State	82-76, L		Brockport	76-67, L*		at Cortland	52-51, L#
Feb. 15 Hobart	80-75, W	Mar. 3	at Cortland	63-60, L*		Plattsburgh Manyland State	63-53, W#
Feb. 18 at New Paltz	70-60, W	+Capital C	ity Tournament (Loudonville, N	.Y.)		Maryland State Pratt	73-55, L* 61-55, L*
Feb. 21 at Brockport	67-65, L		itational (Cortland, N.Y.)	-,	iviai.	, , , , , , , , , , , , , , , , , , , ,	0 , 00, L
Feb. 22 at Buffalo	91-52, L					hristmas Invitational (Asbury Pa	ark, N.J.)
Mar. 2 Utica	85-50, W	1960-61				nvitational (Brockport, N.Y.) strict 31 Regional (Montclair, N.	1)
+Capital City Tournament (Loudonville, N.	.Y.)	Record:			INAIA DI	omor o i Negionai (Moniciaif, IV.	J.)
	•		Richard Sauers	_	1958-5	9	
1962-63		Captain(s	s): Don Cohen, Sherwin	Bowen	Record:		
Record: 14-12		Dec. 3	New York Maritime	91-50, W		Richard Sauers	
Coach: Richard Sauers		Dec. 6	at Oneonta State	77-70, L		(s): Gary Holway	
Captain(s): Jim Oppedisano, Do	n DeLuca	Dec. 8	at Buffalo State	78-76, L	Dog o	at Hartford	67 FG \\\
Dec. 1 at Pace	67-44, W	Dec. 10	at Geneseo	109-59, W	Dec. 2 Dec. 5		67-56, W 90-63, W#
Dec. 4 at Utica	70-57, W	Dec. 13	at Utica	76-50, W	Dec. 5		70-37, W
Dec. 7 at Buffalo	58-56, L		Potsdam	98-72, W		New Paltz	68-38, W
Dec. 8 at Buffalo State	47-46, L	Dec. 17 Dec. 27	Harpur Howard	69-56, W 64-59 W±	Dec. 13		76-63, L
Dec. 14 Potsdam	46-44, L	Dec. 27 Dec. 28	Maryland State	64-59, W+ 45-35, L+	Dec. 16	Utica	68-64, W
Dec. 15 Cortland	69-63, L	Dec. 29	Glassboro State	70-56, W+		Potsdam	109-76, W
Dec. 18 at New Paltz	57-56, W	Jan. 7		93-68, W		at Utica	83-55, W
Dec. 27 Rensselaer	63-50, W+			•	Jan. 10	at Siena	69-55, L





		CONTRACTOR OF THE PROPERTY OF	2-1
Feb.	16 31 6 7 11 14 18 21 26 27	Brooklyn Poly at Oswego at Hobart at New Paltz Pratt at New Britain at Plattsburgh Buffalo State at Oswego	68-65, W 73-72, L 103-66, W 71-62, L 67-57, W 75-54, W 99-64, W 76-67, L 79-77, L 83-63, W+ 76-55, L+ 82-66, W+ 104-77, W
Feb.	28	Oneonta State	76-55, L+ 82-66, W+
Mar. Mar. Mar. Mar.	5	Pratt Fairleigh Dickinson	104-77, W 68-60, W* 56-53, L* 61-53, W
iviai.	,	I/CII33CIACI	01-33, VV

#Jersey City, N.J.

+SUNY Invitational (Oswego, N.Y.)

*NAIA District 31 Regional (Montclair, N.J.)

1957-58

Record: 17-5

Coach: Richard Sauers

Captain(s): Dick Causey, Don Mayer



+SUNY Invitational (Oswego, N.Y.)

*NAIA District 31 Regional (Trenton, N.J.)

1956-57

Record: 17-5

Coach: Richard Sauers Captain(s): Jack Minon

Nov.	30	at Pace	85-64, W
Dec.	1	at New York Maritime	63-49, W
Dec.	5	Oneonta State	78-69, W
Dec.	7	Harpur	91-66, W
Dec.	14	New Haven	83-76, W
Dec.	18	at New Paltz (OT)	84-75, W
Dec.	20	Pratt	94-67, W
Jan.	5	at Plattsburgh	80-73, W
Jan.	8	at Utica (OT)	65-63, L
Jan.	11	Potsdam	110-79, W
Jan.	12	at New Haven	82-68, L
Feb.	5	at Hillyer	93-72, W
Feb.	8	New Paltz	78-38, W
Feb.	9	Brooklyn Poly	101-63, W
Feb.	12	Hartwick	88-75, W
Feb.	16	New Britain Teachers	79-67, L



The Great Danes moved to the Division I level in 1999-2000 with Scott Hicks as head coach.

Feb. 22	at Oneonta State	71-69, W	Jan.	15	Hobart	75-68, L
Feb. 23	Siena	75-66, L	Feb.	4	New Paltz	84-76, W
Feb. 27	Utica	94-44, W	Feb.	5	at Oswego	94-79, L
Mar. 2	Plattsburgh	98-83, W	Feb.	9	Utica	91-88, L
Mar. 5	at Oswego	72-64, L	Feb.	12	New Haven	92-84, L
Mar. 8	Rensselaer	89-71, W	Feb.	17	Plattsburgh	70-65, L
			Feb.	19	Pratt	78-76, L
1955-5	6		Feb.	26	at New York Maritime	71-68, L
Record:	11-9		Mar.	1	Oneonta State	80-79, L
	Richard Sauers		Mar.	4	at New Paltz	64-63, L
	s): Sig Smith		Mar.	5	Harpur	97-91, L

Capta	ain(s	:): Sig Smith	
Dec.	2	Rensselaer	52-51, L+
Dec.	3	New Paltz	92-58, W
Dec.	8	at Hartwick	55-51, L
Dec.	9	at Harpur	72-38, W
Dec.	13	at Oneonta State	57-56, L
Jan.	5	Utica	107-85, L
Jan.	7	New Haven	78-69, L
Jan.	12	Danbury	102-61, W
Jan.	14	Plattsburgh	86-83, L
Jan.	20	Pace	119-89, W
Jan.	21	at New Paltz	77-73, W
Feb.	3	Oswego	94-64, W
Feb.	7	at Utica	69-53, W
Feb.	10	at Pratt	76-67, L
Feb.	11	at New Haven	74-71, L
Feb.	15	Hillyer	81-75, W
Feb.	17	Oneonta State	99-90, W
Feb.	24	New York Maritime	96-71, W
Mar.	2	at Potsdam	71-67, W
Mar.	3	at Plattsburgh	81-78, L

+Schenectady, N.Y.


1954-55

Record: **2-16**

Coach: Merlin Hathaway

Captain(s): Nels LaRoe, Gerry McDonald

	`	,	•
Dec.	1	at Utica	102-88, L
Dec.	4	Rensselaer	67-59, L
Dec.	8	at Oneonta State	76-72, L
Dec.	10	at Harpur	61-59, L
Dec.	15	at New Haven	68-53, L
Jan.	7	Potsdam	67-64, W
Jan.	8	at Plattsburgh	83-67, L



Antione Johnson, a two-time UAlbany captain, is among the school's career scoring leaders with 1,157 points.



CAREER RECORDS SCORING

SCOKING					
Name	Years	Games	FGM	FTM	l Points
 Gary Holway 	1955-59	89	708	435	1,851
Jason Graber	1990-94	88	576+	416	1,608
Morrison Teague	1985-89	109	607	312	1,526
4. Don Cohen	1957-61	101	548	370	1,466
Andre Duncan	1994-98	107	590^	238	1,453
6. Barry Cavanaugh	1975-79	99	599	216	1,414
Rich Margison	1966-69	67	547	315	1,409
Will Brand	1998-02	112	525>>	283	1,405
Adam Ursprung	1983-87	101	583#	229	1,404
Todd Cetnar	1996-00	109	414**	392	1,345
11. John Dieckelman	1980-83	82	540	194	1,274
12. Jim Oppedisano	1960-63	79	450	371	1,271
13. Dan Croutier	1981-85	107	486	297	1,269
14. Antione Johnson	1999-03	112	426\$	173	1,157
Tom McGoldrick	1995-98	81	410*	283	1,135
Ted Hotaling	1991-95	88	434++	173	1,125
Dick Crossett	1962-65	68	420	263	1,103
18. Matthew Haggarty	1996-00	110	350##	140	1,096
19. Byron Miller	1971-74	70	460	170	1,090
20. Mike Suprunowicz	1973-77	93	444	181	1,069
21. Darrin Jahnel	1994-98	93	353^^	113	1,065
22. Michael Shene	1987-91	87	452	144	1,056
23. Carmelo Verdejo	1976-79	74	416	199	1,031
24. Rob Clune	1977-81	106	385	249	1,019
25. Jack Jordan	1968-71	68	396	219	1,011
26. Scott Price	1966-69	68	385	203	973
27. John Quattrocchi	1970-73	70	334	301	969
+40 3FG ^35 3F	G #9	3FG	*32 3F	G	>55 3FG
>>72 3FG ++84 3 \$132 3 FG	FG **21	15 3FG	^^246	3FG	##256 3FG
J.02 0 . 0					

SCORING AVERAGE

Name	Years	Games	Points	Avg.
1. Rich Margison	1966-69	67	1,409	21.0
2. Gary Holway	1955-59	89	1,851	20.8
Jason Graber	1990-94	88	1,608	18.3
Dick Crossett	1962-65	68	1,103	16.2
Jim Oppedisano	1960-63	79	1,271	16.1
Byron Miller	1971-74	70	1,090	15.6
7. John Dieckelman	1980-83	82	1,274	15.5
8. Ed Johnson	1973-75	50	754	15.1
Jack Jordan	1968-71	68	1,011	14.9
10. Don Cohen	1957-61	101	1,466	14.5
Sig Smith	1953-56	58	833	14.4
Scott Price	1966-69	68	973	14.3
13. Barry Cavanaugh	1975-79	99	1,414	14.3
Tom McGoldrick	1995-98	81	1,135	14.0
15. Morrison Teague	1985-89	109	1,526	14.0
16. Carmelo Verdejo	1976-79	74	1,031	13.9
17. Adam Ursprung	1983-87	101	1,404	13.9
18. John Quattrocchi	1970-73	70	969	13.8
19. Andre Duncan	1994-98	107	1,453	13.6


REBOUNDING

Name	Years	Games	Rebounds
 Don Cohen 	1957-61	101	1,317
2. Gary Holway	1955-59	89	1,225
3. Jim Oppedisano	1960-63	79	920
Adam Ursprung	1983-87	101	913
5. Barry Cavanaugh	1975-79	99	778
John Dieckelman	1980-83	82	745
7. Morrison Teague	1985-89	109	723
Scott Price	1966-69	68	707
9. Andre Duncan	1994-98	107	696
10. Will Brand	1998-02	112	688
11. Jack Jordan	1968-71	68	658
Dick Crossett	1962-65	68	626

REBOUNDING AVERAGE

Name	Years	Games	Rebounds	Avg.
 Gary Holway 	1955-59	89	1,225	13.8
2. Don Cohen	1957-61	101	1,317	13.0
3. Jim Oppedisano	1960-63	79	920	11.8
Scott Price	1966-69	68	707	10.4
Jack Jordan	1968-71	68	658	9.7
Dick Crossett	1962-65	68	626	9.2
7. John Dieckelman	1980-83	82	745	9.1
8. Adam Ursprung	1983-87	101	913	9.0







Andre Duncan

Rich Margison

Morrison Teague

FIELD GOAL PERCENTAGE*

Name	Years	Games	FGM	FGA	Pct.
 Dick Crossett 	1962-65	68	420	742	.566
2. Jason Graber	1990-94	88	576	1,026	.561
Michael Shene	1987-91	87	452	851	.531
4. Barry Cavanaugh	1975-79	99	599	1,129	.531
Morrison Teague	1985-89	109	607	1,147	.529
Rich Margison	1966-69	67	547	1,040	.526
7. Vic Cesare	1975-77	49	204	397	.514
8. Dave Adam	1982-85	101	353	690	.512
9. John Dieckelman	1980-83	82	540	1,068	.506
Gary Holway	1955-59	89	708	1,425	.497
11. Mike Cinque	1985-87	55	231	471	.490
Alex McClearn	1989-92	82	346	716	.483
13. Adam Ursprung	1983-87	101	583	1,216	.479
Tom McGoldrick	1995-98	81	410	859	.477
*minimum 3.5 FG mad	e/game				

FREE THROW PERCENTAGE*

TINEE THROW I EN	I KEE IIIKOW I EKOEMIACE						
Name	Years	Games	FTM	FTA	Pct.		
1. John Quattrocchi	1970-73	70	301	351	.858		
Jason Graber	1990-94	88	416	504	.825		
Todd Cetnar	1996-00	109	302	370	.816		
Dan Croutier	1981-85	107	297	364	.816		
5. Ed Johnson	1973-75	50	149	185	.805		
John Carmello	1984-88	74	200	257	.778		
7. Levi Levine	2002-	56	149	194	.768		
Mike Cinque	1985-87	55	197	257	.767		
Gary Holway	1955-59	89	435	579	.751		
10. Rich Margison	1966-69	67	315	420	.750		
Dick Crossett	1962-65	68	263	366	.719		
12. Don Cohen	1957-61	101	370	515	.718		
Tom McGoldrick	1995-98	81	283	401	.706		
*minimum 2.5 FT made	e/game						

THREE-POINT FIELD GOAL PERCENTAGE*

INKEE-POINT FIEL	THREE-POINT FIELD GOAL PERCENTAGE						
Name	Years	Games	3FG	FGA	Pct.		
 Eddie Feller 	1988-92	90	86	192	.448		
Matthew McClure	1987-89	54	75	175	.429		
3. Rich Dormer	1993-97	108	141	334	.422		
4. Matthew Haggarty	1996-00	110	256	609	.420		
Dennis Walker	1987-90	63	61	146	.418		
E.J. Gallup	2000-02	37	123	312	.394		
Darrin Jahnel	1994-98	93	246	627	.392		
Todd Cetnar	1996-00	109	215	550	.391		
Rhasheed Petersor	12001-03	56	104	279	.373		
Garry Murray	1990-94	103	86	231	.372		
11. Steve Ries	1990-92	54	51	139	.367		





12. Antione Johnson	1999-03	112	132	371	.356
13. Levi Levine	2002-	56	72	207	.348
14. Ted Hotaling	1991-95	88	84	245	.343
*minimum 50 3FG made					

ASSISTS

Name	Years	Games	Assists
 Dan Croutier 	1981-85	107	644
Gary Trevett	1973-77	86	406
3. Mike Cinque	1985-87	55	389
4. Stephen Sauers	1986-90	96	386
5. Todd Cetnar	1996-00	109	367
Winston Royal	1975-80	89	362
7. Stephen Mulderry	1987-90	76	325
8. Garry Murray	1990-94	103	312
9. Rob Clune	1977-81	106	306
10. Ray Cesare	1977-81	97	280
11. Dave Adam	1981-85	105	277
12. Matthew Haggarty	1996-00	110	263
13. Mike Suprunowicz	1973-77	93	255
14. Rich Dormer	1993-97	108	251
15. Bob Markel	1994-99	107	250

ASSIST AVERAGE


ACCIOI AVENACE				
Name	Years	Games	Assists	Avg.
 Mike Cinque 	1985-87	55	389	7.07
2. Dan Croutier	1981-85	107	644	6.02
Gary Trevett	1973-77	86	406	4.72
4. Stephen Mulderry	1987-90	76	325	4.27
Winston Royal	1975-80	89	362	4.07
6. Stephen Sauers	1986-90	96	386	4.02
7. Earv Opong	2001-03	56	205	3.66
8. Todd Cetnar	1996-00	109	367	3.37
9. Garry Murray	1990-94	103	312	3.03
10. Rob Clune	1977-81	106	306	2.89
11. Ray Cesare	1977-81	97	280	2.89
12. Mike Suprunowicz	1973-77	93	255	2.74


STFALS

SIEALS			
Name	Years	Games	Steals
 Garry Murray 	1990-94	103	207
Todd Cetnar	1996-00	110	188
Dan Croutier	1981-85	107	181
Jason Graber	1990-94	88	179
Mike Cinque	1985-87	55	149
6. Bob Markel	1994-99	107	133
7. Will Brand	1998-02	112	126
Ted Hotaling	1991-95	88	125
Morrison Teague	1985-89	109	121
Tom McGoldrick	1995-98	81	116
Alex McClearn	1989-92	82	114
12. Matthew Haggarty	1996-00	110	113
13. Stephen Mulderry	1987-90	76	112
Adam Ursprung	1983-87	101	112
15. Andre Duncan	1994-98	107	103
Rich Dormer	1993-97	108	103
17. Jeff Farnsworth	1988-92	108	102
18. Antione Johnson	1999-03	112	101

BLOCKED SHOTS

PLOCKED SHOTS			
Name	Years	Games	Blocks
 Andre Duncan 	1994-98	107	184
2. John Dieckelman	1980-83	82	155
Adam Ursprung	1983-87	101	148
4. Michael Shene	1987-91	87	146
Dave Schloss	1998-00	64	110
Will Brand	1998-02	112	79
7. Jason Graber	1990-94	88	68
Karim Ouattara	1998-02	106	62
9. Joe Vukovic	1998-02	105	58
Jason Ferrier	1992-95	78	55
11. Charles Paul	1995-96	27	51





Tom McGoldrick '98 (left) and Michael Shene '91 (right) are among the school's all-time scoring leaders with 1,135 and 1,056 points, respectively.

12. Tom McGoldrick 1995-98 81 50

SEASON RECORDS SCORING

000111110					
Name	Year	Games	FGM	FTM	Points
 Jason Graber 	1993-94	28	197	156	568
Morrison Teague	1988-89	28	214	128	556
Jason Graber	1992-93	25	196	125	537
4. Rich Margison	1968-69	24	199	132	530
5. Don Cohen	1959-60	26	188	147	523
Andre Duncan	1997-98	27	192	121	520
7. Rich Margison	1967-68	22	195	124	514
Jamar Wilson	2002-03	27	183	110	509
9. Don Cohen	1960-61	28	193	121	507
Gary Holway	1955-56	20	185	127	497
Jason Graber	1991-92	28	178	129	489
12. E.J. Gallup	2000-01	28	168	58	487
Gary Holway	1956-57	22	182	122	486
14. Morrison Teague	1987-88	26	148	113	481
15. Adam Ursprung	1986-87	27	195	79	478
16. Mike Crocco	1965-66	22	190	95	475
Carmelo Verdejo	1978-79	27	195	85	475
John Carmello	1987-88	26	159	114	469
Ted Hotaling	1994-95	26	182	72	466
20. Jim Oppedisano	1961-62	25	159	146	464
21. John Dieckelman	1982-83	27	194	74	462
22. Ed Johnson	1974-75	25	178	94	450
Todd Cetnar	1999-00	28	134	105	450
24. Gary Holway	1958-59	25	182	83	447
25. Jim Oppedisano	1960-61	28	170	98	438
Todd Cetnar	1998-99	27	135	89	438
27. John Dieckelman	1981-82	27	181	75	437

SCORING AVERAGE

SCORING AVERAGE							
Name	Year	Games	Points	Avg.			
 Gary Holway 	1955-56	20	497	24.9			
Rich Margison	1967-68	22	514	23.4			
Gary Holway	1956-57	22	486	22.1			
4. Rich Margison	1968-69	24	530	22.1			
Mike Crocco	1965-66	22	475	21.6			





RECORD BOOK

THE RESERVE OF THE PARTY NAMED IN COLUMN TWO IS NOT THE PARTY NAMED IN COLUMN TWO IS			17	17.8
6. Jason Graber	1992-93	25	537	21.5
7. Jason Graber	1993-94	28	568	20.3
8. Don Cohen	1959-60	26	523	20.1
9. Morrison Teague	1988-89	28	556	19.9
10. Andre Duncan	1997-98	27	520	19.3
11. Gary Holway	1957-58	22	421	19.1
12. Jamar Wilson	2002-03	27	509	18.9
13. Dick Crossett	1964-65	20	372	18.6
14. Jim Oppedisano	1961-62	25	464	18.6
15. Morrison Teague	1987-88	26	481	18.5
16. Don Cohen	1960-61	28	507	18.1
17. John Carmello	1987-88	26	469	18.0
18. Ed Johnson	1974-75	25	450	18.0
19. Ted Hotaling	1994-95	26	466	17.9
20. Gary Holway	1958-59	25	447	17.9
21. Adam Ursprung	1986-87	27	478	17.7
22. Carmelo Verdejo	1978-79	27	475	17.6
23. Jason Graber	1991-92	28	489	17.5
24. E.J. Gallup	2000-01	28	487	17.4
25. Rich Margison	1966-67	21	365	17.4
26. John Dieckelman	1982-83	27	462	17.1







Rich Dormer

Barry Cavanaugh

Jason Graber

REBOUNDING

Name	Year	Games	Rebounds
 Don Cohen 	1960-61	28	462
2. Don Cohen	1959-60	26	419
Gary Holway	1956-57	22	339
Jim Oppedisano	1960-61	28	328
Jim Oppedisano	1961-62	25	326
Gary Holway	1955-56	20	316
7. Gary Holway	1958-59	25	289
8. Don Cohen	1958-59	25	283
Gary Holway	1957-58	22	281
10. Adam Ursprung	1985-86	27	278

REBOUNDING AVERAGE

Name	Year	Games	Rebounds	Avg.
1. Don Cohen	1960-61	28	462	16.5
2. Don Cohen	1959-60	26	419	16.1
Gary Holway	1955-56	20	316	15.8
Gary Holway	1956-57	22	339	15.4
Jim Oppedisano	1961-62	25	326	13.0
Gary Holway	1957-58	22	281	12.8
Scott Price	1966-67	22	261	11.9
8. Jim Oppedisano	1960-61	28	328	11.7
Gary Holway	1958-59	25	289	11.6
10. Jack Jordan	1969-70	22	256	11.6
Scott Price	1967-68	22	251	11.4
12. Don Cohen	1958-59	25	283	11.3
13. Adam Ursprung	1985-86	27	278	10.3

FIELD GOAL PERCENTAGE*

Name	Year	Games	FGM	FGA	Pct.
 Dick Crossett 	1964-65	22	147	220	.668
2. Jason Graber	1991-92	28	179	262	.613
3. Morrison Teague	1987-88	26	184	311	.592
4. Rich Margison	1967-68	22	195	341	.572
Pete Stanish	1979-80	27	104	183	.568
Michael Shene	1988-89	28	127	225	.564
7. Barry Cavanaugh	1976-77	26	153	277	.552

MEN'S BASKETBALL

Alex McClearn	1990-91	25	101	187	.540	
9. Barry Cavanaugh	1977-78	24	155	288	.538	
10. Dick Crossett	1963-64	22	137	255	.537	
11. Gary Holway	1955-56	20	185	345	.536	
12. Morrison Teague	1988-89	28	214	403	.531	
13. Jason Graber	1992-93	25	196	371	.528	
14. Pete Stanish	1980-81	25	131	248	.528	
Doug Kilmer	1985-86	26	127	241	.527	
16. Mike Cinque	1985-86	27	107	204	.525	
17. Barry Cavanaugh	1978-79	27	166	318	.522	
18. Michael Shene	1989-90	29	184	353	.521	
19. John Dieckelman	1980-81	28	165	317	.521	
20. Dave Adam	1984-85	28	116	223	.520	
21. Jeff Farnsworth 1991-92 28 123 237 .51					.519	
*minimum 3.5 FG made/game						

FREE THROW PERCENTAGE*

Name	Year	Games	FTM	FTA	Pct.
 Winston Royal 	1976-77	26	71	79	.899
John Quattrocchi	1972-73	25	96	110	.873
Jason Graber	1993-94	28	156	182	.857
John Quattrocchi	1971-72	23	131	153	.856
Ed Johnson	1974-75	25	94	110	.855
Dan Croutier	1983-84	27	93	110	.845
7. John Quattrocchi	1970-71	22	74	88	.841
8. Todd Cetnar	1998-99	27	89	106	.840
Todd Cetnar	1997-98	27	81	98	.827
Todd Cetnar	1999-00	28	105	128	.820
11. Jason Graber	1992-93	25	125	153	.817
12. Jamar Wilson	2002-03	27	110	135	.815
13. John Carmello	1987-88	26	114	140	.814
14. Dan Croutier	1981-82	27	87	107	.813
15. Jason Graber	1991-92	28	129	160	.806
16. Rich Margison	1967-68	22	124	154	.805
17. Mike Cinque	1986-87	28	112	142	.789
18. Garry Murray	1993-94	28	100	127	.787
Ted Hotaling	1994-95	26	72	92	.783
20. Levi Levine	2002-03	29	76	98	.776
21. Dan Croutier	1982-83	27	68	88	.773
22. Gary Holway	1957-58	22	103	135	.763
23. Don Cohen	1958-59	26	147	193	.762
24. Gary Holway	1958-59	25	83	109	.761
25. Levi Levine	2003-04	28	73	96	.760
26. Rob Clune	1979-80	27	72	95	.758
27. Stephen Mulderry	1988-89	28	75	99	.758
28. Dick Crossett	1964-65	20	78	103	.757
29. Andre Duncan	1997-98	27	121	160	.756
30. Gary Holway	1955-56	20	127	168	.756
*minimum 2.5 FT made	e/game				

THREE-POINT FIELD GOAL PERCENTAGE*

Name	Year	Games	3FG	FGA	Pct.
 Eddie Feller 	1990-91	26	37	72	.514
Matthew McClure	1988-89	28	44	97	.454
Darrin Jahnel	1996-97	27	83	186	.446
Rich Dormer	1996-97	27	41	93	.441
5. Matthew Haggarty	1996-97	27	36	82	.439
Todd Cetnar	1996-97	27	32	73	.438
7. Dennis Walker	1989-90	29	54	124	.435
8. John Carmello	1987-88	26	37	85	.435
9. Matthew Haggarty	1998-99	28	82	190	.432
Rich Dormer	1995-96	27	43	100	.430
11. Matthew Haggarty	1999-00	28	94	219	.429
12. Sam Hopes	2000-01	26	29	68	.426
13. Andy O'Connell	1986-87	28	42	100	.420
14. E.J. Gallup	2000-01	28	93	227	.410
15. Eddie Feller	1991-92	28	33	81	.407
16. Matthew McClure	1987-88	26	31	78	.397
17. Todd Cetnar	1997-98	27	27	68	.397
18. Todd Cetnar	1998-99	27	79	199	.397
19. Levi Levine	2002-03	28	31	79	.392
20. Rich Dormer	1994-95	26	32	82	.390



21. Steve Ries	1991-92	28	31	80	.388	
22. Rhasheed Petersor	12002-03	28	64	167	.383	
23. Darrin Jahnel	1997-98	27	88	230	.383	
24. Matthew Haggarty	1997-98	27	44	118	.373	
25. Antione Johnson	2002-03	28	62	167	.371	
26. Darrin Jahnel	1995-96	27	64	174	.368	
27. Todd Cetnar	1999-00	28	77	210	.367	
28. Jamar Wilson	2002-03	27	33	92	.359	
29. Rhasheed Peterson	2001-02	28	40	112	.357	
*minimum 1.0 3FG mad	de/game					

ASSISTS

Name	Year	Games	Assists
 Mike Cinque 	1985-86	27	197
2. Mike Cinque	1986-87	28	192
Dan Croutier	1984-85	28	185
Dan Croutier	1983-84	25	178
5. Stephen Mulderry	1989-90	29	166
Stephen Sauers	1988-89	28	159
7. Gary Trevett	1974-75	25	152
8. Dan Croutier	1982-83	27	144
Dan Croutier	1981-82	27	137
Doug Kilmer	1985-86	26	136
Garry Murray	1993-94	28	136
12. Winston Royal	1979-80	27	133







Darrin Jahnel

Antione Johnson Todd Cetnar

ASSIST AVERAGE

Name	Year	Games	Assists	Avg.
 Mike Cinque 	1985-86	27	197	7.30
Dan Croutier	1983-84	25	178	7.12
Mike Cinque	1986-87	28	192	6.86
Dan Croutier	1984-85	28	185	6.61
Gary Trevett	1974-75	25	152	6.08
6. Stephen Mulderry	1989-90	29	166	5.72
7. Stephen Sauers	1988-89	28	159	5.68
8. Dan Croutier	1982-83	27	144	5.33
Doug Kilmer	1985-86	26	136	5.23
Dan Croutier	1981-82	27	137	5.07
11. Winston Royal	1979-80	27	133	4.93
12. Garry Murray	1993-94	28	136	4.86
13. Bob Markel	1994-95	26	126	4.85

STEALS

Name	Year	Games	Steals
 Garry Murray 	1993-94	28	81
Mike Cinque	1986-87	28	75
Mike Cinque	1985-86	27	74
4. Stephen Mulderry	1989-90	29	70
Garry Murray	1992-93	24	65
Jason Graber	1991-92	28	60
7. Bob Markel	1994-95	26	59
Todd Cetnar	1999-00	28	59
Jason Graber	1992-93	28	59
10. Jason Graber	1993-94	28	58
11. Dan Croutier	1982-83	27	52
E.J. Gallup	2000-01	28	52
Todd Cetnar	1997-98	27	51
Earv Opong	2001-20	28	51
15. Tom McGoldrick	1996-97	27	50

16. Stephen Sauers 28 49 1988-89 17. Todd Cetnar 1998-99 27 48

RECORD BOOK

BLOCKED SHOTS

Name	Year	Games	Blocks
1. John Dieckelman	1981-82	27	74
2. Michael Shene	1989-90	29	72
3. Dave Schloss	1998-99	28	68
4. Andre Duncan	1997-98	27	57
5. Andre Duncan	1994-95	26	51
Charles Paul	1995-96	27	51
7. Adam Ursprung	1985-86	27	50
8. Michael Shene	1990-91	26	49
Adam Ursprung	1986-87	27	46
10. John Dieckelman	1982-83	27	41
11. Andre Duncan	1995-96	27	40
John Dieckelman	1980-81	28	40
13. Andre Duncan	1996-97	27	36
14. Dave Schloss	1999-00	25	33
15. Will Brand	1999-00	28	29
Aquawasi St. Hillaire	2003-04	28	29
17. Jason Graber	1992-93	25	28
18. Ryan Brenner	1996-97	27	27
19. Michael Shene	1988-89	28	25
20. Jason Ferrier	1992-93	24	24
Tom McGoldrick	1997-98	27	24
Will Brand	2001-02	28	24
23. Joe Vukovic	1998-99	27	21
Garry Murray	1993-94	28	21
Karim Ouattara	1999-00	28	21

GAMERECORDS SCORING

Nam	ne	Opponent	FG	FT	PTS
1. (Gary Holway	Utica (2-27-57)	16-24	8-9	40
2	Jamar Wilson	New Hamp. (2-16-03)	14-17	11-14	39
3	John Rookwood	New Paltz (12-18-56)	15	8-10	38
[Dan Zeh	Marist (12-19-64)	15	8-11	38
F	Rich Margison	R.I.T. (1-12-68)	14-22	10-11	38
6. E	Barry Cavanaugh	Hamilton (3-2-76)	16-20	4-5	36
Е	Barry Cavanaugh	Hamilton (3-1-78)	16-20	4-6	36
E	E.J. Gallup	Siena (11-27-01)	12-22	5-6	36
9. (Gary Holway	Hillyer (2-15-56)	14	7	35
[Oon Cohen	Pace (12-5-59)	13-28	9-12	35
[Dick Crossett	Montclair St. (12-1-64)	15-20	5-6	35
1	Mike Crocco	Buffalo (12-11-65)	11-19	13-15	35
	Jason Graber	Potsdam (2-19-94)	11-21	11-11	35

INDIVIDUAL RECORDS

Points:	
Game:	40, Gary Holway (vs. Utica, 2-27-57)
	39, Jamar Wilson (vs. New Hampshire, 2-16-03)
Half:	29, Gary Holway (vs. Hillyer, 2-15-56, 2nd half)
Game/Freshman:	39, Jamar Wilson (vs. New Hampshire, 2-16-03)
	36, Barry Cavanaugh (vs. Hamilton, 3-2-76)
Season:	568, Jason Graber (93-94)
Senior:	568, Jason Graber (93-94)
Junior:	537, Jason Graber (92-93)
Sophomore:	489, Jason Graber (91-92)
Freshman:	509 Jamar Wilson (02-03)

Freshman: 509, Jamar Wilson (02-03) 1,851, Gary Holway (55-59) Career: Season Avg.: 24.9, Gary Holway (55-56) 21.0, Rich Margison (1,409 in 67, 66-69) Career Avg.:

20+ Games: 47, Gary Holway (55-59) 11, Gary Holway (55-59) 30+ Games:

Consecutive Double Figure Games: 67, Rich Margison (66-69)

Field Goals:

16, Rich Margison (vs. Pratt, 2-24-68, 22 att.) Game:

Barry Cavanaugh

(vs. Hamilton, 3-2-76, 20 att.)





RECORD BOOK MEN'S BASKETBALL Dave Schloss (vs. Yale, 1-31-00) Barry Cavanaugh (vs. Hamilton, 3-1-78, 20 att.) 74, John Dieckelman (81-82) Season: Barry Cavanaugh Career: 184, Andre Duncan (94-98) (vs. C.W. Post, 1-27-79, 19 att.) Season Avg.: 2.74, John Dieckelman (74 in 27, 81-82) Season: 214, Morrison Teague (88-89) Career Avg.: 1.89, John Dieckelman (155 in 82, 80-83) 708, Gary Holway (55-59) Career: Game Att.: 32, Don Cohen Three-Point Field Goals: (vs. Oneonta State, 12-5-60, 10 made) 9, E.J. Gallup Game: (vs. Army, 2-3-01, 14 att.) Season Att.: 455, Don Cohen (60-61) 94, Matthew Haggarty (99-00) Career Att.: 1,425, Gary Holway (55-59) Season: 256, Matthew Haggarty (99-00) Season Pct.: .668, Dick Crossett (147-220, 64-65) Career: Game Att.: 15, E. J. Gallup Free Throws: (vs. Lafayette, 11-17-01, 6 made) Game: 15, Jim Oppedisano 15, E.J. Gallup (vs. Central Connecticut, 2-10-62, 20 att.) (vs. Syracuse, 12-2-01, 2 made) Rich Margison Season Att.: 230, Darrin Jahnel (97-98) Career Att.: 627, Darrin Jahnel (94-98) (vs. Oswego, 3-4-69, 20 att.) John Carmello Game Pct.: 1.000, Eddie Feller (5-5 vs. Union, 11-22-91) Season Pct.: (vs. Staten Island, 12-30-87, 16 att.) .514, Eddie Feller (37-72, 90-91) Career Pct.: .448, Eddie Feller (86-192, 88-92) 147, Don Cohen (59-60) Season: 435, Gary Holway (55-59) Career: 20, Jim Oppedisano Game Att.: **TEAM RECORDS** (vs. Central Connecticut, Points: 2-10-62, 15 made) Game: 119, (vs. Pace, 1-20-56) Rich Margison Half: 68, (vs. Buffalo State, 2-23-80) (vs. Oswego, 3-4-69, 15 made) Season: 2,231, (89-90 in 29 games) Season Att.: 210, Jim Oppedisano (61-62) Season Avg.: 82.2, (1,808 in 22, 56-57) Career Att.: 579, Gary Holway (55-59) Game/Opponent: 109, (Wagner, 3-7-69) Game Pct.: 1.000, Jason Graber 109, (Syracuse, 12-28-02) (13-13 vs. St. John Fisher, 3-5-94) Jason Graber (13-13 vs. Field Goals: Richard Stockton, 3-11-94) 48, (vs. Pace, 1-20-56) Game: Jim Oppedisano (11-11 vs. Merrimack, 2-8-63) (vs. New Paltz, 2-27-74) Jason Graber (11-11 vs. Potsdam, 2-19-94) 894, (84-85, 28 games) Season: .899, Winston Royal (71-79, 76-77) Season Pct.: Season Pct.: .490, (764-1,560, 87-88) Consecutive: 39, Garry Murray (93-94) Free Throws: Rebounds: Season: 505, (60-61, 28 games) Game: 28, Gary Holway (vs. Utica, 2-27-57) Game Pct.: 1.000, (28-28 vs. Potsdam, 2-19-94) Season: 462. Don Cohen (60-61) Season Pct.: .785, (456-581, 93-94) Senior: 462, Don Cohen (60-61) 419, Don Cohen (60-61) Junior: Three-Point Field Goals: 339, Gary Holway (56-57) Sophomore: 15, (vs. New Haven, 1-25-97, 25 att.) Game: 316, Gary Holway (55-56) Freshman: (vs. St. Thomas, 11-29-97, 31 att.) 1,317, Don Cohen (57-61) Career: (vs. So. Conn. St., 12-5-98, 27 att.) 16.5, Don Cohen (462 in 28, 60-61) Season Avg.: (vs. Bridgeport, 1-11-99, 23 att.) Career Avg.: 13.8, Gary Holway (1,225 in 89, 55-59) Game Att.: 38, (vs. Stony Brook, 2-13-99, 12 made) Season: 255. (98-99) Assists: Season Att.: 683, (98-99) 15, Stephen Sauers (vs. Trinity, 2-27-88) Game: .700, (7-10 vs. Old Westbury, Game Pct.: Season: 197, Mike Cinque (85-86) 2-15-92) Senior: 192, Mike Cinque (86-87) Season Pct.: .406, (89-219, 87-88) 197, Mike Cinque (85-86) Junior: Sophomore: 152, Gary Trevett (74-75) Miscellaneous: Freshman: 137, Dan Croutier (81-82) Rebounds/Season: 1,228, (84-85, 28 games) 644, Dan Croutier (81-85) Career: Assists/Season: 601, (89-90, 29 games) Season Avg.: 7.30, Don Cohen (197 in 27, 85-86) Steals/Game: 23, (vs. Castleton State, 11-30-94) Career Avg.: 7.07, Mike Cinque (389 in 55, 85-87) 333, (93-94, 28 games) Steals/Season: Blocked Shots/Season: 134, (95-96, 27 games) Steals: Wins/Season: 25, (93-94, 25-3)

8, Jason Graber Game:

(vs. Montclair State, 1-4-92)

Jason Graber (vs. Cortland, 1-23-93)

Season: 81, Garry Murray (93-94) Career:

207, Garry Murray (90-94) Season Avg.: 2.89, Garry Murray (81 in 28, 93-94)

2.71, Mike Cinque (149 in 55, 85-87) Career Avg.:

Blocked Shots:

6, Jason Ferrier (vs. SUNY-Utica, 2-2-93) Game:

Andre Duncan (vs. Barry, 11-28-97) Dave Schloss (vs. Molloy, 11-28-98)



Losses/Season:

Consecutive Wins:

Consecutive Losses:

Won/Lost Pct.:

Victory Margin:

Loss Margin:

Longest Game:



23, (2003-04, 5-23)

16, (11-30-93 -- 2-8-94)

18, (12-1-21 -- 1-20-23)

50, (Albany 94, Utica 44, 2-27-57)

45, (Wagner 109, Albany 64, 3-7-69)

4OT, (Buffalo 65, Albany 57, 2-22-80)

(Albany 109, Geneseo 59, 12-10-61) (Albany 107, Bridgeport 57, 12-7-96)

(Utah State 88, Albany 43, 12-29-00)

.909, (26-27, 10-1)

Game 1 -- SACRED HEART November 19 (Fri.) - 7:00 ET William H. Pitt Center, Fairfield, Conn.





Dave Bike

GENERAL INFORMATION

Location: Fairfield, Conn. Enrollment: 6,200 President: Dr. Anthony J. Cernera Nickname: Pioneers Colors: Scarlet, White Affiliation: NCAA Division I Conference: Northeast Arena (capacity): William H. Pitt Center (2,100) Director of Athletics: C. Donald Cook Office Phone: (203) 365-7649

COACHING STAFF

Head Coach: Dave Bike (Sacred Heart '69) Record at Sacred Heart: 412-348 (26 years) Career Record: 412-348 (26 years) Basketball Office Phone: (203) 371-7848 Assistant Coaches: Johnny Kidd (Central Connecticut State '93), Keith Bike (Hartford '98)

TEAM OUTLOOK

2003-04 Overall Record: 12-15 2003-04 Conference Record: 8-10 (tie, eighth place) Letterwinners Returning/ Lost: 8/5 Starters Returning/Lost: 2/3 Top Returnees: Kibwe Trim (Jr., F/C, 6-10, 10.6 ppg), Joey Henley (So., F, 6-6, 8.7 ppg), Jarrid Frye (So., 6-3, G, 6.6 ppg) Key Losses: Maurice Bailey (20.1 ppg), Omar Wellington (9.8 ppg), James Samuels (7.2 ppg)

SERIES HISTORY

Series Record: Sacred Heart leads, 6-3. Series Streak: Sacred Heart - 1. Last Meeting: Sacred Heart 75, Albany 69, on December 20, 2003, at Recreation and Convocation Center, Albany, N.Y.

MEDIA INFORMATION

Basketball Sports Information Director: Gene Gumbs Office Phone: (203) 396-8127 Home Phone: (860) 805-7957 SID Fax: (203) 371-7889 E-Mail: gumbsg@ sacredheart.edu Basketball Press Row: (203) 396-8112

2004-05 SACRED HEART SCHEDULE

Nov 19	UAlbany	Jan. 22	Quinnipiac
	,		
Nov. 22	at Army	Jan. 24	at Fairleigh Dickinson
Nov. 24	at Lehigh	Jan. 29	Wagner
Nov. 27	at Penn State	Jan. 31	Monmouth
Dec. 1	Yale	Feb. 3	at Quinnipiac
Dec. 4	at Mount St. Mary's	Feb. 5	at Long Island
Dec. 9	at Columbia	Feb. 11	at Central Conn.
Dec. 22	at Washington	Feb. 15	St. Francis, N.Y.
Dec. 28	at Connecticut	Feb. 17	Robert Morris
Dec. 30	at Monmouth	Feb. 19	Long Island
Jan. 8	Mount St. Mary's	Feb. 24	at St. Francis, Pa.
Jan. 10	Fairleigh Dickinson	Feb. 26	at Robert Morris
Jan. 12	at Harvard	Feb. 28	St. Francis, Pa.
Jan. 15	at St. Francis, N.Y.	Mar. 3-9	at NEC Tournament
Jan. 17	Central Conn.		

Game 2 -- SIENA November 23 (Tues.) - 7:00 ET Pepsi Arena, Albany, N.Y.





Rob Lanier

GENERAL INFORMATION

Location: Loudonville, N.Y. Enrollment: 2,700 President: Fr. Kevin E. Mackin, O.F.M. Nickname: Saints Colors: Green, Gold Affiliation: NCAA Division I Conference: Metro Atlantic Athletic Conference (MAAC) Arena (capacity): Pepsi Arena (15,500) Director of Athletics: John D'Argenio Office Phone: (518) 783-2450

COACHING STAFF

Head Coach: Rob Lanier (St. Bonaventure '90) Record at Siena: 54-46 (3 years) Career Record: 54-46 (3 years) Basketball Office Phone: (518) 783-2551 Assistant Coaches: Steve Curran (Merrimack '92), Brian Fruscio (Ithaca '90), Cameron Newbauer (Indiana-Fort Wayne '01)

TEAM OUTLOOK

2003-04 Overall Record: 14-16 2003-04 Conference Record: 9-9 (sixth place) Letterwinners Returning/Lost: 7/ 5 Starters Returning/Lost: 3/2 Top Returnees: Michael Haddix (Jr., F, 6-6, 15.6 ppg), Tommy Mitchell (Sr., G, 6-3, 10.4 ppg), Antoine Jordan (Jr., F, 6-4, 9.4 ppg), Mike Beers (So., G, 6-2, 5.1 ppg) **Key Losses:** Austin Andrews (9.3 ppg), Justin Miller (9.1 ppg)

SERIES HISTORY

Series Record: Siena leads, 26-17. Series Streak: Siena -3. Last Meeting: Siena 71, Albany 50, on November 21, 2003, at Pepsi Arena, Albany, N.Y.

MEDIA INFORMATION

Basketball Sports Information Director: Jason Rich Office Phone: (518) 783-2411 Home Phone: (518) 542-7240 SID Fax: (518) 783-2992 E-Mail: jrich@siena.edu Basketball Press Row: (518) 487-2251

2004-05 SIENA SCHEDULE						
	Nov. 17	Oregon State	Jan.	22	at Fairfield	
	Nov. 18	at BCA Classic	Jan.	24	at St. Peter's	
	Nov. 19	at BCA Classic	Jan.	27	Niagara	
	Nov. 23	UAlbany	Jan.	29	at Rider	
	Nov. 27	Syracuse	Feb.	1	Manhattan	
	Dec. 5	at Winthrop	Feb.	5	at Canisius	
	Dec. 9	at Manhattan	Feb.	7	at Niagara	
	Dec. 11	Iona	Feb.	10	Loyola, Md.	
	Dec. 14	at Youngstown State	Feb.	15	St. Peter's	
	Dec. 23	at Fordham	Feb.	18	Marist	
	Dec. 28	Vermont	Feb.	20	Rider	
	Jan. 2	at Monmouth	Feb.	24	at Loyola, Md.	
	Jan. 7	at Marist	Feb.	26	at Iona	
	Jan. 12	Fairfield	Mar.	4-7	at MAAC	
	Jan. 15	Pennsylvania			Championship	
	Jan. 17	Canisius				



Game 3 -- WAGNER November 27 (Sat.) - 2:00 ET Spiro Sports Center, Staten Island, N.Y.





Mike Deane

GENERAL INFORMATION

Location: Staten Island, N.Y. Enrollment: 2,000 President: Dr. Richard Guarasci Nickname: Seahawks Colors: Green, White Affiliation: NCAA Division I Conference: Northeast Arena (capacity): Spiro Sports Center (2,100) **Director of Athletics:** Walt Hameline **Office Phone:** (718) 390-3433

COACHING STAFF

Head Coach: Mike Deane (Potsdam '74) Record at Wagner: 13-16 (one year) Career Record: 356-236 (20 years) Basketball Office Phone: (718) 390-3300 Associate Head Coach: Jim Meil (Lehigh '82) Assistant Coach: Sean Rivers (Oneonta '92)

TEAM OUTLOOK

2003-04 Overall Record: 13-16 2003-04 Conference Record: 10-8 (tie, sixth place) Letterwinners Returning/ Lost: 8/5 Starters Returning/Lost: 2/3 Top Returnees: Sean Munson (Sr., F, 6-8, 9.1 ppg), Jamal Webb (So., G, 6-5, 6.0 ppg), DeEarnest McLemore (Jr., G, 6-3, 3.2 ppg) Key Losses: Nigel Wyatte (13.7 ppg), Teoine Carroll (11.9 ppg), Courtney Pritchard (10.2 ppg)

SERIES HISTORY

Series Record: Wagner leads, 3-0. Series Streak: Wagner - 3. Last Meeting: Wagner 69, Albany 59, on December 30, 2003, at Recreation and Convocation Center, Albany, N.Y.

MEDIA INFORMATION

Basketball Sports Information Director: Ben Shove Office Phone: (718) 390-3227 Home Phone: (718) 273-3054 SID Fax: (718) 390-3347 E-Mail: bshove@wagner.edu Basketball Press Row: (718) 420-4433

2004-05 WAGNER SCHEDULE

Nov. 20	at St. John's	Jan. 22	at St. Francis, Pa.
Nov. 23	at American	Jan. 24	at Robert Morris
Nov. 27	UAlbany	Jan. 27	Fairleigh Dickinson
Nov. 30	Brown	Jan. 29	at Sacred Heart
Dec. 4	Long Island	Jan. 31	Quinnipiac
Dec. 19	at Iowa State	Feb. 4	Mount St. Mary's
Dec. 21	at Northern Iowa	Feb. 7	Central Conn.
Dec. 23	at Drake	Feb. 10	at Mount St. Mary's
Dec. 30	at Stony Brook	Feb. 12	at St. Francis, N.Y.
Jan. 2	Lehigh	Feb. 16	at Quinnipiac
Jan. 5	Monmouth	Feb. 21	at Monmouth
Jan. 10	at Long Island	Feb. 25	St. Francis, N.Y.
Jan. 15	St. Francis, Pa.	Feb. 28	at Fairleigh Dickinson
Jan. 17	Robert Morris	Mar. 3-9	at NEC Tournament

Game 4 -- LEHIGH November 30 (Tue.) - 7:00 ET Stabler Arena, Bethlehem, Pa.





Billy Taylor

GENERAL INFORMATION

Location: Bethlehem, Pa. Enrollment: 4,700 President: Dr. Gregory C. Farrington Nickname: Mountain Hawks Colors: Brown, White Affiliation: NCAA Division I Conference: Patriot League Arena (capacity): Stabler Arena (5,600) Director of Athletics: Joe Sterrett Office Phone: (610) 758-4320

COACHING STAFF

Head Coach: Billy Taylor (Notre Dame '95) Record at Lehigh: 36-23 (2 years) Career Record: 36-23 (2 years) Basketball Office Phone: (610) 758-4188 Assistant Coaches: Brett Reed (Eckerd '95), Bob Simmons (Wilkes '93), Matt Logie (Lehigh '03)

TEAM OUTLOOK

2003-04 Overall Record: 20-11 (NCAA First Round) 2003-04 Conference Record: 10-4 (tie, first place) Letterwinners Returning/Lost: 9/3 Starters Returning/Lost: 4/1 Top Returnees: Jose Olivero (So., G, 6-1, 11.6 ppg), Jason Mgebroff (So., C, 6-10, 7.0 ppg), Earl Nurse (Sr., F, 6-7, 6.2 ppg), Kyle Neptune (So., G, 6-5, 5.9 ppg) Key Losses: Austen Rowland (15.5 ppg), Ra Tiah (6.3 ppg)

SERIES HISTORY

Series Record: Albany leads, 2-1. Series Streak: Albany - 2. Last Meeting: Albany 63, Lehigh 55 (OT), on December 22, 2003, at Recreation and Convocation Center, Albany, N.Y.

MEDIA INFORMATION

Basketball Sports Information Director: Jeff Tourial or Mike Stagnitta Office Phone: (610) 758-3158 SID Fax: (610) 758-4407 E-Mail: jat8@lehigh.edu or mis3@ lehigh.edu Basketball Press Row: (610) 758-4903/4933

2004-05 LEHIGH SCHEDULE

	2004-03	LLINGII SCIIL	DOLL
Nov. 19	at Penn State	Jan. 15	at Navy
Nov. 21	at Long Island	Jan. 21	at Colgate
Nov. 24	Sacred Heart	Jan. 23	at Bucknell
Nov. 27	Dartmouth	Jan. 28	Army
Nov. 30	UAlbany	Jan. 30	Holy Cross
Dec. 3	at Stony Brook	Feb. 3	Colgate
Dec. 6	Columbia	Feb. 5	Bucknell
Dec. 15	Eastern	Feb. 11	at Army
Dec. 18	at Harvard	Feb. 13	at Holy Cross
Dec. 21	at Xavier	Feb. 19	Navy
Dec. 29	at Towson	Feb. 23	American
Jan. 2	at Wagner	Feb. 26	at Lafayette
Jan. 4	Cornell	Mar. 4-11	at Patriot
Jan. 8	at American		Tournament





Jan. 12 Lafayette

Game 5 -- ARMY December 6 (Mon.) - 7:00 ET Christl Arena, West Point, N.Y.





Jim Crews

GENERAL INFORMATION

Location: West Point, N.Y. Enrollment: 4,000 Superintendent: Lt. Gen. William J. Lennox Jr. Nickname: Black Knights, Cadets Colors: Black, Gold & Gray Affiliation: NCAA Division I Conference: Patriot League Arena (capacity): Christl Arena (5,043) Director of Athletics: Rick Greenspan Office Phone: (845) 938-3701

COACHING STAFF

Head Coach: Jim Crews (Indiana '76) Record at Army: 11-43 (2 years) Career Record: 305-252 (19 years) Basketball Office Phone: (845) 938-2419 Assistant Coaches: Chris Hollender (Evansville '98), Clay Nunley (Goucher '98), Mark Sembrowich (St. Thomas '92), Mike Blaine (Johns Hopkins '03)

TEAM OUTLOOK

2003-04 Overall Record: 6-21 2003-04 Conference Record: 3-11 (seventh place) Letterwinners Returning/ Lost: 13/5 Starters Returning/Lost: 2/3 Top Returnees: Matt Bell (So., G, 6-1, 6.5 ppg), Travis Owsley (So., G, 5-11, 5.4 ppg), Colin Harris (So., F, 6-7, 3.7 ppg), Marshall Jackson (So., G, 6-0, 3.2 ppg) Key Losses: Josh Wilson (11.2 ppg), Sean O'Keefe (6.5 ppg)

SERIES HISTORY

Series Record: Albany leads, 4-3. Series Streak: Albany -2. Last Meeting: Albany 68, Army 62, on December 5, 2003, at Recreation and Convocation Center, Albany, N.Y.

MEDIA INFORMATION

Basketball Sports Information Director: Mike Albright Office Phone: (845) 938-6871 Home Phone: (845) 562-5443 E-mail: michael.albright@usma.edu SID Fax: (845) 446-2556 Basketball Press Row: (845) 938-4441

2004-05 ARMY SCHEDULE

	200:00 /			_
Nov. 20	The Citadel	Jan.	15	at Bucknell
Nov. 22	Sacred Heart	Jan.	21	American
Nov. 24	at Stony Brook	Jan.	23	Navy
Nov. 28	at New Hampshire	Jan.	28	at Lehigh
Dec. 1	Polytechnic	Jan.	30	at Lafayette
Dec. 4	at St. Francis, N.Y.	Feb.	3	at American
Dec. 6	UAlbany	Feb.	6	at Navy
Dec. 9	New York Maritime	Feb.	11	Lehigh
Dec. 19	at Notre Dame	Feb.	13	Lafayette
Dec. 30	at Fairleigh Dickinson	Feb.	19	Bucknell
Jan. 2	Cornell	Feb.	23	Colgate
Jan. 4	Columbia	Feb.	26	at Holy Cross
Jan. 8	at Colgate	Mar.	4-1	1 at Patriot
Jan. 12	Holy Cross			Tournament

Game 6 -- LONG ISLAND December 8 (Wed.) - 7:00 ET St. Rose's Nolan Gymnasium, Albany, N.Y.





Jim Ferry

GENERAL INFORMATION

Location: Brooklyn, N.Y. Enrollment: 11,000 President: Dr. David J. Steinberg Nickname: Blackbirds Colors: Black, Silver & Royal Blue Affiliation: NCAA Division I Conference: Northeast Arena (capacity): Schwartz Athletic Center (1,000) Director of Athletics: John Suarez Office Phone: (718) 488-1030

COACHING STAFF

Head Coach: Jim Ferry (Keene State '90) Record at Long **Island:** 17-38 (2 years) **Career Record:** 121-57 (6 years) Basketball Office Phone: (718) 488-3499 Assistant Coaches: Andy Johnston (New Hampshire '87), Pat Quinn (Colby-Sawyer '98), Lenny Pitt, John O'Carroll

TEAM OUTLOOK

2003-04 Overall Record: 8-19 2003-04 Conference Record: 4-14 (11th place) Letterwinners Returning/Lost: 8/3 Starters Returning/Lost: 3/2 Top Returnees: James Williams (So., G, 5-10, 11.5 ppg), Esa Maki-Tulokas (So., F, 6-7, 8.4 ppg), Derek Bell (Sr., F, 6-7, 6/9 ppg), Eugene Kotorobai (So., F, 6-5, 6.6 ppg) Key Losses: Raymond Edwards (12.5 ppg), Brandon Thomas (12.3 ppg)

SERIES HISTORY

Series Record: Long Island leads, 3-0. Series Streak: Long Island - 3. Last Meeting: Long Island 78, Albany 65, on December 10, 2003, at Schwartz Athletic Center, Brooklyn, N.Y.

MEDIA INFORMATION

Basketball Sports Information Director: Stacey Brann Office Phone: (718) 488-1420 Home Phone: (917) 748-2010 SID Fax: (718) 488-3302 E-Mail: stacey.brann@ liu.edu Basketball Press Row: (718) 488-3338

2004-05 LONG ISLAND SCHEDULE

2004 00 EONO IOEAND				ILDOLL
Nov. 21	Lehigh	Jan.	19	at Fairleigh Dickinson
Nov. 24	at Columbia	Jan.	22	at Central Conn.
Nov. 30	at Boston College	Jan.	24	Mount St. Mary's
Dec. 4	at Wagner	Jan.	29	at Quinnipiac
Dec. 8	at UAlbany	Jan.	31	Fairleigh Dickinson
Dec. 11	Hartford	Feb.	3	at Monmouth
Dec. 19	Old Westbury	Feb.	5	Sacred Heart
Dec. 22	Harvard	Feb.	10	at St. Francis, N.Y.
Dec. 28	at Arizona State Classic	Feb.	12	Quinnipiac
Dec. 29	at Arizona State Classic	Feb.	17	St. Francis, Pa.
Jan. 5	at St. Francis, Pa.	Feb.	19	at Sacred Heart
Jan. 10	Wagner	Feb.	24	Robert Morris
Jan. 12	St. Francis, N.Y.	Feb.	28	at Mount St. Mary's
Jan. 15	Monmouth	Mar.	3-9	at NEC Tournament





HARTFORD

Game 7 -- December 18 (Sat.) - Hartford, Conn., 2:00 ET Game 18 -- February 27 (Thu.) - Albany, N.Y., 7:00 ET





Larry Harrison

GENERAL INFORMATION

Location: West Hartford, Conn. Enrollment: 4,533
President: Walter Harrison Nickname: Hawks Colors:
Scarlet, White Affiliation: NCAA Division I Conference:
America East Arena (capacity): Reich Family Pavilion
(3,977) Director of Athletics: Pat Meiser-McKnett Office
Phone: (860) 768-4989

COACHING STAFF

Head Coach: Larry Harrison (Pittsburgh '78) Record at Hartford: 46-72 (4 years) Career Record: 46-72 (4 years) Basketball Office Phone: (860) 768-4653 Assistant Coaches: Al Seibert (Fredonia '85), Chris Pompey (Pittsburgh '84), Jared Grasso (Quinnipiac '02)

TEAM OUTLOOK

2003-04 Overall Record: 12-17 2003-04 Conference Record: 6-12 (sixth place) Letterwinners Returning/Lost: 8/6 Starters Returning/Lost: 4/1 Top Returnees: Aaron Cook (Jr., G, 6-1, 15.0 ppg), Charles Ford (Jr., G, 5-11, 9.2 ppg), Bo Taylor (So., G/F, 6-4, 7.5 ppg), Rich Baker (So., G, 6-1, 4.6 ppg) Key Losses: Ryan Stys (13.3 ppg), Jerell Parker (8.5 ppg)

SERIES HISTORY

Series Record: Albany leads, 6-5. Series Streak: Albany - 1. Last Meeting: Albany 77, Hartford 59, on February 21, 2004, at Recreation and Convocation Center, Albany, N.Y.

MEDIA INFORMATION

Basketball Sports Information Director: David Longolucco Office Phone: (860) 768-4620 Home Phone: (860) 632-9663 SID Fax: (860) 768-4068 E-Mail: longolucc@hartford.edu Basketball Press Row: (860) 768-5042

2004-05 HARTFORD SCHEDULE

Nov. 19	at William & Mary Tour.	Jan. 19	Maine
Nov. 20	at William & Mary Tour.	Jan. 23	New Hampshire
Dec. 2	Dartmouth	Jan. 27	at UAlbany
Dec. 6	at Brown	Jan. 30	Vermont
Dec. 11	Long Island	Feb. 2	at Binghamton
Dec. 18	UAlbany	Feb. 5	Boston U.
Dec. 23	at Arkansas	Feb. 9	at Northeastern
Dec. 29	at WisGreen Bay Tour.	Feb. 12	Stony Brook
Dec. 30	at WisGreen Bay Tour.	Feb. 17	at New Hampshire
Jan. 2	at Vermont	Feb. 19	at Maine
Jan. 4	Longwood	Feb. 24	Binghamton
Jan. 6	at Boston U.	Feb. 27	at UMBC
Jan. 9	UMBC	Mar. 5-13	3 at America East
Jan. 12	Northeastern		Tournament
Jan. 15	at Stony Brook		

Game 8 -- VILLANOVA December 22 (Wed.) - 7:30 ET The Pavilion, Villanova, Pa.





Jay Wright

GENERAL INFORMATION

Location: Villanova, Pa. Enrollment: 6,295 President: Rev. Edmund J. Dobbin, O.S.A. Nickname: Wildcats Colors: Blue, White Affiliation: NCAA Division I Conference: Big East Arena (capacity): The Pavilion (6,500) & Wachovia Center (20,444) Director of Athletics: Vince Nicastro Office Phone: (610) 519-4110

COACHING STAFF

Head Coach: Jay Wright (Bucknell '83) Record at Villanova: 52-46 (3 years) Career Record: 174-131 (10 years) Basketball Office Phone: (610) 519-4140 Assistant Coaches: Brett Gunning (UNLV '94), Fred Hill, Jr. (Montclair State '81), Ed Pinckney (Villanova '85)

TEAM OUTLOOK

2003-04 Overall Record: 18-17 (NIT Quarterfinals) 2003-04 Conference Record: 6-10 (11th place) Letterwinners Returning/Lost: 12/2 Starters Returning/Lost: 5/0 Top Returnees: Allan Ray (Jr., G, 6-2, 17.3 ppg), Curtis Sumpter (Jr., F, 6-7, 14.3 ppg), Randy Foye (Jr., G, 6-3, 13.5 ppg), Mike Nardi (So., G, 6-0, 9.9 ppg), Jason Fraser (Jr., F/C, 6-9, 7.1 ppg), Will Sheridan (So., F, 6-8, 4.5) Key Losses: Andreas Bloch (3.7 ppg), Derrick Snowden (2.9 ppg)

SERIES HISTORY

Series Record: DNP. Series Streak: First Meeting.

MEDIA INFORMATION

Basketball Sports Information Director: Mike Sheridan **Office Phone:** (610) 519-4120 **Home Phone:** (315) 824-3637 **SID Fax:** (610) 519-7323 **E-Mail:** michael.sheridan @villanova.edu **Basketball Press Row:** (610) 519-7290

2004-05 VILLANOVA SCHEDULE

	2004-03 VILLANOVA SCHEDULE							
Nov. 23	UMBC	Jan.	29	at Rutgers				
Dec. 4	Temple	Feb.	2	at Connecticut				
Dec. 7	Monmouth	Feb.	5	Providence				
Dec. 11	at La Salle	Feb.	7	at St. Joseph's				
Dec. 14	Fordham	Feb.	12	Syracuse				
Dec. 22	UAlbany	Feb.	15	Bucknell				
Dec. 27	Middle Tennessee	Feb.	17	at Seton Hall				
Dec. 31	Pennsylvania	Feb.	20	Pittsburgh				
Jan. 5	West Virginia	Feb.	23	Boston College				
Jan. 8	at Notre Dame	Feb.	27	at Georgetown				
Jan. 11	at Providence	Mar.	2	Seton Hall				
Jan. 15	Georgetown	Mar.	5	at St. John's				
Jan. 19	at Boston College	Mar.	9-1	2 at Big East				
Jan. 22	Kansas			Tournament				
Jan. 26	Notre Dame							





Game 9 -- SYRACUSE December 28 (Tue.) - 7:00 ET Carrier Dome, Syracuse, N.Y.





Jim Boeheim

GENERAL INFORMATION

Location: Syracuse, N.Y. Enrollment: 10,000 Chancellor: Nancy Cantor Nickname: Orange Color: Orange Affiliation: NCAA Division I Conference: Big East Arena (capacity): Carrier Dome (33,000) Director of Athletics: John "Jake" Crouthamel Office Phone: (315) 443-2385

COACHING STAFF

Head Coach: Jim Boeheim (Syracuse '66) Record at Syracuse: 676-234 (28 years) Career Record: 676-234 (28 years) Basketball Office Phone: (315) 443-2082 Assistant Coaches: Bernie Fine (Syracuse '67), Mike Hopkins (Syracuse '93), Robert Murphy (Central State '96)

TEAM OUTLOOK

2003-04 Overall Record: 23-8 (NCAA Phoenix Regional) 2003-04 Conference Record: 11-5 (tie, third place) Letterwinners Returning/Lost: 10/6 Starters Returning/Lost: 5/0 Top Returnees: Hakim Warrick (Sr., F, 6-8, 19.8 ppg), Gerry McNamara (Jr., G, 6-2, 17.2 ppg), Josh Pace (Sr., G, 6-5, 9.5 ppg), Craig Forth (Sr., C, 7-0, 5.7 ppg), Demetrius Nichols (So., F, 6-8, 4.2 ppg) Key Losses: Jeremy McNeil (3.0 ppg)

SERIES HISTORY

Series Record: Syracuse leads, 6-0. **Series Streak:** Syracuse - 6. **Last Meeting:** Syracuse 109, Albany 79, on December 28, 2002, at Carrier Dome, Syracuse, N.Y.

MEDIA INFORMATION

Basketball Sports Information Director: Pete Moore Office Phone: (315) 443-2608 SID Fax: (315) 443-2076 E-mail: pimoore@syr.edu Basketball Press Row: (315) 443-4241

2004-05 SYRACUSE SCHEDULE

Nov. 11	Northern Colorado	Jan. 10 at Notre Dame
Nov. 12	Coaches vs. Cancer Trn.	Jan. 15 at Providence
Nov. 18	Coaches vs. Cancer Trn.	Jan. 18 Georgetown
Nov. 19	Coaches vs. Cancer Trn.	Jan. 22 West Virginia
Nov. 27	at Siena	Jan. 24 at Rutgers
Dec. 1	St. Bonaventure	Jan. 29 at Pittsburgh
Dec. 3	Colgate	Feb. 5 Notre Dame
Dec. 7	Oklahoma State (MSG)	Feb. 7 Connecticut
Dec. 11	Binghamton	Feb. 12 at Villanova
Dec. 18	Drexel	Feb. 14 Pittsburgh
Dec. 20	Cornell	Feb. 19 at Boston College
Dec. 22	Rice	Feb. 23 St. John's
Dec. 28	UAlbany	Feb. 26 Providence
Dec. 30	Hofstra	Mar. 5 at Connecticut
Jan. 5	at St. John's	Mar. 9-12 at Big East
Jan. 8	Seton Hall	Tournament

Game 10 -- DARTMOUTH December 30 (Thu.) - 7:00 ET Recreation and Convocation Center, Albany, N.Y.





Terry Dunn

GENERAL INFORMATION

Location: Hanover, N.H. Enrollment: 4,200 President: James Wright Nickname: Big Green Colors: Dartmouth Green, White Affiliation: NCAA Division I Conference: Ivy League Arena (capacity): The Leede Arena (2,100) at The John W. Berry Sports Center Director of Athletics: Josie Harper Office Phone: (603) 646-2465

COACHING STAFF

Head Coach: Terry Dunn (Northern Colorado '77) Record at Dartmouth: First Season Career Record: First Season Basketball Office Phone: (603) 646-2482 Assistant Coaches: Shay Berry (Central Connecticut State '89), Tommy Deffebaugh (Drury '85)

TEAM OUTLOOK

2003-04 Overall Record: 3-25 2003-04 Conference Record: 1-13 (eighth place) Letterwinners Returning/Lost: 11/1 Starters Returning/Lost: 5/0 Top Returnees: Leon Pattman (So., G, 6-2, 13.2 ppg), David Gardner (Sr., C, 6-10, 8.9 ppg), Steve Callahan (Sr., G, 6-3, 7.9 ppg), Michael Lang (Jr., G, 6-3, 7.8 ppg), Michael McLaren (Sr., G/F, 6-3, 7.0 ppg) Key Losses: Scott Klingbeil (4.9 ppg)

SERIES HISTORY

Series Record: Dartmouth leads, 4-2. Series Streak: Albany - 1. Last Meeting: Albany 85, Dartmouth 84 (3OT), on January 25, 2003, at Recreation and Convocation Center, Albany, N.Y.

MEDIA INFORMATION

Basketball Sports Information Director: Kathy Slattery or Josh Kessler Office Phone: (603) 646-2468 SID Fax: (603) 646-1286 E-Mail: kathy.slattery@dartmouth.edu Basketball Press Row: (603) 646-1088 or 646-2311

2004-05 DARTMOUTH SCHEDULE

	2004-03 DAKTWOOTH SCHEDULE					
Nov. 23	Quinnipiac	Jan. 17	Colgate			
Nov. 27	at Lehigh	Jan. 29	at Columbia			
Nov. 29	Maine	Jan. 30	at Cornell			
Dec. 2	at Hartford	Feb. 4	Princeton			
Dec. 9	Keene State	Feb. 5	Pennsylvania			
Dec. 11	New Hampshire	Feb. 11	at Yale			
Dec. 17	Hofstra	Feb. 12	at Brown			
Dec. 20	at UC-Davis	Feb. 18	Cornell			
Dec. 22	at Stanford	Feb. 19	Columbia			
Dec. 30	at UAlbany	Feb. 25	Brown			
Jan. 2	at Harvard	Feb. 26	Yale			
Jan. 5	at Holy Cross	Mar. 4	at Pennsylvania			
Jan. 8	Harvard	Mar. 5	at Princeton			





Jan. 10 at Vermont

BOSTON UNIVERSITY

Game 11 -- January 2 (Sun.) - Albany, N.Y., 2:00 ET Game 19 -- January 30 (Sun.) - Boston, Mass., 1:00 ET





GENERAL INFORMATION

Location: Boston, Mass. Enrollment: 15,820 Interim President: Dr. Aram V. Chobanian Nickname: Terriers Colors: Scarlet, White Affiliation: NCAA Division I Conference: America East Arena (capacity): Case Gymnasium "The Roof" (1,800) Director of Athletics: Mike Lynch Office Phone: (617) 353-4631

COACHING STAFF

Head Coach: Dennis Wolff (Connecticut '78) Record at Boston U.: 182-124 (10 years) Career Record: 202-142 (12 years) Basketball Office Phone: (617) 353-5864 Assistant Coaches: Orlando Vandross (American International '92), Jason Williford (Virginia '95), Mike Costello (Boston U. '00)

TEAM OUTLOOK

2003-04 Overall Record: 23-6 (NIT First Round) 2003-04 Conference Record: 17-1 (first place) Letterwinners Returning/Lost: 7/5 Starters Returning/Lost: 3/2 Top Returnees: Chaz Carr (Sr., G, 6-0, 13.0 ppg), Rashad Bell (Sr., F, 6-8, 11.5 ppg), Shaun Wynn (Jr., G, 6-2, 8.2 ppg), Kevin Gardner (Jr., F, 6-8, 4.1 ppg) Key Losses: Ryan Butt (8.8 ppg), Jason Grochowalski (9.7 ppg)

SERIES HISTORY

Series Record: Boston U. leads, 6-0. Series Streak: Boston U. - 6. Last Meeting: Boston U. 67, Albany 55, on February 1, 2004, at Case Gymnasium, Boston, Mass.

MEDIA INFORMATION

Basketball Sports Information Director: Stephan Lemon **Office Phone:** (617) 353-2872 **Cell Phone:** (617) 548-6413 E-Mail: lemonst@bu.edu SID Fax: (617) 353-5286 Basketball Press Row: (617) 437-0102

2004-05 BOSTON UNIVER

	2004-03 BOSTON C
Nov. 20	Holy Cross
Nov. 24	Fordham
Nov. 27	at Youngstown State
Nov. 30	at Rhode Island
Dec. 4	at New Hampshire
Dec. 7	at Harvard
Dec. 11	at Boston College
Dec. 14	at Michigan
Dec. 23	Canisius
Dec. 28	at Massachusetts
Jan. 2	at UAlbany
Jan. 6	Hartford
Jan. 9	Binghamton
Jan. 13	UMBC
Jan. 16	at Vermont

RSIT	S	CHEDULE
Jan.	19	at Northeastern
Jan. 2	22	at Stony Brook
Jan. 2	26	New Hampshire
Jan. 3	30	UAlbany
Feb.	2	at Maine
Feb.	5	at Hartford
Feb.	9	at UMBC
Feb.	12	Vermont
Feb.	16	Stony Brook
Feb.	20	Northeastern
Feb.	24	Maine

Feb. 27 at Binghamton Mar. 4-12 at America East Tournament

NEW HAMPSHIRE

Game 12 -- January 6 (Thu.) - Durham, N.H., 7:00 ET Game 21 -- February 5 (Sat.) - Albany, N.Y., 7:00 ET





Phil Rowe



GENERAL INFORMATION

Location: Durham, N.H. Enrollment: 13,200 President: Ann Weaver Hart Nickname: Wildcats Colors: Blue, White Affiliation: NCAA Division I Conference: America East Arena (capacity): Lundholm Gymnasium (3,500) Director of Athletics: Marty Scarano Office Phone: (603) 862-2013

COACHING STAFF

Head Coach: Phil Rowe (Plymouth State '74) Record at New Hampshire: 36-106 (5 years) Career Record: 216-255 (18 years) Basketball Office Phone: (603) 862-2503 Assistant Coaches: Don Doucette (UMass-Boston '76), Brent Cook (Bishop's '97), Carl Howell (St. Joseph's '99)

TEAM OUTLOOK

2003-04 Overall Record: 10-20 2003-04 Conference Record: 5-13 (tie, seventh place) Letterwinners Returning/ Lost: 8/5 Starters Returning/Lost: 4/1 Top Returnees: Ben Sturgill (Sr., F/C, 6-7, 13.1 ppg), Blagoj Janev (So., F, 6-8, 10.2 ppg), Craig Walls (Sr., F, 6-7, 9.2 ppg), Shejdie Childs (Jr., G, 5-10, 5.9 ppg), Jermaine Anderson (So., G, 6-1, 4.1 ppg) Key Losses: Marcus Bullock (8.1 ppg)

SERIES HISTORY

Series Record: Albany leads, 4-3. Series Streak: UNH - 2. Last Meeting: New Hampshire 43, Albany 38, on March 6, 2004, at Walter Brown Arena, Boston, Mass. (America East Tournament - First Round).

MEDIA INFORMATION

Basketball Sports Information Director: Scott Stapin Office Phone: (603) 862-3906 Home Phone: (603) 332-7611 SID Fax: (603) 862-3839 E-Mail: smstapin@ cisunix.unh.edu Basketball Press Row: (603) 862-3181

	2004-05 NEW	HAMPSHIRE	SCH	IEDULE
Nov. 19	at Liberty	Jan.	19	Vermont
Nov. 21	Suffolk	Jan.	23	at Hartford
Nov. 23	at Boston College	Jan.	26	at Boston U.
Nov. 28	Army	Jan.	29	UMBC
Dec. 1	Harvard	Feb.	2	Northeastern
Dec. 4	Boston U.	Feb.	5	at UAlbany
Dec. 8	at Brown	Feb.	9	at Maine
Dec. 11	at Dartmouth	Feb.	13	Binghamton
Dec. 21	at West Virginia	Feb.	17	Hartford
Dec. 28	at Ohio State	Feb.	21	at Vermont
Jan. 2	at UMBC	Feb.	24	at Northeastern
Jan. 6	UAlbany	Feb.	27	Stony Brook
Jan. 9	at Stony Brook	Mar.	4-12	at America East
Jan. 13	Maine			Tournament
Jan. 16	at Binghamton			





NORTHEASTERN

Game 13 -- January 9 (Sun.) - Albany, N.Y., 2:00 ET Game 27 -- February 27 (Sun.) - Boston, Mass., 1:00 ET





Ron Everhart

GENERAL INFORMATION

Location: Boston, Mass. Enrollment: 14,492 President: Dr. Richard Freeland Nickname: Huskies Colors: Red, Black Affiliation: NCAA Division I Conference: America East Arena (capacity): Solomon Court (2,500) Director of Athletics: David O'Brien Office Phone: (617) 373-2672

COACHING STAFF

Head Coach: Ron Everhart (Virginia Tech '85) Record at Northeastern: 42-47 (3 years) Career Record: 134-152 (10 years) Basketball Office Phone: (617) 373-4464 Assistant Coaches: Adam Ginsburg (Buffalo '97), Kevin Harris (Boston U. '93)

TEAM OUTLOOK

2003-04 Overall Record: 19-11 2003-04 Conference Record: 13-5 (third place) Letterwinners Returning/Lost: 4/6 Starters Returning/Lost: 3/2 Top Returnees: Jose Juan Barea (Jr., G, 5-11, 20.7 ppg), Marcus Barnes (Sr., G, 6-2, 17.0 ppg), Bennet Davis (So., F, 6-9, 7.0 ppg), Aaron Davis (Jr., G, 6-3, 9.6 ppg) Key Losses: Javorie Wilson (13.1 ppg), Sylbrin Robinson (8.8 ppg)

SERIES HISTORY

Series Record: Northeastern leads, 5-1. **Series Streak:** Northeastern - 5. **Last Meeting:** Northeastern 80, Albany 62, on February 29, 2004, at Recreation and Convocation Center, Albany, N.Y.

MEDIA INFORMATION

Basketball Sports Information Director: Mickey Brown Office Phone: (617) 373-4154 Home Phone: (617) 699-3473 SID Fax: (617) 373-3152 E-Mail: brown@gonu.com Basketball Press Row: (617) 373-7530

2004-05 NORTHEASTERN SCHEDULE

	ZUUT UU NUNNILA		ILDULL
Nov. 19	at Marist Tour.	Jan. 19	Boston U.
Nov. 20	at Marist Tour.	Jan. 23	at Maine
Nov. 27	at Harvard	Jan. 26	Stony Brook
Dec. 1	at Massachusetts	Jan. 30	at Binghamton
Dec. 4	Wright State	Feb. 2	at New Hampshire
Dec. 6	at Connecticut	Feb. 5	at Vermont
Dec. 8	Detroit	Feb. 9	Hartford
Dec. 21	at Stony Brook	Feb. 12	at UMBC
Dec. 27	at Holy Cross	Feb. 16	Maine
Dec. 30	Iona	Feb. 20	at Boston U.
Jan. 2	Binghamton	Feb. 24	New Hampshire
Jan. 5	Vermont	Feb. 27	UAlbany
Jan. 8	at UAlbany	Mar. 4-12	2 at America East
Jan. 12	at Hartford		Tournament
Jan. 15	UMBC		

BINGHAMTON

Game 14 -- January 12 (Wed.) - Albany, N.Y., 7:00 ET Game 22 -- February 9 (Wed.) - Vestal, N.Y., 7:00 ET





Al Walker

GENERAL INFORMATION

Location: Vestal, N.Y. Enrollment: 13,385 President: Dr. Lois B. DeFleur Nickname: Bearcats Colors: Dark Green, Black & White Affiliation: NCAA Division I Conference: America East Arena (capacity): Events Center (5,800) Director of Athletics: Joel Thirer Office Phone: (607) 777-4255

COACHING STAFF

Head Coach: Al Walker (Brockport '81) Record at Binghamton: 51-62 (4 years) Career Record: 193-233 (16 years) Basketball Office Phone: (607) 777-6369 Assistant Coaches: Lawrence Brenneman (Geneva '85), Brian Bidlingmyer (Siena '95), Marlon Sears (Newman '01)

TEAM OUTLOOK

2003-04 Overall Record: 14-16 2003-04 Conference Record: 10-8 (fifth place) Letterwinners Returning/Lost: 8/6 Starters Returning/Lost: 4/1 Top Returnees: Nick Billings (Sr., C, 7-0, 12.5 ppg), Troy Hailey (So., G, 6-1, 9.7 ppg), Sebastien Hermenier (Jr., F, 6-6, 6.0 ppg), Billy Williams (Jr., F, 6-3, 4.9 ppg), Alex Adediran (Sr., F, 6-8, 8.0 ppg) Key Losses: Brandon Carter (11.0 ppg)

SERIES HISTORY

Series Record: Albany leads, 50-22. **Series Streak:** Binghamton - 7. **Last Meeting:** Binghamton 58, Albany 46, on February 11, 2004, at Events Center, Vestal, N.Y.

MEDIA INFORMATION

Basketball Sports Information Director: John Hartrick Office Phone: (607) 777-6800 Home Phone: (607) 222-6474 SID Fax: (607) 777-4597 E-Mail: hartrick@binghamton.edu Basketball Press Row: (607) 777-6340

2004-05 BINGHAMTON SCHEDULE

Nov. 15	at Michigan (NIT)	Jan. 19	Stony Brook
Nov. 19	at Marquette Classic	Jan. 22	at UMBC
Nov. 20	at Marquette Classic	Jan. 27	Vermont
Nov. 27	Hofstra	Jan. 30	Northeastern
Nov. 30	St. Francis, N.Y.	Feb. 2	Hartford
Dec. 3	at Brown	Feb. 6	at Maine
Dec. 11	at Syracuse	Feb. 9	UAlbany
Dec. 19	at Vermont	Feb. 13	at New Hampshire
Dec. 27	at FIU Holiday Tour.	Feb. 16	UMBC
Dec. 28	at FIU Holiday Tour.	Feb. 19	at Stony Brook
Jan. 2	at Northeastern	Feb. 24	at Hartford
Jan. 6	Maine	Feb. 27	Boston U.
Jan. 9	at Boston U.	Mar. 4-1	2 at America East
Jan. 12	at UAlbany		Tournament
Jan. 16	New Hampshire		





MAINE

Game 15 -- January 16 (Sun.) - Orono, Maine, 1:00 ET Game 23 -- February 12 (Sat.) - Albany, N.Y., 7:00 ET





Ted Woodward

GENERAL INFORMATION

Location: Orono, Maine Enrollment: 11,200 Interim President: Dr. Robert Kennedy Nickname: Black Bears Colors: Blue, White Affiliation: NCAA Division I Conference: America East Arena (capacity): Harold Alfond Sports Arena (5,712) Director of Athletics: Patrick Nero Office Phone: (207) 581-1052

COACHING STAFF

Head Coach: Ted Woodward (Bucknell '86) Record at Maine: First Season Career Record: First Season Basketball Office Phone: (207) 581-1059 Assistant Coaches: Calvin Oldham (Virginia Tech '82), Michael Burden (Rowan '95)

TEAM OUTLOOK

2003-04 Overall Record: 20-10 2003-04 Conference Record: 12-6 (fourth place) Letterwinners Returning/Lost: 8/3 Starters Returning/Lost: 4/1 Top Returnees: Kevin Reed (Jr., G, 6-2, 14.5 ppg), Mark Flavin (Sr., F, 6-10, 11.6 ppg), Joe Campbell (Sr., F, 6-7, 8.0 ppg), Chris Markwood (Sr., G, 6-3, 5.9 ppg), Freddy Petkus (Sr., G, 6-7, 4.9 ppg), David Dubois (Sr., F, 6-9, 4.2 ppg) Key Losses: Eric Dobson (12.8 ppg)

SERIES HISTORY

Series Record: Maine leads, 6-0. Series Streak: Maine -6. Last Meeting: Maine 48, Albany 36, on February 14, 2004, at Recreation & Convocation Center, Albany, N.Y.

MEDIA INFORMATION

Basketball Sports Information Director: Laura Reed Office Phone: (207) 581-3646 SID Fax: (207) 581-3596 E-Mail: laura.reed@umit.maine.edu Basketball Press Row: (207) 581-1049

2004-05 MAINE SCHEDULE

	ZUUT-UJ MIANIL	COLLED	U	
Nov. 19	at Boston College	Jan. 1	9	at Hartford
Nov. 22	Bethune Cookman	Jan. 2	3	Northeastern
Nov. 26	at Rhode Island	Jan. 2	7	UMBC
Nov. 29	at Dartmouth	Jan. 3	0	at Stony Brook
Dec. 4	Harvard	Feb.	2	Boston U.
Dec. 9	at UMBC	Feb.	6	Binghamton
Dec. 11	at Morgan State	Feb.	9	New Hampshire
Dec. 23	at IUPU-Fort Wayne	Feb. 1	2	at UAlbany
Dec. 30	Maine-Farmington	Feb. 1	6	at Northeastern
Jan. 2	Stony Brook	Feb. 1	9	Hartford
Jan. 6	at Binghamton	Feb. 2	24	at Boston U.
Jan. 8	at Vermont	Feb. 2	27	Vermont
Jan. 13	at New Hampshire	Mar. 4	-12	at America East
Jan. 16	UAlbany			Tournament

UMBC

Game 16 -- January 19 (Wed.) - Baltimore, Md., 7:00 ET Game 25 -- February 19 (Sat.) - Albany, N.Y., 2:00 ET





Randy Monroe

RETRIEVERS

GENERAL INFORMATION

Location: Baltimore, Md. Enrollment: 12,000 President: Dr. Freeman Hrabowski Nickname: Retrievers Colors: Black, Gold & Red Affiliation: NCAA Division I Conference: America East Arena (capacity): Retriever Activities Center (4,000) Director of Athletics: Dr. Charles Brown Office Phone: (410) 455-2126

COACHING STAFF

Head Coach: Randy Monroe (Cheyney '87) Record at UMBC: 0-1 (one year) Career Record: 0-1 (one year) Basketball Office Phone: (410) 455-2864 Assistant Coaches: Kevin Baggett (St. Joseph's '89), Jeff Estis (Miami, Fla. '94), John Schaller (Plattsburgh '77)

TEAM OUTLOOK

2003-04 Overall Record: 7-21 2003-04 Conference Record: 4-14 (ninth place) Letterwinners Returning/Lost: 10/2 Starters Returning/Lost: 5/0 Top Returnees: Rob Gogerty (Sr., G, 6-1, 10.5 ppg), John Zito (Jr., F, 6-6, 9.5 ppg), Andrew Feeley (Sr., C, 6-9, 6.5 ppg), Seth Davis (Jr., F, 6-8, 4.9 ppg), Cory McJimson (Jr., F, 6-7, 9.6 ppg) Key Losses: Karem Washington (11.6 ppg)

SERIES HISTORY

Series Record: Series tied, 1-1. Series Streak: Albany - 1. Last Meeting: Albany 64, UMBC 60, on Feb. 4, 2004, at Retriever Activities Center, Baltimore, Md.

MEDIA INFORMATION

Basketball Sports Information Director: Steve Levy Office Phone: (410) 455-2197 Home Phone: (410) 363-6379 SID Fax: (410) 455-3994 E-Mail: slevy@umbc.edu Basketball Press Row Phone: (410) 455-3840

2004-05 UMBC SCHEDULE

Nov. 19 Nov. 23 Nov. 27	Navy at Villanova at James Madison	Jan. 19 Jan. 22 Jan. 27	UAlbany Binghamton at Maine
Dec. 1	at MdEastern Shore	Jan. 29	at New Hampshire
Dec. 4	Towson	Feb. 2	Vermont
Dec. 9	Maine	Feb. 5	at Stony Brook
Dec. 11	at Duquesne	Feb. 9	Boston U.
Dec. 18	Villa Julie	Feb. 12	Northeastern
Dec. 21	Loyola, Md.	Feb. 16	at Binghamton
Dec. 29	at Delaware	Feb. 19	at UAlbany
Jan. 2	New Hampshire	Feb. 24	at Vermont
Jan. 5	Stony Brook	Feb. 27	Hartford
Jan. 9	at Hartford	Mar. 4-12	2 at America East
Jan. 13	at Boston U.		Tournament
Jan. 15	at Northeastern		





VERMONT

Game 17 -- January 22 (Sat.) - Burlington, Vt., 1:00 ET Game 24 -- February 16 (Wed.) - Albany, N.Y., 7:00 ET





Tom Brennan

GENERAL INFORMATION

Location: Burlington, Vt. Enrollment: 7,600 President: Dr. Daniel Mark Fogel Nickname: UVM, Catamounts Colors: Green, Gold Affiliation: NCAA Division I Conference: America East Arena (capacity): Patrick Gym (3,228) Director of Athletics: Dr. Robert Corran Office **Phone:** (802) 656-3075

COACHING STAFF

Head Coach: Tom Brennan (Georgia '71) Record at Vermont: 239-269 (18 years) Career Record: 291-345 (23 years) Basketball Office Phone: (802) 656-3165 Assistant Coaches: Jesse Agel (Vermont '84), Pat Filien (Saint Rose '93), Jeff Rush (Richmond '01)

TEAM OUTLOOK

2003-04 Overall Record: 22-9 (NCAA First Round) 2003-04 Conference Record: 15-3 (second place, America East tournament champions) Letterwinners Returning/Lost: 7/6 Starters Returning/Lost: 4/1 Top Returnees: Taylor Coppenrath (Sr., F, 6-9, 24.1 ppg), T.J. Sorrentine (Sr., G, 5-11, 14.8 ppg), Germain Njila (Sr., F, 6-4, 6.2 ppg), David Hehn (Sr., G, 6-5, 5.3 ppg), Alex Jensen (Jr., G, 6-2, 5.2 ppg) **Key Losses:** Scott Jones (5.9 ppg)

SERIES HISTORY

Series Record: Vermont leads, 11-1. Series Streak: Vermont - 5. Last Meeting: Vermont 77, Albany 45, on February 26, 2004, at Patrick Gym, Burlington, Vt..

MEDIA INFORMATION

Basketball Sports Information Director: Bruce Bosley Office Phone: (802) 656-1109 Home Phone: (802) 863-5764 E-Mail: bruce.bosley@uvm.edu SID Fax: (802) 656-8328 Basketball Press Row: (802) 656-4173

2004-05 VERMONT SCHEDIII E

	2004-05 VERIV	JONI SCHEL	ULE
Nov. 19	at Kansas	Jan. 23	UAlbany
Nov. 26	Marist	Jan. 27	at Binghamton
Nov. 28	Iona	Jan. 30	at Hartford
Dec. 4	at American	Feb. 2	at UMBC
Dec. 19	Binghamton	Feb. 5	Northeastern
Dec. 21	at North Carolina	Feb. 9	Stony Brook
Dec. 28	at Siena	Feb. 12	at Boston U.
Dec. 30	at Holy Cross	Feb. 16	at UAlbany
Jan. 2	Hartford	Feb. 19	at ESPN B-B Opp.
Jan. 5	at Northeastern	Feb. 21	New Hampshire
Jan. 8	Maine	Feb. 24	UMBC
Jan. 10	Dartmouth	Feb. 27	at Maine
Jan. 12	at Stony Brook	Mar. 4-12	2 at America East
Jan. 16	Boston U.		Tournament
Jan. 19	at New Hampshire		

STONY BROOK

Game 20 -- February 2 (Wed.) - Stony Brook, N.Y., 7:00 ET Game 26 -- February 24 (Thu.) - Albany, N.Y., 7:00 ET





Nick Macarchuk

GENERAL INFORMATION

Location: Stony Brook, N.Y. Enrollment: 22,355 President: Dr. Shirley Strum Kenny Nickname: Seawolves Colors: Scarlet, Grey Affiliation: NCAA Division I Conference: America East Arena (capacity): SB Sports Complex (4,103) Director of Athletics: Jim Fiore Office Phone: (631) 632-7131

COACHING STAFF

Head Coach: Nick Macarchuk (Fairfield '63) Record at Stony Brook: 52-91 (5 years) Career Record: 362-411 (27 years) Basketball Office Phone: (631) 632-7201 Assistant Coaches: Dagan Nelson (Ramapo '96), Bill Reid (San Francisco '80), Dan Rickard (Stony Brook '04)

TEAM OUTLOOK

2003-04 Overall Record: 10-20 2003-04 Conference Record: 5-13 (tie, seventh place) Letterwinners Returning/ Lost: 11/4 Starters Returning/Lost: 3/2 Top Returnees: Cori Spencer (Sr., F, 6-7, 10.3 ppg), Mitchell Beauford (So., G, 5-11, 10.1 ppg), Mike Popoko (So., F, 6-5, 8.4 ppg), Bobby Santiago (Jr., G, 6-2, 3.3 ppg) **Key Losses:** D.J. Munir (15.3 ppg), Mike Konopka (6.9 ppg)

SERIES HISTORY

Series Record: Albany leads, 26-12. Series Streak: Stony Brook - 2. Last Meeting: Stony Brook 81, Albany 74 (2OT), on February 18, 2004, at Recreation and Convocation Center, Albany, N.Y.

MEDIA INFORMATION

Basketball Sports Information Director: Rob Emmerich Office Phone: (631) 632-6312 Home Phone: (631) 331-5405 E-Mail: robert.emmerich@stonybrook.edu SID Fax: (631) 632-8841 Basketball Press Row: (631) 632-9260

AND A OF OTONIV DROOK COLLEDIN E

	2004-05 STONY	BROOK SC	HEDULE
Nov. 19	at Utah	Jan. 19	at Binghamton
Nov. 24	Army	Jan. 22	Boston U.
Nov. 27	at Columbia	Jan. 26	at Northeastern
Nov. 30	at St. John's	Jan. 30	Maine
Dec. 3	Lehigh	Feb. 2	at UAlbany
Dec. 8	at Rhode Island	Feb. 5	UMBC
Dec. 11	at Navy	Feb. 9	at Vermont
Dec. 21	Northeastern	Feb. 12	at Hartford
Dec. 27	Hofstra	Feb. 16	at Boston U.
Dec. 30	Wagner	Feb. 19	Binghamton
Jan. 2	at Maine	Feb. 24	UAlbany
Jan. 5	at UMBC	Feb. 27	at New Hampshire
Jan. 8	New Hampshire	Mar. 4-12	2 at America East
Jan. 12	Vermont		Tournament
Jan. 15	Hartford		








2005 CHOICE HOTELS INTERNATIONAL AMERICA EAST CONFERENCE CHAMPIONSHIP

Friday, March 4
First Round
Events Center, Vestal, N.Y.
TBA Pairings & Times, 7:00 & 9:30

Saturday, March 5
Quarterfinals
Events Center, Vestal, N.Y.
TBA Pairings & Times, 12:00, 2:30, 6:00, 8:30

Sunday, March 6 Semifinals Events Center, Vestal, N.Y. TBA Pairings & Times, 7:00 & 9:30

Saturday, March 12 Championship At Highest Remaining Seed 11:30 a.m. (ESPN)



Aquawasi St. Hillaire (44)

NCAATOURNAMENT

Opening Round

<u>March 15</u>

University of Dayton Arena
Dayton, Ohio

First & Second Rounds

March 17 & 19

Taco Bell Arena

Boise, Idaho

CSU Convocation Center Cleveland, Ohio

March 18 & 20 Charlotte Colisem Charlotte, N.C.

Gaylord Entertainment Center Nashville, Tenn.

March 17 & 19 RCA Dome Indianapolis, Ind.

McKale Center Tucson, Ariz.

March 18 & 20 Ford Center Oklahoma City, Okla.

Centrum Centre Worcester, Mass.

Regionals
CHICAGO
March 24 & 26
Allstate Arena, Chicago, III.
ALBUQUERQUE
March 24 & 26
University Arena, Albuquerque, N.M.
AUSTIN
March 25 & 27
Frank Erwin Center, Austin, Texas
SYRACUSE
March 25 & 27
Carrier Dome, Syracuse, N.Y.


FINAL FOUR April 2 & 4 Edward Jones Dome, St. Louis, Mo.







Rider 52, Albany 42 (Lawrenceville, N.J.) NAIA District 31 Tournament Albany 68, Pratt 60 (Montclair, N.J.) Fairleigh Dickinson 56, Albany 53 NAIA District 31 Tournament Maryland State 73, Albany 55 (Montclair, N.J.) Pratt 61, Albany 55 1961 NAIA District 31 Tournament Albany 64, Jersey City 63 (Jersey City, N.J.) Maryland State 69, Albany 53 1969 NCAA College Division East Regionals Wagner 109, Albany 64 (Syracuse, N.Y.) Albany 71, LeMoyne 70 1973 ECAC Upstate New York Tournament Albany 69, St. Lawrence 55 (Schenectady, N.Y.) Union 69, Albany 64 ECAC Upstate New York Tournament Brockport 81, Albany 64 (Schenectady, N.Y.) Albany 94, Geneseo 73 1975 NCAA Division III East Regionals St. Lawrence 82, Albany 63 (Brockport, N.Y.) Rensselaer 72, Albany 55 1977 NCAA Division III East Regionals Albany 75, Ithaca 58 (Albany, N.Y.) Oneonta State 47, Albany 46 ECAC Upstate New York Tournament Albany 59, Oneonta State 49 (Utica, N.Y.) Albany 101, Hamilton 95 (OT) NCAA Division III East Regionals Albany 75, St. Lawrence 66 (Potsdam, N.Y.) Potsdam 87, Albany 72 1980 NCAA Division III East Regionals Albany 75, St. Lawrence 66 (Potsdam, N.Y.) Potsdam 87, Albany 72 1981 NCAA Division III East Regionals Albany 75, St. Lawrence 66 (Clinton, N.Y.) Potsdam 87, Albany 72 1982 ECAC Upstate New York Tournament Albany 70, Oswego State 66 (Clinton, N.Y.) Hamilton 64, Albany 54 ECAC Upstate New York Tournament Rochester 90, Albany 76 (Clinton, N.Y.) ECAC Upstate New York Tournament Albany 78, Westfield State 70 (Worcester, Mass.) ECAC Upstate New York Tournament Albany 79, Potstate	أو الخسان	A BOOKEY HOLD IN THE STORY OF T	
1959 NAIA District 31 Tournament Albany 68, Pratt 60 (Montclair, N.J.) Fairleigh Dickinson 56, Albany 53 1960 NAIA District 31 Tournament Maryland State 73, Albany 55 (Montclair, N.J.) Pratt 61, Albany 55 1961 NAIA District 31 Tournament Albany 64, Jersey City 63 (Jersey City, N.J.) Maryland State 69, Albany 53 1969 NCAA College Division East Regionals Wagner 109, Albany 64 (Syracuse, N.Y.) Albany 71, LeMoyne 70 1973 ECAC Upstate New York Tournament Albany 69, St. Lawrence 55 (Schenectady, N.Y.) Union 69, Albany 64 1974 ECAC Upstate New York Tournament Brockport 81, Albany 64 (Schenectady, N.Y.) Albany 94, Geneseo 73 NCAA Division III East Regionals St. Lawrence 82, Albany 63 (Brockport, N.Y.) Rensselaer 72, Albany 55 1977 NCAA Division III East Regionals Albany 75, Ithaca 58 (Albany, N.Y.) Oneonta State 47, Albany 46 1978 ECAC Upstate New York Tournament Albany 59, Oneonta State 49 (Utica, N.Y.) Albany 11, Hamilton 95 (OT) 1979 NCAA Division III South Regionals Savannah State 82, Albany 81 (OT) (Danville, Ky.) Albany 83, Lane (Tenn.) 82 (OT) NCAA Division III East Regionals Albany 75, St. Lawrence 66 (Potsdam, N.Y.) Potsdam 87, Albany 72 1981 NCAA Division III East Regionals Albany 75, St. Lawrence 44 (Potsdam, N.Y.) Potsdam 87, Albany 72 1982 NCAA Division III East Regionals Albany 45, St. Lawrence 44 (Potsdam, N.Y.) Potsdam 88, Albany 73 1983 ECAC Upstate New York Tournament Albany 70, Oswego State 66 (Clinton, N.Y.) Hamilton 64, Albany 54 ECAC Upstate New York Tournament Rochester 90, Albany 76 (Clinton, N.Y.) 1984 ECAC Upstate New York Tournament Binghamton 46, Albany 74 (Binghamton, N.Y.) Binghamton 62, Albany 61 (Albany, N.Y.) Binghamton 62, Albany 61 (Albany, N.Y.) Binghamton 62, Albany 61 (Albany, N.Y.) Binghamton 62, Albany 62 (Clinton, N.Y.) Hamilton 65, Albany 62 (Clinton, N.Y.) Binghamton 62, Albany 63 (Alb	1958		
Albany 68, Pratt 60 (Montclair, N.J.) Fairleigh Dickinson 56, Albany 53 NAIA District 31 Tournament Maryland State 73, Albany 55 (Montclair, N.J.) Pratt 61, Albany 55 1961 NAIA District 31 Tournament Albany 64, Jersey City 63 (Jersey City, N.J.) Maryland State 69, Albany 53 NCAA College Division East Regionals Wagner 109, Albany 64 (Syracuse, N.Y.) Albany 71, LeMoyne 70 ECAC Upstate New York Tournament Albany 69, St. Lawrence 55 (Schenectady, N.Y.) Union 69, Albany 64 1974 ECAC Upstate New York Tournament Brockport 81, Albany 64 (Schenectady, N.Y.) Albany 94, Geneseo 73 NCAA Division III East Regionals St. Lawrence 82, Albany 63 (Brockport, N.Y.) Albany 75, Ithaca 58 (Albany, N.Y.) Oneonta State 47, Albany 46 ECAC Upstate New York Tournament Albany 59, Oneonta State 49 (Utica, N.Y.) Albany 101, Hamilton 95 (OT) NCAA Division III East Regionals Savannah State 82, Albany 81 (OT) (Danville, Ky.) Albany 83, Lane (Tenn.) 82 (OT) NCAA Division III East Regionals Albany 75, St. Lawrence 66 (Potsdam, N.Y.) Potsdam 87, Albany 72 1981 NCAA Division III East Regionals Albany 45, St. Lawrence 44 (Potsdam, N.Y.) Potsdam 87, Albany 73 Potsdam 87, Albany 63 ECAC Upstate New York Tournament Albany 46, St. Lawrence 44 (Potsdam, N.Y.) Potsdam 68, Albany 63 ECAC Upstate New York Tournament Albany 70, Oswego State 66 (Clinton, N.Y.) Hamilton 64, Albany 54 ECAC Upstate New York Tournament Albany 70, Oswego State 66 (Clinton, N.Y.) Hamilton 64, Albany 44 (Binghamton, N.Y.) NCAA Division III East Regionals Worcester Polytechnic Institute 58, Albany 57 Albany 78, Westfield State 70 (Worcester, Mass.) ECAC Upstate New York Tournament Albany 79, Susylided State 70 (Worcester, Mass.) ECAC Upstate New York Tournament Albany 79, Susylided State 70 (Worcester, Mass.) ECAC Upstate New York Tournament Albany 79, Susylided State 70 (Worcester, Mass.) ECAC Upstate New York Tournament Albany 79, Hartiskó 60 (Albany, N.Y.) Binghamton 62, Albany 61 (Albany, N.Y.) Hamilton 65, Albany 62 (Clinton, N.Y.) Hamilton 65, Albany 62			
Fairleigh Dickinson 56, Albany 53 NAIA District 31 Tournament Maryland State 73, Albany 55 (Montclair, N.J.) Pratt 61, Albany 55 NAIA District 31 Tournament Albany 64, Jersey City 63 (Jersey City, N.J.) Maryland State 69, Albany 53 1969 NCAA College Division East Regionals Wagner 109, Albany 64 (Syracuse, N.Y.) Albany 71, LeMoyner 70 1973 ECAC Upstate New York Tournament Albany 69, St. Lawrence 55 (Schenectady, N.Y.) Union 69, Albany 64 1974 ECAC Upstate New York Tournament Brockport 81, Albany 64 (Schenectady, N.Y.) Albany 94, Geneseo 73 1975 NCAA Division III East Regionals St. Lawrence 82, Albany 63 (Brockport, N.Y.) Rensselaer 72, Albany 55 1977 NCAA Division III East Regionals Albany 75, Ithaca 58 (Albany, N.Y.) Oneonta State 47, Albany 46 ECAC Upstate New York Tournament Albany 59, Oneonta State 49 (Utica, N.Y.) Albany 101, Hamilton 95 (OT) NCAA Division III South Regionals Savannah State 82, Albany 81 (OT) (Danville, Ky.) Albany 83, Lane (Tenn.) 82 (OT) NCAA Division III East Regionals Albany 75, St. Lawrence 66 (Potsdam, N.Y.) Potsdam 87, Albany 72 1981 NCAA Division III East Regionals Albany 45, St. Lawrence 44 (Potsdam, N.Y.) Potsdam 87, Albany 72 1982 NCAA Division III East Regionals Albany 45, St. Lawrence 44 (Potsdam, N.Y.) Potsdam 68, Albany 63 ECAC Upstate New York Tournament Albany 70, Oswego State 66 (Clinton, N.Y.) Hamilton 64, Albany 64 ECAC Upstate New York Tournament Rochester 90, Albany 76 (Clinton, N.Y.) Hamilton 64, Albany 76 (Clinton, N.Y.) NCAA Division III East Regionals Worcester Polytechnic Institute 58, Albany 57 Albany 78, Westfield State 70 (Worcester, Mass.) ECAC Upstate New York Tournament Albany 79, Hartwick 60 (Albany, N.Y.) Binghamton 62, Albany 61 (Albany, N.Y.) Binghamton 63, Albany 62 (Clinton, N.Y.) Hamilton 65, Albany 62 (Clinton, N.Y.) Hamilton 65, Albany 61 (Albany, N.Y.) Hamilton 65, Albany 72	1959		
1960 NAIA District 31 Tournament Maryland State 73, Albany 55 (Montclair, N.J.) Pratt 61, Albany 55 1961 NAIA District 31 Tournament Albany 64, Jersey City 63 (Jersey City, N.J.) Maryland State 69, Albany 53 1969 NCAA College Division East Regionals Wagner 109, Albany 64 (Syracuse, N.Y.) Albany 71, LeMoyne 70 ECAC Upstate New York Tournament Albany 69, St. Lawrence 55 (Schenectady, N.Y.) Union 69, Albany 64 1974 ECAC Upstate New York Tournament Brockport 81, Albany 64 (Schenectady, N.Y.) Albany 94, Genesso 73 NCAA Division III East Regionals St. Lawrence 82, Albany 63 (Brockport, N.Y.) Rensselaer 72, Albany 55 1977 NCAA Division III East Regionals Albany 75, Ithaca 58 (Albany, N.Y.) Oneonta State 47, Albany 46 1978 ECAC Upstate New York Tournament Albany 59, Oneonta State 49 (Utica, N.Y.) Albany 101, Hamilton 95 (OT) NCAA Division III South Regionals Savannah State 82, Albany 81 (OT) (Danville, Ky.) Albany 83, Lane (Tenn.) 82 (OT) NCAA Division III East Regionals Albany 75, St. Lawrence 66 (Potsdam, N.Y.) Potsdam 87, Albany 72 NCAA Division III East Regionals Albany 75, St. Lawrence 44 (Potsdam, N.Y.) Potsdam 87, Albany 72 NCAA Division III East Regionals Albany 70, Oswego State 66 (Clinton, N.Y.) Potsdam 68, Albany 63 ECAC Upstate New York Tournament Albany 70, Oswego State 66 (Clinton, N.Y.) Hamilton 64, Albany 54 ECAC Upstate New York Tournament Rochester 90, Albany 76 (Clinton, N.Y.) 1984 ECAC Upstate New York Tournament Binghamton 46, Albany 44 (Binghamton, N.Y.) NCAA Division III East Regionals Worcester Polytechnic Institute 58, Albany 57 Albany 78, Westfield State 70 (Worcester, Mass.) ECAC Upstate New York Tournament Albany 78, Westfield State 70 (Worcester, Mass.) ECAC Upstate New York Tournament Albany 78, Hartwick 60 (Albany, N.Y.) Binghamton 62, Albany 62 (Clinton, N.Y.) Binghamton 65, Albany 62 (Clinton, N.Y.) Hamilton 65, Albany 67 (Clinton, N.Y.) ECAC Upstate New York Tournament Albany 74, Union 60 (Albany, N.Y.) Hamilton 65, Albany 62 (Clinton, N.Y.) ECAC Upstate New York T			
Maryland State 73, Albany 55 (Montclair, N.J.) Pratt 61, Albany 55 NAIA District 31 Tournament Albany 64, Jersey City 63 (Jersey City, N.J.) Maryland State 69, Albany 53 1969 NCAA College Division East Regionals Wagner 109, Albany 64 (Syracuse, N.Y.) Albany 71, LeMoyne 70 1973 ECAC Upstate New York Tournament Albany 69, St. Lawrence 55 (Schenectady, N.Y.) Union 69, Albany 64 1974 ECAC Upstate New York Tournament Brockport 81, Albany 64 (Schenectady, N.Y.) Albany 94, Geneseo 73 NCAA Division III East Regionals St. Lawrence 82, Albany 63 (Brockport, N.Y.) Rensselaer 72, Albany 55 NCAA Division III East Regionals Albany 75, Ithaca 58 (Albany, N.Y.) Oneonta State 47, Albany 46 ECAC Upstate New York Tournament Albany 59, Oneonta State 49 (Utica, N.Y.) Albany 101, Hamilton 95 (OT) NCAA Division III East Regionals Savannah State 82, Albany 81 (OT) (Danville, Ky.) Albany 83, Lane (Tenn.) 82 (OT) NCAA Division III East Regionals Albany 75, St. Lawrence 66 (Potsdam, N.Y.) Potsdam 87, Albany 72 1981 NCAA Division III East Regionals Albany 45, St. Lawrence 44 (Potsdam, N.Y.) Potsdam 68, Albany 72 1982 ECAC Upstate New York Tournament Albany 70, Oswego State 66 (Clinton, N.Y.) Hamilton 64, Albany 54 ECAC Upstate New York Tournament Rochester 90, Albany 76 (Clinton, N.Y.) 1983 ECAC Upstate New York Tournament Rochester 90, Albany 76 (Clinton, N.Y.) 1984 ECAC Upstate New York Tournament Rochester Polytechnic Institute 58, Albany 57 Albany 78, Westfield State 70 (Worcester, Mass.) 1986 ECAC Upstate New York Tournament Albany 78, SUNY-Utica 58 (Albany, N.Y.) Binghamton 62, Albany 64 (Albany, N.Y.) Binghamton 62, Albany 64 (Albany, N.Y.) Binghamton 65, Albany 62 (Clinton, N.Y.) 1987 ECAC Upstate New York Tournament Albany 73, Plattsburgh 72 (Albany, N.Y.) Hamilton 65, Albany 62 (Clinton, N.Y.) BCAC Upstate New York Tournament Albany 74, Union 60 (Albany, N.Y.) Hamilton 65, Albany 62 (Clinton, N.Y.) BCAC Upstate New York Tournament Albany 74, Union 60 (Albany, N.Y.)	1000		
Pratt 61, Albany 55 NAIA District 31 Tournament Albany 64, Jersey City 63 (Jersey City, N.J.) Maryland State 69, Albany 53 1969 NCAA College Division East Regionals Wagner 109, Albany 64 (Syracuse, N.Y.) Albany 71, LeMoyne 70 ECAC Upstate New York Tournament Albany 69, St. Lawrence 55 (Schenectady, N.Y.) Union 69, Albany 64 ECAC Upstate New York Tournament Brockport 81, Albany 64 (Schenectady, N.Y.) Albany 94, Geneseo 73 NCAA Division III East Regionals St. Lawrence 82, Albany 63 (Brockport, N.Y.) Rensselaer 72, Albany 55 NCAA Division III East Regionals Albany 75, Ithaca 58 (Albany, N.Y.) Oneonta State 47, Albany 46 ECAC Upstate New York Tournament Albany 59, Oneonta State 49 (Utica, N.Y.) Albany 101, Hamilton 95 (OT) NCAA Division III Bast Regionals Savannah State 82, Albany 81 (OT) (Danville, Ky.) Albany 83, Lane (Tenn.) 82 (OT) NCAA Division III East Regionals Albany 75, St. Lawrence 66 (Potsdam, N.Y.) Potsdam 87, Albany 72 NCAA Division III East Regionals Albany 75, St. Lawrence 44 (Potsdam, N.Y.) Potsdam 87, Albany 72 1981 NCAA Division III East Regionals Albany 45, St. Lawrence 44 (Potsdam, N.Y.) Potsdam 87, Albany 63 ECAC Upstate New York Tournament Albany 70, Oswego State 66 (Clinton, N.Y.) Hamilton 64, Albany 54 ECAC Upstate New York Tournament Binghamton 46, Albany 54 ECAC Upstate New York Tournament Binghamton 46, Albany 54 ECAC Upstate New York Tournament Binghamton 46, Albany 76 (Clinton, N.Y.) 1984 ECAC Upstate New York Tournament Albany 78, Westfield State 70 (Worcester, Mass.) ECAC Upstate New York Tournament Albany 98, SUNY-Utica 58 (Albany, N.Y.) Binghamton 62, Albany 61 (Albany, N.Y.) Binghamton 62, Albany 61 (Albany, N.Y.) Binghamton 65, Albany 62 (Clinton, N.Y.) ECAC Upstate New York Tournament Albany 73, Plattsburgh 72 (Albany, N.Y.) Hamilton 65, Albany 62 (Clinton, N.Y.) ECAC Upstate New York Tournament Albany 74, Union 60 (Albany, N.Y.)	1960		
1961 NAIA District 31 Tournament Albany 64, Jersey City 63 (Jersey City, N.J.) Maryland State 69, Albany 53 1969 NCAA College Division East Regionals Wagner 109, Albany 64 (Syracuse, N.Y.) Albany 71, LeMoyne 70 ECAC Upstate New York Tournament Albany 69, St. Lawrence 55 (Schenectady, N.Y.) Union 69, Albany 64 1974 ECAC Upstate New York Tournament Brockport 81, Albany 64 (Schenectady, N.Y.) Albany 94, Genesso 73 1975 NCAA Division III East Regionals St. Lawrence 82, Albany 63 (Brockport, N.Y.) Rensselaer 72, Albany 55 1977 NCAA Division III East Regionals Albany 75, Ithaca 58 (Albany, N.Y.) Oneonta State 47, Albany 46 ECAC Upstate New York Tournament Albany 59, Oneonta State 49 (Utica, N.Y.) Albany 101, Hamilton 95 (OT) 1979 NCAA Division III South Regionals Savannah State 82, Albany 81 (OT) (Danville, Ky.) Albany 83, Lane (Tenn.) 82 (OT) 1980 NCAA Division III East Regionals Albany 75, St. Lawrence 66 (Potsdam, N.Y.) Potsdam 87, Albany 72 1981 NCAA Division III East Regionals Albany 45, St. Lawrence 44 (Potsdam, N.Y.) Potsdam 68, Albany 63 ECAC Upstate New York Tournament Albany 70, Oswego State 66 (Clinton, N.Y.) Hamilton 64, Albany 54 ECAC Upstate New York Tournament Rochester 90, Albany 76 (Clinton, N.Y.) 1984 ECAC Upstate New York Tournament Binghamton 46, Albany 44 (Binghamton, N.Y.) 1985 NCAA Division III East Regionals Worcester Polytechnic Institute 58, Albany 57 Albany 78, Westfield State 70 (Worcester, Mass.) ECAC Upstate New York Tournament Albany 98, SUNY-Utica 58 (Albany, N.Y.) Binghamton 62, Albany 61 (Albany, N.Y.) Binghamton 62, Albany 61 (Albany, N.Y.) Binghamton 62, Albany 61 (Albany, N.Y.) Albany 73, Plattsburgh 72 (Albany, N.Y.) Albany 73, Plattsburgh 72 (Albany, N.Y.) Albany 74, Union 60 (Albany, N.Y.) ECAC Upstate New York Tournament Albany 74, Union 60 (Albany, N.Y.)			
Albany 64, Jersey City 63 (Jersey City, N.J.) Maryland State 69, Albany 53 NCAA College Division East Regionals Wagner 109, Albany 64 (Syracuse, N.Y.) Albany 71, LeMoyne 70 ECAC Upstate New York Tournament Albany 69, St. Lawrence 55 (Schenectady, N.Y.) Union 69, Albany 64 (Schenectady, N.Y.) Albany 94, Geneseo 73 NCAA Division III East Regionals St. Lawrence 82, Albany 63 (Brockport, N.Y.) Rensselaer 72, Albany 55 NCAA Division III East Regionals Albany 75, Ithaca 58 (Albany, N.Y.) Oneonta State 47, Albany 46 ECAC Upstate New York Tournament Albany 59, Oneonta State 49 (Utica, N.Y.) Albany 101, Hamilton 95 (OT) NCAA Division III South Regionals Savannah State 82, Albany 81 (OT) (Danville, Ky.) Albany 83, Lane (Tenn.) 82 (OT) NCAA Division III East Regionals Albany 75, St. Lawrence 66 (Potsdam, N.Y.) Potsdam 87, Albany 72 NCAA Division III East Regionals Albany 45, St. Lawrence 44 (Potsdam, N.Y.) Potsdam 87, Albany 72 NCAA Division III East Regionals Albany 45, St. Lawrence 44 (Potsdam, N.Y.) Potsdam 68, Albany 63 ECAC Upstate New York Tournament Albany 70, Oswego State 66 (Clinton, N.Y.) Hamilton 64, Albany 54 ECAC Upstate New York Tournament Rochester 90, Albany 76 (Clinton, N.Y.) 1984 ECAC Upstate New York Tournament Binghamton 46, Albany 44 (Binghamton, N.Y.) NCAA Division III East Regionals Worcester Polytechnic Institute 58, Albany 57 Albany 78, Westfield State 70 (Worcester, Mass.) ECAC Upstate New York Tournament Albany 78, Westfield State 70 (Worcester, Mass.) ECAC Upstate New York Tournament Albany 78, Westfield State 70 (Worcester, Mass.) ECAC Upstate New York Tournament Albany 78, Westfield State 70 (Worcester, Mass.) ECAC Upstate New York Tournament Albany 78, Hattsburgh 72 (Albany, N.Y.) Albany 78, Hattsburgh 72 (Albany, N.Y.) Albany 79, Hartwick 60 (Albany, N.Y.) Albany 79, Hartwick 60 (Albany, N.Y.) Albany 74, Union 60 (Albany, N.Y.)	4004		
Maryland State 69, Albany 53 NCAA College Division East Regionals Wagner 109, Albany 64 (Syracuse, N.Y.) Albany 71, LeMoyne 70 ECAC Upstate New York Tournament Albany 69, St. Lawrence 55 (Schenectady, N.Y.) Union 69, Albany 64 ECAC Upstate New York Tournament Brockport 81, Albany 64 (Schenectady, N.Y.) Albany 94, Geneseo 73 NCAA Division III East Regionals St. Lawrence 82, Albany 63 (Brockport, N.Y.) Rensselaer 72, Albany 55 NCAA Division III East Regionals Albany 75, Ithaca 58 (Albany, N.Y.) Oneonta State 47, Albany 46 ECAC Upstate New York Tournament Albany 59, Oneonta State 49 (Utica, N.Y.) Albany 101, Hamilton 95 (OT) NCAA Division III South Regionals Savannah State 82, Albany 81 (OT) (Danville, Ky.) Albany 83, Lane (Tenn.) 82 (OT) NCAA Division III East Regionals Albany 75, St. Lawrence 66 (Potsdam, N.Y.) Potsdam 87, Albany 72 NCAA Division III East Regionals Albany 45, St. Lawrence 44 (Potsdam, N.Y.) Potsdam 68, Albany 63 ECAC Upstate New York Tournament Albany 70, Oswego State 66 (Clinton, N.Y.) Hamilton 64, Albany 54 ECAC Upstate New York Tournament Rochester 90, Albany 76 (Clinton, N.Y.) 1984 ECAC Upstate New York Tournament Rochester 90, Albany 76 (Clinton, N.Y.) 1985 NCAA Division III East Regionals Worcester Polytechnic Institute 58, Albany 57 Albany 78, Westfield State 70 (Worcester, Mass.) ECAC Upstate New York Tournament Albany 98, SUNY-Utica 58 (Albany, N.Y.) Binghamton 62, Albany 61 (Albany, N.Y.) Binghamton 62, Albany 61 (Albany, N.Y.) Binghamton 63, Albany 64 (Clinton, N.Y.) ECAC Upstate New York Tournament Albany 72, Hartwick 60 (Albany, N.Y.) Albany 73, Plattsburgh 72 (Albany, N.Y.) Hamilton 65, Albany 62 (Clinton, N.Y.) ECAC Upstate New York Tournament Albany 74, Union 60 (Albany, N.Y.)	1961		
1969 NCAA College Division East Regionals Wagner 109, Albany 64 (Syracuse, N.Y.) Albany 71, LeMoyne 70 1973 ECAC Upstate New York Tournament Albany 69, St. Lawrence 55 (Schenectady, N.Y.) Union 69, Albany 64 1974 ECAC Upstate New York Tournament Brockport 81, Albany 64 (Schenectady, N.Y.) Albany 94, Geneseo 73 1975 NCAA Division III East Regionals St. Lawrence 82, Albany 63 (Brockport, N.Y.) Rensselaer 72, Albany 55 1977 NCAA Division III East Regionals Albany 75, Ithaca 58 (Albany, N.Y.) Oneonta State 47, Albany 46 1978 ECAC Upstate New York Tournament Albany 59, Oneonta State 49 (Utica, N.Y.) Albany 101, Hamilton 95 (OT) 1979 NCAA Division III South Regionals Savannah State 82, Albany 81 (OT) (Danville, Ky.) Albany 83, Lane (Tenn.) 82 (OT) 1980 NCAA Division III East Regionals Albany 75, St. Lawrence 66 (Potsdam, N.Y.) Potsdam 87, Albany 72 1981 NCAA Division III East Regionals Albany 45, St. Lawrence 66 (Potsdam, N.Y.) Potsdam 68, Albany 63 1982 ECAC Upstate New York Tournament Albany 70, Oswego State 66 (Clinton, N.Y.) Hamilton 64, Albany 54 1983 ECAC Upstate New York Tournament Rochester 90, Albany 76 (Clinton, N.Y.) 1984 ECAC Upstate New York Tournament Binghamton 46, Albany 44 (Binghamton, N.Y.) 1985 NCAA Division III East Regionals Worcester Polytechnic Institute 58, Albany 57 Albany 78, Westfield State 70 (Worcester, Mass.) 1986 ECAC Upstate New York Tournament Albany 78, Westfield State 70 (Worcester, Mass.) 1987 ECAC Upstate New York Tournament Albany 79, Plattsburgh 72 (Albany, N.Y.) Binghamton 62, Albany 61 (Albany, N.Y.) Binghamton 65, Albany 62 (Clinton, N.Y.) ECAC Upstate New York Tournament Albany 73, Plattsburgh 72 (Albany, N.Y.) Hamilton 65, Albany 62 (Clinton, N.Y.) ECAC Upstate New York Tournament Albany 74, Union 60 (Albany, N.Y.)			
Wagner 109, Albany 64 (Syracuse, N.Y.) Albany 71, LeMoyne 70 ECAC Upstate New York Tournament Albany 69, St. Lawrence 55 (Schenectady, N.Y.) Union 69, Albany 64 ECAC Upstate New York Tournament Brockport 81, Albany 64 (Schenectady, N.Y.) Albany 94, Geneseo 73 IP75 NCAA Division III East Regionals St. Lawrence 82, Albany 63 (Brockport, N.Y.) Rensselaer 72, Albany 55 NCAA Division III East Regionals Albany 75, Ithaca 58 (Albany, N.Y.) Oneonta State 47, Albany 46 ECAC Upstate New York Tournament Albany 59, Oneonta State 49 (Utica, N.Y.) Albany 101, Hamilton 95 (OT) NCAA Division III South Regionals Savannah State 82, Albany 81 (OT) (Danville, Ky.) Albany 83, Lane (Tenn.) 82 (OT) NCAA Division III East Regionals Albany 75, St. Lawrence 66 (Potsdam, N.Y.) Potsdam 87, Albany 72 NCAA Division III East Regionals Albany 45, St. Lawrence 44 (Potsdam, N.Y.) Potsdam 68, Albany 63 ECAC Upstate New York Tournament Albany 70, Oswego State 66 (Clinton, N.Y.) Hamilton 64, Albany 54 ECAC Upstate New York Tournament Rochester 90, Albany 76 (Clinton, N.Y.) 1984 ECAC Upstate New York Tournament Rochester 90, Albany 76 (Clinton, N.Y.) 1985 NCAA Division III East Regionals Worcester Polytechnic Institute 58, Albany 57 Albany 78, Westfield State 70 (Worcester, Mass.) ECAC Upstate New York Tournament Albany 78, Westfield State 70 (Worcester, Mass.) ECAC Upstate New York Tournament Albany 78, SUNY-Utica 58 (Albany, N.Y.) Binghamton 62, Albany 61 (Albany, N.Y.) Albany 73, Plattsburgh 72 (Albany, N.Y.) Binghamton 65, Albany 62 (Clinton, N.Y.) Hamilton 65, Albany 62 (Clinton, N.Y.) ECAC Upstate New York Tournament Albany 73, Plattsburgh 72 (Albany, N.Y.) Hamilton 65, Albany 62 (Clinton, N.Y.) ECAC Upstate New York Tournament Albany 74, Union 60 (Albany, N.Y.)	4000		
Albany 71, LeMoyne 70 ECAC Upstate New York Tournament Albany 69, St. Lawrence 55 (Schenectady, N.Y.) Union 69, Albany 64 1974 ECAC Upstate New York Tournament Brockport 81, Albany 64 (Schenectady, N.Y.) Albany 94, Geneseo 73 1975 NCAA Division III East Regionals St. Lawrence 82, Albany 63 (Brockport, N.Y.) Rensselaer 72, Albany 55 1977 NCAA Division III East Regionals Albany 75, Ithaca 58 (Albany, N.Y.) Oneonta State 47, Albany 46 1978 ECAC Upstate New York Tournament Albany 59, Oneonta State 49 (Utica, N.Y.) Albany 101, Hamilton 95 (OT) 1979 NCAA Division III South Regionals Savannah State 82, Albany 81 (OT) (Danville, Ky.) Albany 83, Lane (Tenn.) 82 (OT) 1980 NCAA Division III East Regionals Albany 75, St. Lawrence 66 (Potsdam, N.Y.) Potsdam 87, Albany 72 1981 NCAA Division III East Regionals Albany 45, St. Lawrence 44 (Potsdam, N.Y.) Potsdam 68, Albany 63 ECAC Upstate New York Tournament Albany 70, Oswego State 66 (Clinton, N.Y.) Hamilton 64, Albany 54 ECAC Upstate New York Tournament Rochester 90, Albany 76 (Clinton, N.Y.) 1983 ECAC Upstate New York Tournament Rochester 90, Albany 76 (Clinton, N.Y.) 1984 ECAC Upstate New York Tournament Binghamton 46, Albany 44 (Binghamton, N.Y.) 1985 NCAA Division III East Regionals Worcester Polytechnic Institute 58, Albany 57 Albany 78, Westfield State 70 (Worcester, Mass.) 1986 ECAC Upstate New York Tournament Albany 78, Westfield State 70 (Worcester, Mass.) 1987 ECAC Upstate New York Tournament Albany 78, Westfield State 70 (Worcester, Mass.) 1988 ECAC Upstate New York Tournament Albany 79, Plattsburgh 72 (Albany, N.Y.) Albany 73, Plattsburgh 72 (Albany, N.Y.) Hamilton 65, Albany 62 (Clinton, N.Y.) 1989 ECAC Upstate New York Tournament Albany 74, Union 60 (Albany, N.Y.)	1969		
1973 ECAC Upstate New York Tournament Albany 69, St. Lawrence 55 (Schenectady, N.Y.) Union 69, Albany 64 1974 ECAC Upstate New York Tournament Brockport 81, Albany 64 (Schenectady, N.Y.) Albany 94, Geneseo 73 1975 NCAA Division III East Regionals St. Lawrence 82, Albany 63 (Brockport, N.Y.) Rensselaer 72, Albany 55 1977 NCAA Division III East Regionals Albany 75, Ithaca 58 (Albany, N.Y.) Oneonta State 47, Albany 46 1978 ECAC Upstate New York Tournament Albany 59, Oneonta State 49 (Utica, N.Y.) Albany 101, Hamilton 95 (OT) 1979 NCAA Division III South Regionals Savannah State 82, Albany 81 (OT) (Danville, Ky.) Albany 83, Lane (Tenn.) 82 (OT) 1980 NCAA Division III East Regionals Albany 75, St. Lawrence 66 (Potsdam, N.Y.) Potsdam 87, Albany 72 1981 NCAA Division III East Regionals Albany 45, St. Lawrence 44 (Potsdam, N.Y.) Potsdam 68, Albany 63 1982 ECAC Upstate New York Tournament Albany 70, Oswego State 66 (Clinton, N.Y.) Hamilton 64, Albany 54 1983 ECAC Upstate New York Tournament Rochester 90, Albany 76 (Clinton, N.Y.) 1984 ECAC Upstate New York Tournament Binghamton 46, Albany 44 (Binghamton, N.Y.) 1985 NCAA Division III East Regionals Worcester Polytechnic Institute 58, Albany 57 Albany 78, Westfield State 70 (Worcester, Mass.) 1986 ECAC Upstate New York Tournament Albany 98, SUNY-Utica 58 (Albany, N.Y.) Binghamton 62, Albany 61 (Albany, N.Y.) Binghamton 62, Albany 61 (Albany, N.Y.) Binghamton 62, Albany 61 (Albany, N.Y.) Binghamton 63, Albany 62 (Clinton, N.Y.) 1987 ECAC Upstate New York Tournament Albany 72, Hartwick 60 (Albany, N.Y.) Hamilton 65, Albany 62 (Clinton, N.Y.) 1989 ECAC Upstate New York Tournament Albany 74, Union 60 (Albany, N.Y.)			
Albany 69, St. Lawrence 55 (Schenectady, N.Y.) Union 69, Albany 64 ECAC Upstate New York Tournament Brockport 81, Albany 64 (Schenectady, N.Y.) Albany 94, Geneseo 73 1975 NCAA Division III East Regionals St. Lawrence 82, Albany 63 (Brockport, N.Y.) Rensselaer 72, Albany 55 NCAA Division III East Regionals Albany 75, Ithaca 58 (Albany, N.Y.) Oneonta State 47, Albany 46 ECAC Upstate New York Tournament Albany 59, Oneonta State 49 (Utica, N.Y.) Albany 101, Hamilton 95 (OT) NCAA Division III South Regionals Savannah State 82, Albany 81 (OT) (Danville, Ky.) Albany 83, Lane (Tenn.) 82 (OT) NCAA Division III East Regionals Albany 75, St. Lawrence 66 (Potsdam, N.Y.) Potsdam 87, Albany 72 NCAA Division III East Regionals Albany 45, St. Lawrence 44 (Potsdam, N.Y.) Potsdam 68, Albany 63 ECAC Upstate New York Tournament Albany 70, Oswego State 66 (Clinton, N.Y.) Hamilton 64, Albany 54 ECAC Upstate New York Tournament Rochester 90, Albany 76 (Clinton, N.Y.) ECAC Upstate New York Tournament Binghamton 46, Albany 44 (Binghamton, N.Y.) NCAA Division III East Regionals Worcester Polytechnic Institute 58, Albany 57 Albany 78, Westfield State 70 (Worcester, Mass.) ECAC Upstate New York Tournament Albany 78, Harvick 60 (Albany, N.Y.) Binghamton 62, Albany 61 (Albany, N.Y.) Binghamton 62, Albany 61 (Albany, N.Y.) Binghamton 63, Albany 62 (Clinton, N.Y.) ECAC Upstate New York Tournament Albany 72, Hartwick 60 (Albany, N.Y.) Hamilton 65, Albany 62 (Clinton, N.Y.) ECAC Upstate New York Tournament Albany 73, Plattsburgh 72 (Albany, N.Y.) Hamilton 65, Albany 62 (Clinton, N.Y.)	4072		
Union 69, Albany 64 ECAC Upstate New York Tournament Brockport 81, Albany 64 (Schenectady, N.Y.) Albany 94, Geneseo 73 1975 NCAA Division III East Regionals St. Lawrence 82, Albany 63 (Brockport, N.Y.) Rensselaer 72, Albany 55 1977 NCAA Division III East Regionals Albany 75, Ithaca 58 (Albany, N.Y.) Oneonta State 47, Albany 46 ECAC Upstate New York Tournament Albany 59, Oneonta State 49 (Utica, N.Y.) Albany 101, Hamilton 95 (OT) 1979 NCAA Division III South Regionals Savannah State 82, Albany 81 (OT) (Danville, Ky.) Albany 83, Lane (Tenn.) 82 (OT) 1980 NCAA Division III East Regionals Albany 75, St. Lawrence 66 (Potsdam, N.Y.) Potsdam 87, Albany 72 1981 NCAA Division III East Regionals Albany 45, St. Lawrence 44 (Potsdam, N.Y.) Potsdam 68, Albany 63 1982 ECAC Upstate New York Tournament Albany 70, Oswego State 66 (Clinton, N.Y.) Hamilton 64, Albany 54 ECAC Upstate New York Tournament Rochester 90, Albany 76 (Clinton, N.Y.) 1984 ECAC Upstate New York Tournament Binghamton 46, Albany 76 (Clinton, N.Y.) 1985 NCAA Division III East Regionals Worcester Polytechnic Institute 58, Albany 57 Albany 78, Westfield State 70 (Worcester, Mass.) 1986 ECAC Upstate New York Tournament Albany 98, SUNY-Utica 58 (Albany, N.Y.) Binghamton 62, Albany 61 (Albany, N.Y.) Binghamton 62, Albany 61 (Albany, N.Y.) Binghamton 65, Albany 62 (Clinton, N.Y.) Hamilton 65, Albany 62 (Clinton, N.Y.) 1987 ECAC Upstate New York Tournament Albany 73, Plattsburgh 72 (Albany, N.Y.) Hamilton 65, Albany 62 (Clinton, N.Y.) 1989 ECAC Upstate New York Tournament Albany 74, Union 60 (Albany, N.Y.)	1973		
1974 ECAC Upstate New York Tournament Brockport 81, Albany 64 (Schenectady, N.Y.) Albany 94, Geneseo 73 1975 NCAA Division III East Regionals St. Lawrence 82, Albany 63 (Brockport, N.Y.) Rensselaer 72, Albany 55 1977 NCAA Division III East Regionals Albany 75, Ithaca 58 (Albany, N.Y.) Oneonta State 47, Albany 46 1978 ECAC Upstate New York Tournament Albany 59, Oneonta State 49 (Utica, N.Y.) Albany 101, Hamilton 95 (OT) 1979 NCAA Division III South Regionals Savannah State 82, Albany 81 (OT) (Danville, Ky.) Albany 83, Lane (Tenn.) 82 (OT) 1980 NCAA Division III East Regionals Albany 75, St. Lawrence 66 (Potsdam, N.Y.) Potsdam 87, Albany 72 1981 NCAA Division III East Regionals Albany 45, St. Lawrence 44 (Potsdam, N.Y.) Potsdam 68, Albany 63 1982 ECAC Upstate New York Tournament Albany 70, Oswego State 66 (Clinton, N.Y.) Hamilton 64, Albany 54 ECAC Upstate New York Tournament Rochester 90, Albany 76 (Clinton, N.Y.) 1984 ECAC Upstate New York Tournament Binghamton 46, Albany 44 (Binghamton, N.Y.) 1985 NCAA Division III East Regionals Worcester Polytechnic Institute 58, Albany 57 Albany 78, Westfield State 70 (Worcester, Mass.) 1986 ECAC Upstate New York Tournament Albany 98, SUNY-Utica 58 (Albany, N.Y.) Binghamton 62, Albany 61 (Albany, N.Y.) Binghamton 63, Albany 62 (Clinton, N.Y.) 1987 ECAC Upstate New York Tournament Albany 73, Plattsburgh 72 (Albany, N.Y.) Hamilton 65, Albany 62 (Clinton, N.Y.) 1989 ECAC Upstate New York Tournament Albany 74, Union 60 (Albany, N.Y.)			
Brockport 81, Albany 64 (Schenectady, N.Y.) Albany 94, Geneseo 73 NCAA Division III East Regionals St. Lawrence 82, Albany 63 (Brockport, N.Y.) Rensselaer 72, Albany 55 NCAA Division III East Regionals Albany 75, Ithaca 58 (Albany, N.Y.) Oneonta State 47, Albany 46 ECAC Upstate New York Tournament Albany 59, Oneonta State 49 (Utica, N.Y.) Albany 101, Hamilton 95 (OT) NCAA Division III South Regionals Savannah State 82, Albany 81 (OT) (Danville, Ky.) Albany 83, Lane (Tenn.) 82 (OT) NCAA Division III East Regionals Albany 75, St. Lawrence 66 (Potsdam, N.Y.) Potsdam 87, Albany 72 NCAA Division III East Regionals Albany 45, St. Lawrence 44 (Potsdam, N.Y.) Potsdam 68, Albany 63 ECAC Upstate New York Tournament Albany 70, Oswego State 66 (Clinton, N.Y.) Hamilton 64, Albany 54 ECAC Upstate New York Tournament Rochester 90, Albany 76 (Clinton, N.Y.) 1984 ECAC Upstate New York Tournament Binghamton 46, Albany 44 (Binghamton, N.Y.) NCAA Division III East Regionals Worcester Polytechnic Institute 58, Albany 57 Albany 78, Westfield State 70 (Worcester, Mass.) ECAC Upstate New York Tournament Albany 98, SUNY-Utica 58 (Albany, N.Y.) Binghamton 62, Albany 61 (Albany, N.Y.) Binghamton 62, Albany 61 (Albany, N.Y.) Binghamton 62, Albany 62 (Clinton, N.Y.) Hamilton 65, Albany 62 (Clinton, N.Y.) ECAC Upstate New York Tournament Albany 73, Plattsburgh 72 (Albany, N.Y.) Hamilton 65, Albany 62 (Clinton, N.Y.) ECAC Upstate New York Tournament Albany 74, Union 60 (Albany, N.Y.)	1074		
Albany 94, Geneseo 73 NCAA Division III East Regionals St. Lawrence 82, Albany 63 (Brockport, N.Y.) Rensselaer 72, Albany 55 NCAA Division III East Regionals Albany 75, Ithaca 58 (Albany, N.Y.) Oneonta State 47, Albany 46 1978 ECAC Upstate New York Tournament Albany 59, Oneonta State 49 (Utica, N.Y.) Albany 101, Hamilton 95 (OT) NCAA Division III South Regionals Savannah State 82, Albany 81 (OT) (Danville, Ky.) Albany 83, Lane (Tenn.) 82 (OT) 1980 NCAA Division III East Regionals Albany 75, St. Lawrence 66 (Potsdam, N.Y.) Potsdam 87, Albany 72 1981 NCAA Division III East Regionals Albany 45, St. Lawrence 44 (Potsdam, N.Y.) Potsdam 68, Albany 63 1982 ECAC Upstate New York Tournament Albany 70, Oswego State 66 (Clinton, N.Y.) Hamilton 64, Albany 54 1983 ECAC Upstate New York Tournament Rochester 90, Albany 76 (Clinton, N.Y.) 1984 ECAC Upstate New York Tournament Binghamton 46, Albany 44 (Binghamton, N.Y.) 1985 NCAA Division III East Regionals Worcester Polytechnic Institute 58, Albany 57 Albany 78, Westfield State 70 (Worcester, Mass.) 1986 ECAC Upstate New York Tournament Albany 98, SUNY-Utica 58 (Albany, N.Y.) Binghamton 62, Albany 61 (Albany, N.Y.) Binghamton 62, Albany 61 (Albany, N.Y.) Albany 73, Plattsburgh 72 (Albany, N.Y.) Albany 73, Plattsburgh 72 (Albany, N.Y.) Hamilton 65, Albany 62 (Clinton, N.Y.) 1989 ECAC Upstate New York Tournament Albany 74, Union 60 (Albany, N.Y.)	13/4		
1975 NCAA Division III East Regionals St. Lawrence 82, Albany 63 (Brockport, N.Y.) Rensselaer 72, Albany 55 1977 NCAA Division III East Regionals Albany 75, Ithaca 58 (Albany, N.Y.) Oneonta State 47, Albany 46 1978 ECAC Upstate New York Tournament Albany 59, Oneonta State 49 (Utica, N.Y.) Albany 101, Hamilton 95 (OT) 1979 NCAA Division III South Regionals Savannah State 82, Albany 81 (OT) (Danville, Ky.) Albany 83, Lane (Tenn.) 82 (OT) 1980 NCAA Division III East Regionals Albany 75, St. Lawrence 66 (Potsdam, N.Y.) Potsdam 87, Albany 72 1981 NCAA Division III East Regionals Albany 45, St. Lawrence 44 (Potsdam, N.Y.) Potsdam 68, Albany 63 1982 ECAC Upstate New York Tournament Albany 70, Oswego State 66 (Clinton, N.Y.) Hamilton 64, Albany 54 1983 ECAC Upstate New York Tournament Rochester 90, Albany 76 (Clinton, N.Y.) 1984 ECAC Upstate New York Tournament Binghamton 46, Albany 44 (Binghamton, N.Y.) 1985 NCAA Division III East Regionals Worcester Polytechnic Institute 58, Albany 57 Albany 78, Westfield State 70 (Worcester, Mass.) 1986 ECAC Upstate New York Tournament Albany 98, SUNY-Utica 58 (Albany, N.Y.) Binghamton 62, Albany 61 (Albany, N.Y.) Binghamton 62, Albany 61 (Albany, N.Y.) Albany 73, Plattsburgh 72 (Albany, N.Y.) Hamilton 65, Albany 62 (Clinton, N.Y.) 1989 ECAC Upstate New York Tournament Albany 74, Union 60 (Albany, N.Y.)			
St. Lawrence 82, Albany 63 (Brockport, N.Y.) Rensselaer 72, Albany 55 1977 NCAA Division III East Regionals Albany 75, Ithaca 58 (Albany, N.Y.) Oneonta State 47, Albany 46 1978 ECAC Upstate New York Tournament Albany 59, Oneonta State 49 (Utica, N.Y.) Albany 101, Hamilton 95 (OT) 1979 NCAA Division III South Regionals Savannah State 82, Albany 81 (OT) (Danville, Ky.) Albany 83, Lane (Tenn.) 82 (OT) 1980 NCAA Division III East Regionals Albany 75, St. Lawrence 66 (Potsdam, N.Y.) Potsdam 87, Albany 72 1981 NCAA Division III East Regionals Albany 45, St. Lawrence 44 (Potsdam, N.Y.) Potsdam 68, Albany 63 1982 ECAC Upstate New York Tournament Albany 70, Oswego State 66 (Clinton, N.Y.) Hamilton 64, Albany 54 1983 ECAC Upstate New York Tournament Rochester 90, Albany 76 (Clinton, N.Y.) 1984 ECAC Upstate New York Tournament Binghamton 46, Albany 44 (Binghamton, N.Y.) 1985 NCAA Division III East Regionals Worcester Polytechnic Institute 58, Albany 57 Albany 78, Westfield State 70 (Worcester, Mass.) 1986 ECAC Upstate New York Tournament Albany 98, SUNY-Utica 58 (Albany, N.Y.) Binghamton 62, Albany 61 (Albany, N.Y.) Binghamton 63, Albany 62 (Clinton, N.Y.) 1987 ECAC Upstate New York Tournament Albany 73, Plattsburgh 72 (Albany, N.Y.) Hamilton 65, Albany 62 (Clinton, N.Y.) 1989 ECAC Upstate New York Tournament Albany 74, Union 60 (Albany, N.Y.)	1975		
Rensselaer 72, Albany 55 NCAA Division III East Regionals Albany 75, Ithaca 58 (Albany, N.Y.) Oneonta State 47, Albany 46 1978 ECAC Upstate New York Tournament Albany 59, Oneonta State 49 (Utica, N.Y.) Albany 101, Hamilton 95 (OT) 1979 NCAA Division III South Regionals Savannah State 82, Albany 81 (OT) (Danville, Ky.) Albany 83, Lane (Tenn.) 82 (OT) 1980 NCAA Division III East Regionals Albany 75, St. Lawrence 66 (Potsdam, N.Y.) Potsdam 87, Albany 72 1981 NCAA Division III East Regionals Albany 45, St. Lawrence 44 (Potsdam, N.Y.) Potsdam 68, Albany 63 1982 ECAC Upstate New York Tournament Albany 70, Oswego State 66 (Clinton, N.Y.) Hamilton 64, Albany 54 ECAC Upstate New York Tournament Rochester 90, Albany 76 (Clinton, N.Y.) 1984 ECAC Upstate New York Tournament Binghamton 46, Albany 44 (Binghamton, N.Y.) 1985 NCAA Division III East Regionals Worcester Polytechnic Institute 58, Albany 57 Albany 78, Westfield State 70 (Worcester, Mass.) 1986 ECAC Upstate New York Tournament Albany 98, SUNY-Utica 58 (Albany, N.Y.) Binghamton 62, Albany 61 (Albany, N.Y.) Binghamton 62, Albany 61 (Albany, N.Y.) Albany 73, Plattsburgh 72 (Albany, N.Y.) Hamilton 65, Albany 62 (Clinton, N.Y.) 1989 ECAC Upstate New York Tournament Albany 74, Union 60 (Albany, N.Y.)	.0.0		
Albany 75, Ithaca 58 (Albany, N.Y.) Oneonta State 47, Albany 46 1978 ECAC Upstate New York Tournament Albany 59, Oneonta State 49 (Utica, N.Y.) Albany 101, Hamilton 95 (OT) 1979 NCAA Division III South Regionals Savannah State 82, Albany 81 (OT) (Danville, Ky.) Albany 83, Lane (Tenn.) 82 (OT) 1980 NCAA Division III East Regionals Albany 75, St. Lawrence 66 (Potsdam, N.Y.) Potsdam 87, Albany 72 1981 NCAA Division III East Regionals Albany 45, St. Lawrence 44 (Potsdam, N.Y.) Potsdam 68, Albany 63 1982 ECAC Upstate New York Tournament Albany 70, Oswego State 66 (Clinton, N.Y.) Hamilton 64, Albany 54 1983 ECAC Upstate New York Tournament Rochester 90, Albany 76 (Clinton, N.Y.) 1984 ECAC Upstate New York Tournament Binghamton 46, Albany 44 (Binghamton, N.Y.) 1985 NCAA Division III East Regionals Worcester Polytechnic Institute 58, Albany 57 Albany 78, Westfield State 70 (Worcester, Mass.) 1986 ECAC Upstate New York Tournament Albany 98, SUNY-Utica 58 (Albany, N.Y.) Binghamton 62, Albany 61 (Albany, N.Y.) Binghamton 62, Albany 61 (Albany, N.Y.) Albany 73, Plattsburgh 72 (Albany, N.Y.) Hamilton 65, Albany 62 (Clinton, N.Y.) 1989 ECAC Upstate New York Tournament Albany 74, Union 60 (Albany, N.Y.) UALBANY'S POST-SEASON RECORD Tournament Appearances Won Lost Pct.			
Albany 75, Ithaca 58 (Albany, N.Y.) Oneonta State 47, Albany 46 1978	1977		
Oneonta State 47, Albany 46 1978 ECAC Upstate New York Tournament Albany 59, Oneonta State 49 (Utica, N.Y.) Albany 101, Hamilton 95 (OT) 1979 NCAA Division III South Regionals Savannah State 82, Albany 81 (OT) (Danville, Ky.) Albany 83, Lane (Tenn.) 82 (OT) 1980 NCAA Division III East Regionals Albany 75, St. Lawrence 66 (Potsdam, N.Y.) Potsdam 87, Albany 72 1981 NCAA Division III East Regionals Albany 45, St. Lawrence 44 (Potsdam, N.Y.) Potsdam 68, Albany 63 1982 ECAC Upstate New York Tournament Albany 70, Oswego State 66 (Clinton, N.Y.) Hamilton 64, Albany 54 1983 ECAC Upstate New York Tournament Rochester 90, Albany 76 (Clinton, N.Y.) 1984 ECAC Upstate New York Tournament Binghamton 46, Albany 44 (Binghamton, N.Y.) 1985 NCAA Division III East Regionals Worcester Polytechnic Institute 58, Albany 57 Albany 78, Westfield State 70 (Worcester, Mass.) 1986 ECAC Upstate New York Tournament Albany 98, SUNY-Utica 58 (Albany, N.Y.) Binghamton 62, Albany 61 (Albany, N.Y.) Binghamton 62, Albany 61 (Albany, N.Y.) Albany 73, Plattsburgh 72 (Albany, N.Y.) Hamilton 65, Albany 62 (Clinton, N.Y.) 1989 ECAC Upstate New York Tournament Albany 74, Union 60 (Albany, N.Y.)			
1978 ECAC Upstate New York Tournament Albany 59, Oneonta State 49 (Utica, N.Y.) Albany 101, Hamilton 95 (OT) 1979 NCAA Division III South Regionals Savannah State 82, Albany 81 (OT) (Danville, Ky.) Albany 83, Lane (Tenn.) 82 (OT) 1980 NCAA Division III East Regionals Albany 75, St. Lawrence 66 (Potsdam, N.Y.) Potsdam 87, Albany 72 1981 NCAA Division III East Regionals Albany 45, St. Lawrence 44 (Potsdam, N.Y.) Potsdam 68, Albany 63 1982 ECAC Upstate New York Tournament Albany 70, Oswego State 66 (Clinton, N.Y.) Hamilton 64, Albany 54 1983 ECAC Upstate New York Tournament Rochester 90, Albany 76 (Clinton, N.Y.) 1984 ECAC Upstate New York Tournament Binghamton 46, Albany 44 (Binghamton, N.Y.) 1985 NCAA Division III East Regionals Worcester Polytechnic Institute 58, Albany 57 Albany 78, Westfield State 70 (Worcester, Mass.) 1986 ECAC Upstate New York Tournament Albany 98, SUNY-Utica 58 (Albany, N.Y.) Binghamton 62, Albany 61 (Albany, N.Y.) Binghamton 62, Albany 61 (Albany, N.Y.) Albany 73, Plattsburgh 72 (Albany, N.Y.) Hamilton 65, Albany 62 (Clinton, N.Y.) 1989 ECAC Upstate New York Tournament Albany 74, Union 60 (Albany, N.Y.)			
Albany 59, Oneonta State 49 (Utica, N.Y.) Albany 101, Hamilton 95 (OT) NCAA Division III South Regionals Savannah State 82, Albany 81 (OT) (Danville, Ky.) Albany 83, Lane (Tenn.) 82 (OT) NCAA Division III East Regionals Albany 75, St. Lawrence 66 (Potsdam, N.Y.) Potsdam 87, Albany 72 NCAA Division III East Regionals Albany 45, St. Lawrence 44 (Potsdam, N.Y.) Potsdam 68, Albany 63 ECAC Upstate New York Tournament Albany 70, Oswego State 66 (Clinton, N.Y.) Hamilton 64, Albany 54 ECAC Upstate New York Tournament Rochester 90, Albany 76 (Clinton, N.Y.) SCAC Upstate New York Tournament Binghamton 46, Albany 44 (Binghamton, N.Y.) NCAA Division III East Regionals Worcester Polytechnic Institute 58, Albany 57 Albany 78, Westfield State 70 (Worcester, Mass.) ECAC Upstate New York Tournament Albany 98, SUNY-Utica 58 (Albany, N.Y.) Binghamton 62, Albany 61 (Albany, N.Y.) ECAC Upstate New York Tournament Albany 73, Plattsburgh 72 (Albany, N.Y.) Hamilton 65, Albany 62 (Clinton, N.Y.) ECAC Upstate New York Tournament Albany 74, Union 60 (Albany, N.Y.) UALBANY'S POST-SEASON RECORD Tournament Appearances Won Lost Pct.	1978		
Albany 101, Hamilton 95 (OT) NCAA Division III South Regionals Savannah State 82, Albany 81 (OT) (Danville, Ky.) Albany 83, Lane (Tenn.) 82 (OT) NCAA Division III East Regionals Albany 75, St. Lawrence 66 (Potsdam, N.Y.) Potsdam 87, Albany 72 NCAA Division III East Regionals Albany 45, St. Lawrence 44 (Potsdam, N.Y.) Potsdam 68, Albany 63 ECAC Upstate New York Tournament Albany 70, Oswego State 66 (Clinton, N.Y.) Hamilton 64, Albany 54 ECAC Upstate New York Tournament Rochester 90, Albany 76 (Clinton, N.Y.) NCAA Division III East Regionals Worcester Polytechnic Institute 58, Albany 57 Albany 78, Westfield State 70 (Worcester, Mass.) ECAC Upstate New York Tournament Albany 98, SUNY-Utica 58 (Albany, N.Y.) Binghamton 62, Albany 61 (Albany, N.Y.) Binghamton 62, Albany 61 (Albany, N.Y.) Albany 73, Plattsburgh 72 (Albany, N.Y.) Hamilton 65, Albany 62 (Clinton, N.Y.) ECAC Upstate New York Tournament Albany 74, Union 60 (Albany, N.Y.) UALBANY'S POST-SEASON RECORD Tournament Appearances Won Lost Pct.			
1979 NCAA Division III South Regionals Savannah State 82, Albany 81 (OT) (Danville, Ky.) Albany 83, Lane (Tenn.) 82 (OT) 1980 NCAA Division III East Regionals Albany 75, St. Lawrence 66 (Potsdam, N.Y.) Potsdam 87, Albany 72 1981 NCAA Division III East Regionals Albany 45, St. Lawrence 44 (Potsdam, N.Y.) Potsdam 68, Albany 63 1982 ECAC Upstate New York Tournament Albany 70, Oswego State 66 (Clinton, N.Y.) Hamilton 64, Albany 54 1983 ECAC Upstate New York Tournament Rochester 90, Albany 76 (Clinton, N.Y.) 1984 ECAC Upstate New York Tournament Binghamton 46, Albany 44 (Binghamton, N.Y.) 1985 NCAA Division III East Regionals Worcester Polytechnic Institute 58, Albany 57 Albany 78, Westfield State 70 (Worcester, Mass.) 1986 ECAC Upstate New York Tournament Albany 98, SUNY-Utica 58 (Albany, N.Y.) Binghamton 62, Albany 61 (Albany, N.Y.) Binghamton 62, Albany 61 (Albany, N.Y.) Albany 73, Plattsburgh 72 (Albany, N.Y.) Hamilton 65, Albany 62 (Clinton, N.Y.) 1989 ECAC Upstate New York Tournament Albany 74, Union 60 (Albany, N.Y.) UALBANY'S POST-SEASON RECORD Tournament Appearances Won Lost Pct.			
Savannah State 82, Albany 81 (OT) (Danville, Ky.) Albany 83, Lane (Tenn.) 82 (OT) NCAA Division III East Regionals Albany 75, St. Lawrence 66 (Potsdam, N.Y.) Potsdam 87, Albany 72 NCAA Division III East Regionals Albany 45, St. Lawrence 44 (Potsdam, N.Y.) Potsdam 68, Albany 63 ECAC Upstate New York Tournament Albany 70, Oswego State 66 (Clinton, N.Y.) Hamilton 64, Albany 54 ECAC Upstate New York Tournament Rochester 90, Albany 76 (Clinton, N.Y.) NCAA Division III East Regionals Worcester Polytechnic Institute 58, Albany 57 Albany 78, Westfield State 70 (Worcester, Mass.) ECAC Upstate New York Tournament Albany 98, SUNY-Utica 58 (Albany, N.Y.) Binghamton 62, Albany 61 (Albany, N.Y.) Binghamton 62, Albany 61 (Albany, N.Y.) Hamilton 65, Albany 62 (Clinton, N.Y.) ECAC Upstate New York Tournament Albany 73, Plattsburgh 72 (Albany, N.Y.) Hamilton 65, Albany 62 (Clinton, N.Y.) ECAC Upstate New York Tournament Albany 74, Union 60 (Albany, N.Y.) UALBANY'S POST-SEASON RECORD Tournament Appearances Won Lost Pct.	1979		
Albany 83, Lane (Tenn.) 82 (OT) NCAA Division III East Regionals Albany 75, St. Lawrence 66 (Potsdam, N.Y.) Potsdam 87, Albany 72 NCAA Division III East Regionals Albany 45, St. Lawrence 44 (Potsdam, N.Y.) Potsdam 68, Albany 63 ECAC Upstate New York Tournament Albany 70, Oswego State 66 (Clinton, N.Y.) Hamilton 64, Albany 54 ECAC Upstate New York Tournament Rochester 90, Albany 76 (Clinton, N.Y.) Secac Upstate New York Tournament Binghamton 46, Albany 44 (Binghamton, N.Y.) NCAA Division III East Regionals Worcester Polytechnic Institute 58, Albany 57 Albany 78, Westfield State 70 (Worcester, Mass.) ECAC Upstate New York Tournament Albany 98, SUNY-Utica 58 (Albany, N.Y.) Binghamton 62, Albany 61 (Albany, N.Y.) Binghamton 62, Albany 61 (Albany, N.Y.) Albany 73, Plattsburgh 72 (Albany, N.Y.) Hamilton 65, Albany 62 (Clinton, N.Y.) ECAC Upstate New York Tournament Albany 74, Union 60 (Albany, N.Y.) UALBANY'S POST-SEASON RECORD Tournament Appearances Won Lost Pct.			1
1980 NCAA Division III East Regionals Albany 75, St. Lawrence 66 (Potsdam, N.Y.) Potsdam 87, Albany 72 1981 NCAA Division III East Regionals Albany 45, St. Lawrence 44 (Potsdam, N.Y.) Potsdam 68, Albany 63 1982 ECAC Upstate New York Tournament Albany 70, Oswego State 66 (Clinton, N.Y.) Hamilton 64, Albany 54 1983 ECAC Upstate New York Tournament Rochester 90, Albany 76 (Clinton, N.Y.) 1984 ECAC Upstate New York Tournament Binghamton 46, Albany 44 (Binghamton, N.Y.) 1985 NCAA Division III East Regionals Worcester Polytechnic Institute 58, Albany 57 Albany 78, Westfield State 70 (Worcester, Mass.) 1986 ECAC Upstate New York Tournament Albany 98, SUNY-Utica 58 (Albany, N.Y.) Binghamton 62, Albany 61 (Albany, N.Y.) Binghamton 62, Albany 61 (Albany, N.Y.) Albany 73, Plattsburgh 72 (Albany, N.Y.) Hamilton 65, Albany 62 (Clinton, N.Y.) 1989 ECAC Upstate New York Tournament Albany 74, Union 60 (Albany, N.Y.) UALBANY'S POST-SEASON RECORD Tournament			
Potsdam 87, Albany 72 1981 NCAA Division III East Regionals Albany 45, St. Lawrence 44 (Potsdam, N.Y.) Potsdam 68, Albany 63 1982 ECAC Upstate New York Tournament Albany 70, Oswego State 66 (Clinton, N.Y.) Hamilton 64, Albany 54 1983 ECAC Upstate New York Tournament Rochester 90, Albany 76 (Clinton, N.Y.) 1984 ECAC Upstate New York Tournament Binghamton 46, Albany 44 (Binghamton, N.Y.) 1985 NCAA Division III East Regionals Worcester Polytechnic Institute 58, Albany 57 Albany 78, Westfield State 70 (Worcester, Mass.) 1986 ECAC Upstate New York Tournament Albany 98, SUNY-Utica 58 (Albany, N.Y.) Binghamton 62, Albany 61 (Albany, N.Y.) Binghamton 62, Albany 61 (Albany, N.Y.) Albany 73, Plattsburgh 72 (Albany, N.Y.) Hamilton 65, Albany 62 (Clinton, N.Y.) 1989 ECAC Upstate New York Tournament Albany 74, Union 60 (Albany, N.Y.)	1980		
1981 NCAA Division III East Regionals Albany 45, St. Lawrence 44 (Potsdam, N.Y.) Potsdam 68, Albany 63 1982 ECAC Upstate New York Tournament Albany 70, Oswego State 66 (Clinton, N.Y.) Hamilton 64, Albany 54 1983 ECAC Upstate New York Tournament Rochester 90, Albany 76 (Clinton, N.Y.) 1984 ECAC Upstate New York Tournament Binghamton 46, Albany 44 (Binghamton, N.Y.) 1985 NCAA Division III East Regionals Worcester Polytechnic Institute 58, Albany 57 Albany 78, Westfield State 70 (Worcester, Mass.) 1986 ECAC Upstate New York Tournament Albany 98, SUNY-Utica 58 (Albany, N.Y.) Binghamton 62, Albany 61 (Albany, N.Y.) Binghamton 62, Albany 61 (Albany, N.Y.) Albany 73, Plattsburgh 72 (Albany, N.Y.) Hamilton 65, Albany 62 (Clinton, N.Y.) 1989 ECAC Upstate New York Tournament Albany 74, Union 60 (Albany, N.Y.) UALBANY'S POST-SEASON RECORD Tournament Appearances Won Lost Pct.		Albany 75, St. Lawrence 66 (Potsdam, N.Y.)	
Albany 45, St. Lawrence 44 (Potsdam, N.Y.) Potsdam 68, Albany 63 1982 ECAC Upstate New York Tournament Albany 70, Oswego State 66 (Clinton, N.Y.) Hamilton 64, Albany 54 1983 ECAC Upstate New York Tournament Rochester 90, Albany 76 (Clinton, N.Y.) 1984 ECAC Upstate New York Tournament Binghamton 46, Albany 44 (Binghamton, N.Y.) 1985 NCAA Division III East Regionals Worcester Polytechnic Institute 58, Albany 57 Albany 78, Westfield State 70 (Worcester, Mass.) 1986 ECAC Upstate New York Tournament Albany 98, SUNY-Utica 58 (Albany, N.Y.) Binghamton 62, Albany 61 (Albany, N.Y.) Binghamton 62, Albany 61 (Albany, N.Y.) Albany 73, Plattsburgh 72 (Albany, N.Y.) Hamilton 65, Albany 62 (Clinton, N.Y.) 1989 ECAC Upstate New York Tournament Albany 74, Union 60 (Albany, N.Y.) UALBANY'S POST-SEASON RECORD Tournament Appearances Won Lost Pct.		Potsdam 87, Albany 72	•
Potsdam 68, Albany 63 1982 ECAC Upstate New York Tournament Albany 70, Oswego State 66 (Clinton, N.Y.) Hamilton 64, Albany 54 1983 ECAC Upstate New York Tournament Rochester 90, Albany 76 (Clinton, N.Y.) 1984 ECAC Upstate New York Tournament Binghamton 46, Albany 44 (Binghamton, N.Y.) 1985 NCAA Division III East Regionals Worcester Polytechnic Institute 58, Albany 57 Albany 78, Westfield State 70 (Worcester, Mass.) 1986 ECAC Upstate New York Tournament Albany 98, SUNY-Utica 58 (Albany, N.Y.) Binghamton 62, Albany 61 (Albany, N.Y.) Binghamton 62, Albany 61 (Albany, N.Y.) Albany 73, Plattsburgh 72 (Albany, N.Y.) Hamilton 65, Albany 62 (Clinton, N.Y.) 1989 ECAC Upstate New York Tournament Albany 74, Union 60 (Albany, N.Y.) UALBANY'S POST-SEASON RECORD Tournament Appearances Won Lost Pct.	1981		
1982 ECAC Upstate New York Tournament Albany 70, Oswego State 66 (Clinton, N.Y.) Hamilton 64, Albany 54 1983 ECAC Upstate New York Tournament Rochester 90, Albany 76 (Clinton, N.Y.) 1984 ECAC Upstate New York Tournament Binghamton 46, Albany 44 (Binghamton, N.Y.) 1985 NCAA Division III East Regionals Worcester Polytechnic Institute 58, Albany 57 Albany 78, Westfield State 70 (Worcester, Mass.) 1986 ECAC Upstate New York Tournament Albany 98, SUNY-Utica 58 (Albany, N.Y.) Binghamton 62, Albany 61 (Albany, N.Y.) 1987 ECAC Upstate New York Tournament Albany 72, Hartwick 60 (Albany, N.Y.) Hamilton 65, Albany 62 (Clinton, N.Y.) 1989 ECAC Upstate New York Tournament Albany 74, Union 60 (Albany, N.Y.) UALBANY'S POST-SEASON RECORD Tournament Appearances Won Lost Pct.		Albany 45, St. Lawrence 44 (Potsdam, N.Y.)	
Albany 70, Oswego State 66 (Clinton, N.Y.) Hamilton 64, Albany 54 1983 ECAC Upstate New York Tournament Rochester 90, Albany 76 (Clinton, N.Y.) 1984 ECAC Upstate New York Tournament Binghamton 46, Albany 44 (Binghamton, N.Y.) 1985 NCAA Division III East Regionals Worcester Polytechnic Institute 58, Albany 57 Albany 78, Westfield State 70 (Worcester, Mass.) 1986 ECAC Upstate New York Tournament Albany 98, SUNY-Utica 58 (Albany, N.Y.) Binghamton 62, Albany 61 (Albany, N.Y.) Binghamton 62, Albany 61 (Albany, N.Y.) Albany 73, Plattsburgh 72 (Albany, N.Y.) Hamilton 65, Albany 62 (Clinton, N.Y.) 1989 ECAC Upstate New York Tournament Albany 74, Union 60 (Albany, N.Y.) UALBANY'S POST-SEASON RECORD Tournament Appearances Won Lost Pct.			•
Hamilton 64, Albany 54 1983 ECAC Upstate New York Tournament Rochester 90, Albany 76 (Clinton, N.Y.) 1984 ECAC Upstate New York Tournament Binghamton 46, Albany 44 (Binghamton, N.Y.) 1985 NCAA Division III East Regionals Worcester Polytechnic Institute 58, Albany 57 Albany 78, Westfield State 70 (Worcester, Mass.) 1986 ECAC Upstate New York Tournament Albany 98, SUNY-Utica 58 (Albany, N.Y.) Binghamton 62, Albany 61 (Albany, N.Y.) Binghamton 62, Albany 61 (Albany, N.Y.) Albany 72, Hartwick 60 (Albany, N.Y.) Hamilton 65, Albany 62 (Clinton, N.Y.) 1989 ECAC Upstate New York Tournament Albany 74, Union 60 (Albany, N.Y.) UALBANY'S POST-SEASON RECORD Tournament Appearances Won Lost Pct.	1982		
1983 ECAC Upstate New York Tournament Rochester 90, Albany 76 (Clinton, N.Y.) 1984 ECAC Upstate New York Tournament Binghamton 46, Albany 44 (Binghamton, N.Y.) 1985 NCAA Division III East Regionals Worcester Polytechnic Institute 58, Albany 57 Albany 78, Westfield State 70 (Worcester, Mass.) 1986 ECAC Upstate New York Tournament Albany 98, SUNY-Utica 58 (Albany, N.Y.) Binghamton 62, Albany 61 (Albany, N.Y.) 1987 ECAC Upstate New York Tournament Albany 72, Hartwick 60 (Albany, N.Y.) Albany 73, Plattsburgh 72 (Albany, N.Y.) Hamilton 65, Albany 62 (Clinton, N.Y.) 1989 ECAC Upstate New York Tournament Albany 74, Union 60 (Albany, N.Y.) UALBANY'S POST-SEASON RECORD Tournament Appearances Won Lost Pct.			
Rochester 90, Albany 76 (Clinton, N.Y.) 1984 ECAC Upstate New York Tournament Binghamton 46, Albany 44 (Binghamton, N.Y.) 1985 NCAA Division III East Regionals Worcester Polytechnic Institute 58, Albany 57 Albany 78, Westfield State 70 (Worcester, Mass.) 1986 ECAC Upstate New York Tournament Albany 98, SUNY-Utica 58 (Albany, N.Y.) Binghamton 62, Albany 61 (Albany, N.Y.) 1987 ECAC Upstate New York Tournament Albany 72, Hartwick 60 (Albany, N.Y.) Albany 73, Plattsburgh 72 (Albany, N.Y.) Hamilton 65, Albany 62 (Clinton, N.Y.) 1989 ECAC Upstate New York Tournament Albany 74, Union 60 (Albany, N.Y.) UALBANY'S POST-SEASON RECORD Tournament Appearances Won Lost Pct.			
1984 ECAC Upstate New York Tournament Binghamton 46, Albany 44 (Binghamton, N.Y.) 1985 NCAA Division III East Regionals Worcester Polytechnic Institute 58, Albany 57 Albany 78, Westfield State 70 (Worcester, Mass.) 1986 ECAC Upstate New York Tournament Albany 98, SUNY-Utica 58 (Albany, N.Y.) Binghamton 62, Albany 61 (Albany, N.Y.) 1987 ECAC Upstate New York Tournament Albany 72, Hartwick 60 (Albany, N.Y.) Albany 73, Plattsburgh 72 (Albany, N.Y.) Hamilton 65, Albany 62 (Clinton, N.Y.) 1989 ECAC Upstate New York Tournament Albany 74, Union 60 (Albany, N.Y.) UALBANY'S POST-SEASON RECORD Tournament Appearances Won Lost Pct.	1983		•
Binghamton 46, Albany 44 (Binghamton, N.Y.) NCAA Division III East Regionals Worcester Polytechnic Institute 58, Albany 57 Albany 78, Westfield State 70 (Worcester, Mass.) ECAC Upstate New York Tournament Albany 98, SUNY-Utica 58 (Albany, N.Y.) Binghamton 62, Albany 61 (Albany, N.Y.) 1987 ECAC Upstate New York Tournament Albany 72, Hartwick 60 (Albany, N.Y.) Albany 73, Plattsburgh 72 (Albany, N.Y.) Hamilton 65, Albany 62 (Clinton, N.Y.) 1989 ECAC Upstate New York Tournament Albany 74, Union 60 (Albany, N.Y.) UALBANY'S POST-SEASON RECORD Tournament Appearances Won Lost Pct.			
1985 NCAA Division III East Regionals Worcester Polytechnic Institute 58, Albany 57 Albany 78, Westfield State 70 (Worcester, Mass.) 1986 ECAC Upstate New York Tournament Albany 98, SUNY-Utica 58 (Albany, N.Y.) Binghamton 62, Albany 61 (Albany, N.Y.) 1987 ECAC Upstate New York Tournament Albany 72, Hartwick 60 (Albany, N.Y.) Albany 73, Plattsburgh 72 (Albany, N.Y.) Hamilton 65, Albany 62 (Clinton, N.Y.) 1989 ECAC Upstate New York Tournament Albany 74, Union 60 (Albany, N.Y.) UALBANY'S POST-SEASON RECORD Tournament Appearances Won Lost Pct.	1984		
Worcester Polytechnic Institute 58, Albany 57 Albany 78, Westfield State 70 (Worcester, Mass.) 1986 ECAC Upstate New York Tournament Albany 98, SUNY-Utica 58 (Albany, N.Y.) Binghamton 62, Albany 61 (Albany, N.Y.) 1987 ECAC Upstate New York Tournament Albany 72, Hartwick 60 (Albany, N.Y.) Albany 73, Plattsburgh 72 (Albany, N.Y.) Hamilton 65, Albany 62 (Clinton, N.Y.) 1989 ECAC Upstate New York Tournament Albany 74, Union 60 (Albany, N.Y.) UALBANY'S POST-SEASON RECORD Tournament Appearances Won Lost Pct.			•
Albany 78, Westfield State 70 (Worcester, Mass.) 1986 ECAC Upstate New York Tournament Albany 98, SUNY-Utica 58 (Albany, N.Y.) Binghamton 62, Albany 61 (Albany, N.Y.) 1987 ECAC Upstate New York Tournament Albany 72, Hartwick 60 (Albany, N.Y.) Albany 73, Plattsburgh 72 (Albany, N.Y.) Hamilton 65, Albany 62 (Clinton, N.Y.) 1989 ECAC Upstate New York Tournament Albany 74, Union 60 (Albany, N.Y.) UALBANY'S POST-SEASON RECORD Tournament Appearances Won Lost Pct.	1985		
1986 ECAC Upstate New York Tournament Albany 98, SUNY-Utica 58 (Albany, N.Y.) Binghamton 62, Albany 61 (Albany, N.Y.) 1987 ECAC Upstate New York Tournament Albany 72, Hartwick 60 (Albany, N.Y.) Albany 73, Plattsburgh 72 (Albany, N.Y.) Hamilton 65, Albany 62 (Clinton, N.Y.) 1989 ECAC Upstate New York Tournament Albany 74, Union 60 (Albany, N.Y.) UALBANY'S POST-SEASON RECORD Tournament Appearances Won Lost Pct.			
Albany 98, SUNY-Utica 58 (Albany, N.Y.) Binghamton 62, Albany 61 (Albany, N.Y.) 1987 ECAC Upstate New York Tournament Albany 72, Hartwick 60 (Albany, N.Y.) Albany 73, Plattsburgh 72 (Albany, N.Y.) Hamilton 65, Albany 62 (Clinton, N.Y.) 1989 ECAC Upstate New York Tournament Albany 74, Union 60 (Albany, N.Y.) UALBANY'S POST-SEASON RECORD Tournament Appearances Won Lost Pct.	4000		
Binghamton 62, Albany 61 (Albany, N.Y.) 1987 ECAC Upstate New York Tournament Albany 72, Hartwick 60 (Albany, N.Y.) Albany 73, Plattsburgh 72 (Albany, N.Y.) Hamilton 65, Albany 62 (Clinton, N.Y.) 1989 ECAC Upstate New York Tournament Albany 74, Union 60 (Albany, N.Y.) UALBANY'S POST-SEASON RECORD Tournament Appearances Won Lost Pct.	1986	•	
1987 ECAC Upstate New York Tournament Albany 72, Hartwick 60 (Albany, N.Y.) Albany 73, Plattsburgh 72 (Albany, N.Y.) Hamilton 65, Albany 62 (Clinton, N.Y.) 1989 ECAC Upstate New York Tournament Albany 74, Union 60 (Albany, N.Y.) UALBANY'S POST-SEASON RECORD Tournament Appearances Won Lost Pct.			
Albany 72, Hartwick 60 (Albany, N.Y.) Albany 73, Plattsburgh 72 (Albany, N.Y.) Hamilton 65, Albany 62 (Clinton, N.Y.) 1989 ECAC Upstate New York Tournament Albany 74, Union 60 (Albany, N.Y.) UALBANY'S POST-SEASON RECORD Tournament Appearances Won Lost Pct.	1007		
Albany 73, Plattsburgh 72 (Albany, N.Y.) Hamilton 65, Albany 62 (Clinton, N.Y.) 1989 ECAC Upstate New York Tournament Albany 74, Union 60 (Albany, N.Y.) UALBANY'S POST-SEASON RECORD Tournament Appearances Won Lost Pct.	1907		
Hamilton 65, Albany 62 (Clinton, N.Y.) 1989 ECAC Upstate New York Tournament Albany 74, Union 60 (Albany, N.Y.) UALBANY'S POST-SEASON RECORD Tournament Appearances Won Lost Pct.			
1989 ECAC Upstate New York Tournament Albany 74, Union 60 (Albany, N.Y.) UALBANY'S POST-SEASON RECORD Tournament Appearances Won Lost Pct.			
Albany 74, Union 60 (Albany, N.Y.) UALBANY'S POST-SEASON RECORD Tournament Appearances Won Lost Pct.	1000		
UALBANY'S POST-SEASON RECORD Tournament Appearances Won Lost Pct.	1303		-
Tournament Appearances Won Lost Pct.		Albany 74, Union of (Albany, N.T.)	-
Tournament Appearances Won Lost Pct.	UALF	BANY'S POST-SEASON RECORD	
	1		2
	NCAA	• • • • • • • • • • • • • • • • • • • •	



Richard "Doc" Sauers posted a 702-330 record in 41 seasons. He is among college basketball's all-time winningest coaches.

Albany 85, St. John Fisher 75 (Albany, N.Y.) Albany 83, Geneseo 76 (Albany, N.Y.)

990 NCAA Division III East Regionals
 Albany 85, Potsdam 75 (Potsdam, N.Y.)
 North Adams State 69, Albany 66 (Albany, N.Y.)
 Southeastern Mass. 92, Albany 91 (Albany, N.Y.)

992 NCAA Division III East Regionals
Albany 72, New York U. 66 (New York, N.Y.)
Rochester 75, Albany 49 (Rochester, N.Y.)

994 NCAA Division III East Regionals
Albany 84, St. John Fisher 72 (Albany, N.Y.)
Albany 60, Richard Stockton 54 (Albany, N.Y.)
New York U. 67, Albany 65 (Albany, N.Y.)

995 NCAA Division III East Regionals
Albany 92, St. John Fisher 84 (Rochester, N.Y.)
Geneseo 71, Albany 70 (Albany, N.Y.)

1996 New England Collegiate Conference Tournament
Quarterfinal Round:
LeMoyne 76, Albany 73 (OT) (Syracuse, N.Y.)

997 New England Collegiate Conference Tournament
Quarterfinal Round:
Mass.-Lowell 61, Albany 50 (Albany, N.Y.)

1998 ECAC Division II Tournament
Semifinal Round:
Merrimack 92, Albany 82 (Albany, N.Y.)
1999 ECAC Division II Tournament

Merrimack 76, Albany 62 (Newark, N.J.)

2002 America East Conference Tournament

Quarterfinal Round:

Semifinal Round:

Hartford 65, Albany 49 (Boston, Mass.)

America East Conference Tournament
Quarterfinal Round:
Vermont 81, Albany 62 (Boston, Mass.)

2004 America East Conference Tournament
Quarterfinal Round:
New Hampshire 43, Albany 38 (Boston, Mass.)



ECAC

NAIA

Total

Conference

11

4

5

31

9

5

5

32

11

2

0

24

.550

.286

.000

.429


YEAR-BY-YEAR RECORDS

MEN'S BASKETBALL


a market of		11			-				- 12
Year	Coach	Won	Lost		1945	No Team			
1910	No Coach	4	4	.500	1946	Merlin Hathaway	4	5	.444
1911	No Coach	3	3	.500	1947	Merlin Hathaway	2	14	.125
1912	No Coach	1	4	.200	1948	Merlin Hathaway	6	8	.429
1913	Arch B. Swaim	7	3	.700	1949	Merlin Hathaway	7	14	.333
1914	Arch B. Swaim	10	3	.769	1950	Merlin Hathaway	4	15	.211
1915	Arch B. Swaim	5	1	.833	1951	Merlin Hathaway	6	13	.316
1916	Arch B. Swaim	4	3	.571	1952	Merlin Hathaway	12	6	.667
1917	Edward Wachter	3	11	.214	1953	Merlin Hathaway	11	9	.550
1918	Arthur C. Maroney	4	8	.333	1954	Merlin Hathaway	13	7	.650
1919	Arthur C. Maroney	6	3	.667	1955	Merlin Hathaway	2	16	.111
1920	Wilfred Clarke	4	8	.333	1956	Richard Sauers	11	9	.550
1921	Francis Snavely	6	6	.500	1957	Richard Sauers	17	5	.773
1922	Francis Snavely	0	5	.000	1958	Richard Sauers	17	5	.773
1923	Francis Snavely	1	9	.100	1959	Richard Sauers	17	8	.680
1924	Francis Snavely	0	11	.000	1960	Richard Sauers	16	10	.615
1925	Rutherford Baker	5	5	.500	1961	Richard Sauers	22	6	.786
1926	Rutherford Baker	8	5	.615	1962	Richard Sauers	19	6	.760
1927	Rutherford Baker	10	1	.909	1963	Richard Sauers	14	12	.538
1928	Rutherford Baker	7	2	.778	1964	Richard Sauers	11	11	.500
1929	Rutherford Baker	8	2	.800	1965	Richard Sauers	16	6	.727
1930	Rutherford Baker	4	6	.400	1966	Richard Sauers	13	9	.591
1931	Rutherford Baker	3	7	.300	1967	Richard Sauers	15	7	.682
1932	Rutherford Baker	6	2	.750	1968	Richard Sauers	18	4	.818
1933	Rutherford Baker	7	3	.700	1969	Richard Sauers	18	6	.750
1934	Rutherford Baker	4	3	.571	1970	Richard Sauers	13	9	.591
1935	Rutherford Baker	8	1	.889	1971	Richard Sauers	17	5	.773
1936	Irving Goewey	7	9	.438	1972	Richard Sauers	17	6	.739
1937	G. Hatfield	6	10	.375	1973	Richard Sauers	17	8	.680
1938	G. Elliott Hatfield	9	5	.643	1974	Richard Sauers	17	8	.680
1939	G. Elliott Hatfield	6	6	.500	1975	Richard Sauers	15	10	.600
1940	G. Elliott Hatfield	4	7	.364	1976	Richard Sauers	12	11	.522
1941	G. Elliott Hatfield	2	10	.167	1977	Richard Sauers	19	7	.731
1942	G. Elliott Hatfield	3	8	.273	1978	Richard Sauers	15	9	.625
1943	Hatfield/H. Grogan	1	11	.083	1979	Richard Sauers	20	7	.741
1944	No Team				1980	Richard Sauers	21	6	.778

11				907. 全载
1981	Richard Sauers	23	5	.821
1982	Richard Sauers	18	10	.643
1983	Richard Sauers	17	10	.630
1984	Richard Sauers	14	11	.560
1985	Richard Sauers	22	6	.786
1986	Richard Sauers	18	9	.667
1987	Richard Sauers	21	7	.750
1988	Barry Cavanaugh	16	10	.615
1989	Richard Sauers	20	8	.714
1990	Richard Sauers	20	9	.690
1991	Richard Sauers	14	12	.538
1992	Richard Sauers	21	7	.750
1993	Richard Sauers	15	10	.600
1994	Richard Sauers	25	3	.893
1995	Richard Sauers	18	8	.692
1996	Richard Sauers	12	15	.444
1997	Richard Sauers	17	10	.630
1998	Scott Hicks	19	8	.704
1999	Scott Hicks	14	14	.500
2000	Scott Hicks	11	17	.393
2001	Scott Beeten	6	22	.214
2002	S. Beeten/Will Brown	8	20	.286
2003	Will Brown	7	21	.250
2004	Will Brown	5	23	.179






Morrison Teague is a member of the University at Albany's Athletic Hall of Fame. At 6-foot-3, he ranks among the top 10 in scoring (1,526), rebounding (723) and steals (121).



Adam Ursprung, a first-team All-America choice in 1987, was a three-time All-SUNYAC forward. He is listed on UAlbany's all-time charts in scoring (1,404) and rebounding (913).



Matthew Haggarty, who set a single-season record with 94 three-point field goals in 1999-00, is 18th on the all-time scoring list with 1,096 points and first in career 3-pointers (256).





BASKETBALL CAPTAINS (since 1950)

1950: Linc Marzello
1951: Jim Warden
1952: Bob Brown
1953: Bob Taber
1954: John Centra
1955: Nels LaRoe, Gerry McDonald
1956: Sig Smith

1957: Jack Minon

1958: Dick Causey, Don Mayer
1959: Gary Holway
1960: Dennis Johnson
1961: Don Cohen,
Sherwin Bowen
1962: John Wallace,
Roger Casey

1963: Jim Oppedisano,Don DeLuca1964: Paul Sheehan

1965: Dick Crossett,
Dan Zeh

1966: Jim Constantino1967: Jim Constantino1968: Larry Marcus1969: Rich Margison,

Scott Price
1970: Jack Adams

1971: Jack Jordan, Alan Reid

1972: John Quattrocchi1973: John Quattrocchi, Reggie Smith

1974: Reggie Smith, Byron Miller

1975: Pete Koola 1976: Bob Audi 1977: Bob Audi 1978: Kevin Keane

1979: Barry Cavanaugh, Carmelo Verdejo

1980: Winston Royal 1981: Ray Cesare,

Rob Clune 1982: Joe Jednak,

Ron Simmons 1983: John Dieckelman

1984: Wilson Thomas 1985: David Adam, Dan Croutier

Former captain Stephen Mulderry, who was among the missing in the World Trade Center tragedy of September 11, 2001, led UAlbany to an NCAA appearance in 1990.



The National Football League's New York Giants made the University at Albany its summer training camp home in 1996. University Field (above) is the site for the Giants' annual scrimmage. Giants training camp drew a record 45,040 fans in 2004. The Giants will continue to hold their summer camp on the UAlbany campus through 2006.

ALL-TIME CAPTAINS

1986: Doug Kilmer, Brian Kauppila
1987: Mike Cinque, Adam Ursprung
1988: Brett Axelrod, John Carmello
1989: Stephen Jermyn,

Morrison Teague 1990: Stephen Mulderry, Stephen Sauers

1991: Michael Shene1992: Jeff Farnsworth,Ed Feller

1993: Jason Graber, Garry Murray

1994: Jason Graber 1995: Ted Hotaling 1996: Rich Dormer 1997: Rich Dormer, Andre Duncan, Tom McGoldrick

1998: Andre Duncan, Darrin Jahnel, Tom McGoldrick 1999: Todd Cetnar,

Matthew Haggarty,
Bob Markel

2000: Todd Cetnar, Matthew Haggary, Will Brand


2001: Will Brand, Karim Ouattara, Joe Vukovic

2002: Will Brand, Joe Vukovic,

Antione Johnson 2003: Antione Johnson,

Earv Opong, Brian Barnes 2004: Levi Levine

2005: Aquawasi St. Hillaire Christopher Wyatt Lucious Jordan





ALL-TIME OPPONENTS

MEN'S BASKETBALL

		S 10	12	1	150				LEGIN	CONTRACTOR IN
	First	Last				King's (PA)	11-28-79	01-04-84	3	2
Opponent	Game	Game	W	L		Lafayette	02-07-00	12-30-02	0	4
Adelphi	02-02-63		1	0		Lane	03-03-79		1	0
Alfred	02-24-27	12-07-91	3	3		Lehigh	01-08-00	12-22-03	2	1
				1		•				
Allegheny	11-30-91	40.04.00	0			Le Moyne	03-08-69	11-20-96	2	3
American Internation		12-31-96	0	2		Liberty	12-04-99	01-03-01	1	1
Arkansas-Little Roc			0	1		Long Beach State	12-29-99		0	1
Army	02-02-00	12-05-03	4	3		Long Island	03-09-29	12-10-03	0	3
Assumption	01-03-98		1	0		Maine	01-02-02	02-14-04	0	6
Baldwin Wallace	12-28-77		0	1		Maine-Presque Isle	11-17-96		1	0
Bard	03-06-37	12-04-37	2	0		Manhattan	12-07-17	02-04-39	3	5
Barry	11-28-97		0	1		Marist	12-19-64	01-07-78	8	2
•	02-16-49		50	22				02-04-04	1	1
Binghamton		02-11-04				Maryland-Baltimore County				
Bridgeport	01-06-96	01-18-99	7	1		Maryland State	12-30-60	03-08-61	0	3
Bridgewater	02-21-36		1	0		Maryland Eastern Shore	11-23-99	01-09-01	0	3
Brockport	12-19-35	01-09-82	10	7		Marymount	02-19-90		1	0
Brooklyn	02-05-38	03-07-70	5	0		Massachusetts	03-09-18	12-28-03	2	1
Brooklyn Polytechni	c 02-11-26	02-06-60	11	11		Massachusetts-Lowell	02-14-30	01-16-99	5	6
Boston U.	01-24-02	02-01-04	0	6		M.I.T.	02-16-35		1	0
Bucknell	02-23-00	11-26-02	1	3		Merrimack	02-08-63	03-06-98	2	4
				21					4	4
Buffalo	12-07-62	12-12-90	9			Middlebury	02-15-19	12-05-82	-	
Buffalo State	03-05-26	12-12-93	13	17		Molloy	11-28-98		0	1
C.W. Post	12-13-75	01-27-79	3	0		Monmouth	12-11-99	12-09-00	0	2
California	12-11-00		0	1		Montclair State	02-12-31	01-04-92	9	8
Castleton State	12-04-91	11-30-94	4	0		Mount St. Mary	01-30-93	01-26-95	3	0
Catholic	01-11-88	11-18-00	2	2		Muhlenberg	01-03-86		0	1
Central Connecticut		11-17-00	8	17		Muskingum	12-30-75		0	1
C.C.N.Y.	11-18-83		1	0		Nazareth	11-23-86		0	1
Clarkson			4	11					-	
	01-12-17	12-16-43				Navy	02-01-19		1	0
Coast Guard	12-14-28		1	0		Newark Teachers	03-04-22	12-14-29	1	1
Colgate	02-24-16	12-02-03	2	13		New Hampshire	01-20-02	03-05-04	4	3
Columbia	01-22-01	01-15-02	1	1		New Hampshire College	12-10-95	02-10-99	3	5
Cooper Union	12-07-23	02-17-33	5	3		New Haven	01-07-56	01-30-99	7	6
Connecticut	02-24-21		0	1		New Paltz	12-12-25	01-10-90	46	9
Cornell	12-30-00		1	0		New York Maritime	01-16-48	01-09-62	7	12
Cortland	02-20-25	01-21-95	36	11		New York Tech	03-05-20	03-01-29	2	2
Curry	12-14-51		1	0		New York U.	03-05-92	03-12-94	1	1
•				4					-	
Dartmouth	12-17-27	01-25-03	2			Niagara	01-08-17	11-21-00	1	9
Delaware State	01-19-00	02-28-01	0	2		North Adams State	03-02-35	02-07-95	9	1
Drew	12-09-33	01-19-35	2	0		Northeastern	01-26-02	02-29-04	1	5
Duquesne	11-14-98		0	1		Norwich	02-05-29	11-17-89	4	0
Dyke	12-30-80		1	0		Notre Dame	11-30-02		0	1
East Stroudsburg	12-01-96	12-13-97	2	0		Ohio State	11-20-01		0	1
Eastern Connecticu		02-04-92	11	4		Old Westbury	12-14-87	11-26-96	8	1
Eckerd	11-15-97		1	0		Oneonta State	01-20-50	01-31-95	46	22
Elmira			4	1		Oshkosh		01-31-93	0	1
	02-13-93	02-11-95		•			12-29-77		•	
Elon	11-26-99	01-06-01	2	0		Oswego State	02-14-25	02-23-82	31	15
Fairleigh Dickinson	03-06-59		0	1		Pace	01-20-56	01-30-65	10	0
Fitchburg State	02-20-14	02-11-49	2	1		Pittsburgh	11-28-03		0	1
Fordham	02-17-23		0	1		Plattsburgh	12-11-26	11-28-95	55	24
Franklin Pierce	01-13-96	02-03-99	2	6		Plymouth State	12-15-90	01-28-91	1	1
Fredonia	02-14-72	02-03-79	7	1		Potsdam	01-22-49	12-10-94	55	23
Gannon	02-17-78		0	1		Pratt	12-20-13	01-29-70	13	14
Geneseo	01-28-22	03-04-95	13	4		Providence	02-24-28		1	0
Georgia Southweste		44.00.00	0	1		Queens	12-11-48	12-30-97	2	0
Green Mountain	12-29-90	11-26-00	7	0		Quinnipiac	12-15-79	12-23-02	2	2
Hartford	01-12-56	02-21-04	6	5		Rensselaer	12-08-13	01-17-95	42	22
Hartwick	12-04-31	02-14-95	19	27		Richard Stockton	03-11-94		1	0
Harvard	01-05-00	12-02-00	1	1		Rider	03-06-58		0	1
Hamilton	02-28-19	01-20-94	18	16		Robert Morris	12-23-01	12-21-02	2	0
Hilbert	12-30-95		1	0		Rochester	02-26-83	03-07-92	0	2
Hobart	03-03-17	01-15-71	13	4		R.I.T.	02-17-67	11-21-80	3	0
			1	0		Rollins			0	2
Howard	12-27-60						01-05-77	01-11-79		
Hunter	12-13-83	12-29-84	2	2		Rowan	12-30-59	12-31-60	2	0
Ithaca	01-10-47	01-10-95	18	16		Rutgers	02-14-00		0	1
Jamaica Teachers	01-17-25	01-11-30	1	3		Sacred Heart	01-07-96	12-20-03	3	6
Jersey City State	03-05-32	12-29-89	5	1		St. Anselm	01-03-87		0	1
Johnson & Wales	12-02-94		1	0		St. Bonaventure	02-04-26	01-12-29	0	3
Johnson State	12-30-94		1	0		St. Francis (NY)	01-04-71		1	0
John Jay	12-29-83		1	0		St. John's	02-20-16	01-10-24	3	5
Keene State	01-14-96	01-14-97	4	0		St. John Fisher	03-08-89	03-02-95	4	1
Keuka	02-09-95	11-21-95	2	0		St. Joseph (VT)	02-08-99		1	0






ALL-TIME OPPONENTS

St. Lawrence	12-20-16	03-06-81	12	14
St. Leo	01-07-77	01-13-79	1	1
St. Michael's	12-04-20	12-12-47	12	10
St. Rose	01-04-98		1	0
St. Stephen's	02-19-21	03-03-34	6	5
St. Thomas	11-29-97		1	0
Salem State	11-22-86		0	1
Savage P.E.	02-12-26		0	1
Savannah State	03-02-79		0	1
Scranton	01-06-71	12-28-89	2	1
Seton Hall	01-07-25		0	1
Siena	01-05-40	11-21-03	17	26
Skidmore	02-04-85	01-06-97	17	3
Southeastern Mass.	03-10-90		0	1
Southern Conn. State	12-12-41	01-23-99	23	20
Southern Maine	12-09-91		1	0
Southern Vermont	02-18-95	01-25-00	4	1
Springfield	01-07-79	01-10-81	2	0
Staten Island	02-12-83	12-03-94	5	4
Stevens Tech	02-15-17	02-02-18	0	2
Stonehill	12-31-95		0	1
Stony Brook	01-31-68	02-18-04	26	13
Suffolk	02-12-60	02-09-62	3	0
Syracuse	02-20-19	12-28-02	0	6
Teikyo Post	01-09-97	11-18-98	2	1
Texas A&M-Corpus Christi	01-17-00	01-15-00	1	1
Texas-Pan American	01-13-00		0	1
Toledo	11-21-98		0	1
Trinity	02-27-88	02-25-89	1	1
Tufts	01-06-79		1	0
Union	12-12-15	12-14-94	31	22
Upsala	11-22-80	01-13-94	4	0
Urbana	12-29-75		1	0
Utah State	12-39-00		Ö	1
Utica	02-19-48	02-06-82	39	16
SUNY-Utica	03-01-86	02-00-02	2	0
Vermont	12-17-25	02-26-04	1	11
Villanova	DNP	02-20-04	'	
Wagner	03-07-69	12-30-03	0	3
Webb Institute	03-07-03	12 30 03	1	0
Wesleyan	03-01-30	02-06-89	1	1
West Chester	01-27-69		1	0
Western Connecticut	01-27-09	12-05-92	3	0
Westfield State	03-02-85	11-18-88	3	0
Widener	12-29-87	12-29-93	1	1
William Paterson	12-29-67	12-29-93	1	0
Williams	01-12-18	12-07-81 	4	8 1
Warenester Delute chair	12-29-80		0	
Worcester Polytechnic	03-01-85	40.00.04	0	1
Yale	01-31-00	12-08-01	1	1
York	11-25-84		1	0





Scott Hicks served as UAlbany's head coach from 1997-2000.



Jason Graber, who led UAlbany to the 1994 NCAA Division III Elite Eight, is second on the all-time scoring list with 1,608 points. He was inducted into the University's Athletic Hall of Fame in 1999.

RACC RECORDS

(maividuai)	
Points:	34, Brett Mirliani (St. Lawrence) vs.
	Green Mountain, 12-5-92
	44 5 ((44)

(Individual)

Free Throws:

Rebounds:

Assists:

Steals:

(Team)

Blocked Shots:

Field Goals: 14, Brett Mirliani (St. Lawrence) vs.
Green Mountain, 12-5-92 (22 attempts)

FG Attempts: 29, Adrian Matthew (Rowan) vs. New York U., 3-11-94 (9 made)

Herdol Christie (Bridgeport) vs. Albany, 1-6-96 (9 made)

13, Jason Graber (Albany) vs. Richard Stockton, 3-11-94 (13 attempts)

Jamar Wilson (Albany) vs. Stony Brook, 2-14-03 (14 attempts)

FT Attempts: 18, Akil Screen (Skidmore) vs. Albany, 3-11-94 (8 made)
3-Point FG: 9, E.J. Gallup (Albany) vs. Army,

2-7-01 (14 attempts)
3FG Attempts: 20, Kevin Vahey (New York Tech) vs. Hilbert,

12-31-95 (7 made)
19, Scott Smith (New Hampshire College) vs.

Massachusetts-Lowell, 2-25-97 12, Donald Johnson (Franklin Pierce) vs. Albany,

12, Donald Johnson (Franklin Pierce) vs. Albany, 1-24-98

8, Shaun Wynn (Boston U.) vs. Albany, 1-4-04

6, Jason Ferrier (Albany) vs. SUNY-Utica, 2-2-93 Dave Schloss (Albany) vs. Molloy, 11-28-98 Dave Schloss (Albany) vs. Yale, 1-31-00

Points: 108, Albany (vs. Southern Vermont), 1-25-00
Two Teams: 198, (Md.-Eastern Shore 102, Albany 96, 1-9-01)
Longest Game: 3OT, (New York U. 80, Rowan 75, 3-11-94)

(Albany 91, Oneonta State 85, 1-31-95) (Md.-Eastern Shore 102, Albany 96, 1-9-01) (Albany 85, Dartmouth 84, 1-25-03)

Attendance: 4,165, Albany vs. New York U., 3-12-94 (College) 4,500, Colonie vs. Albany, 3-10-99 (High School)

4,500, Schenectady vs. Columbia, 3-7-01 4,500, LaSalle Institute vs. Troy, 3-4-02





LETTERWINNERS

LETTERWINN	ERS
Α	
Adam, David	1982-83-84-85
Adams, Jack	
Albany, Steve	1999
Albrecht, Sebastian	1936
Allan, Leo	
Allard, Bill Allasio, John	
Allen, Leon	
Altrui, Scott	
Amyot, George	
Amyot, Gerald	
Anderson, Joe	
Arseneau, Ed	
Audi, Bob Auerbach, Bernard	
Axelrod, Brett	
, ixonod, Brott	
В	
Baker, Ralph	1921
Balog, Larry	1938
Bancroft, George	
Bancroft, Roger	
Banks, Herman	
Barker, Brian Barnes, Brian	
Barnes, Chris	
Barnhill, Alex	
Barrett, Bill	
Barrington, Tom	1936-37
Barry, Marty	1918-19
Baughan, Tom	
Baumes, Eric	
Bayer, Ted Beardon, Don	
Beardon, Jack	
Bellamy, Bill	
Bloom, Mike	
Boldt, Ben	
Bora, Harry	
Bortnick, Marty Bowen, Sherwin	
Brand, Will	
Braun, Jacob	
Brauner, Hank	
Brennan, Steve	1993
Brenner, Ryan	
Breslaw, William	
Brooks, Osmer Brown, Bob	
Brown, Mel	
Bulger, Paul	
Burda, Petr	1998-99
Burks, John	
Burmeister, Ken	
Burnell, Flip Bush, Arlton	
Byrnes, Fred	
<i>Dymoo</i> , 1100	
С	
Calderon, Craig	1993
Carmello, Bill	1961-62
Carmello, John	
Carr, LaVerne	
Carrolan James	
Carrolan, James Carter, Paul	
Carter, Tom	
Casey, Roger	
Cassavant, Theodore	1920-21
Caton, Forest	1923-24
Causey, Dick	1956-57-58
II DA	

5 1 5 1 8	
Cavanaugh, Barry	1976-77-78-79
Caverly, Jim	
Centra, John	
Cesare, Ray	
Cesare, Victor	
Cetnar, Todd	1997-98-99-00
Chapman, RIch	1985
Cibulsky, Andy	1962
Cinque, Mike	1986-87
Clarke, Erwin	1930
Clune, Rob	1978-79-80-81
Cohen, Benjamin	1918
Cohen, Don	1958-59-60-61
Coles, Jim	1948-50-55
Collier, Bob	
Combs, Bob	
Constantino, Jim	1965-66-67
Crocco, Mike	
Crossett, Dick	
Croutier, Dan	
Curtin, Gerald	
Curtiss, Bob	
Cutts, Dennis	1988-89-90
D	
Danielowicz, Walt	
Dovice Levie	1004

Davies, Lewis......1924 De Laura, Gilbert.....1930-31-32-33 DeLosa, John......1980 DeLuca, Don......1962-63 Dempster, Denny......1955-56 Detleson, John......1931 Dickens, Tony......1985-86 Dickson, Bill......1940-41-42 Dieckelman, John.....1981-82-83 Dixon, Brad......1995-96-97-98 Dobris, Meyer.....1921 Doody, Tom......1966-67-68 Dormer, RIch.....1994-95-96-97 Dowling, Emmett......1919 Doyle, Len.....1964 Doyle, Rory......1995 Duffy, Jack.....1967-68-69 Duncan, Andre......1995-96-97-98 Dzikowicz, Bob......1960

E	
Ellerin, Arnie	1939-40-41
English, Richard	1956
Eppner, Marty	1965
Erwin, Edward	1936-37
Evans, Malcolm	1946-47
Everett, Mike	1999

F	
Fagan, Dennis	1982
Fallek, Max	1950-51
Farnsworth, Jeff	1989-90-91-92
Feeney, Tom	1941-42-46
Feller, Eddie	1990-91-92
Ferrier, Jason	1993-94-95
Fersh, Seymore	1947-48-49
Finch, Dan	1935
Fitzgerald, Francis	1917-18-19
Fitzgerald, Stanley	
Fitzpatrick, Paul	1992-93-94
Flax, Arthur	1942-43
Flax, Leo	1941
Frament, Will	1938-39-40

MEN'S BASKETBALL

G	
Gainor, John	1923-24-25
Gallup, E.J	2001
Garrett, Tom	
George, Kenny	
Gerber, Morris	1941-42-43
Gerdts, Les	1941
Gilchrist, Robert	1924-25
Gillespie, Bob	1954
Girnius, Jason	1992-93-94
Goff, Howard	
Goodemote, Andy	1987-88-90
Gosule, Pete	
Graber, Jason	1992-93-94
Graham, Chuck	1998-99-00
Graham, Derek	1998
Greene, Jim	1960-61-62
Griffin, Francis	1925-26-27-28
Griffin, Leo	
Gruol, Don	1962
н	
Hannesto Matthann	4007.00.00.00

Haggarty, Matthew	1997-98-99-00
Halloran, David	1996
Hansen, Frank	1941-42-43
Harris, Ray	1931-32-33
Hart, Bob	1964-65
Hart, Greg	1983-84-85
Hathorn, Maurice	1920-21
Hausner, Bob	1950-51
Havko, Johnny	1940
Hay, Rich	1983
Hehrer, John	
Herney, Joseph	1926-27-28-29
Hershkowitz, Julius	1936-37-38-39
Hilton, Bob	1940
Hohaus, Reinhard	
Holway, Gary	1956-57-58-59
Hopes, Sam	1999-00
Hoppey, Tom	1952-56-57
Hornung, Herbert	1922-23-24-25-26
Hotaling, Grover	1933
Hotaling, Ted	1993-94-95
Howard, Paul	1959
Howe, John	1922-23-24
Huddleston, Don	1934
Hurd, Merrill	1937-38

J	
Jacoby, Bob	1950
Jadick, Alexander	1935
Jahnel, Darrin	
Jamieson, Luke	1983
Januszewski, Gerry	
Jednak, Joe	1980-81-82
Jermyn, Steve	1987-88-89
Jiusto, Jim	1949
Johnson, Adrian	1920-21-22
Johnson, Antione	2000-01-02-03
Johnson, Courtney	
Johnson, Dennis	1958-59-60
Johnson, Ed	1974-75

 Johnson, Harry
 1972-73-74

 Johnson, Jack
 1925

 Jones, James
 1984

 Jones, Jesse
 1915-16-17

 Jones, Kelvin
 1978-79-80

 Jordan, Jack
 1969-70-71



A BANKET SAFE	
Joss, Don	1971-72
Juckett, Edwin	1022 22 24 25
Jursak, Tim	1900-07-68
K	
Kaehn, Al	1949-50-51
Kane, Neal	
· ·	
Karpiak, Basil	
Kauppilla, Brian	1984-85-86
Keane, Kevin	1975-76-77-78
Kee, Jeff	
Keegan, Dan	
Keenan, Daniel	
Kershaw, George	
Kilmer, Doug	1984-85-86
King, Bruce	
Kirby, Jack	
Kissam, Charles	
Klein, Louis	
Kluge, Frank	
Knight, Jamie	
Knotts, Jerrad	
Kolln, Werner	
Koola, Pete	1974-75
Krug, Don	1953
Kuczynski, Anthony192	
rtaozyriota, ratatoriyroz	20 20 21 20 20
L	
LaClair, Eric	1994
Lanahan, Dave	
Landon, Floyd	
Landry, Dave	
Lange, Jim	1965
Lansky, Mel	1948-49
LaRoe, Nels	
Lavigne, Vincent	
Lehman, Caroll	
Leonard, William	1935
Levine, Levi	2003-04
Lichtenstein, Samuel	
Lippoth, Mike	
Lobdell, Van	
Loudis, Joe	
Low, Steve	1980-81
Luke, Duane	1996
Lyons, Charles	1929-30-31-34
Lyono, Onanoo	1020 00 01 01
M	
Mannix, Warren	1965
Marcus, Larry	
Margison, Dick	
Margison, Rich	
Markel, Bob	
Marks, Jack	1949
Marsland, William	1942-43-46-47
Martin, Todd	
Marzello, Abraham	
Masson, Louis	
Masterson, Jim	1970-71
Matthews, Ed	1949
Mayer, Don	
McClearn, Alex	
McCluer, John	
McClure, Matthew	
McCreary, Roy	
McDonald, Gerry	
McDonough, John	
MoColdrick To-	1006 07 00
McGoldrick, Tom	
McGuire, Tom	
Merchant, William	1919
Merritt, Harold	
Merritt, Paul	

The Paris 21	31
	20
Miller, Bill	
Neary, Dan Nelson, William Nephew, Clarence Newmark, Les Nicholson, Edwin	1931-32 1925-26-27 1969-70
O'Brien, Tom O'Connell, Andy O'Donnell, Marty O'Donovan, Jim Opong, Earv Oppedisano, Jim Ott, Frank Ouattara, Karim	
P Palczak, Claude Paul, Charles Pember, Howard Peterson, Rhasheed Phillips, Glenn Picard, Kiki Pipikis, Janis Polt, Hugo Powell, Nolan Price, Scott Prout, Bud Przybylo, Dave Pugh, Donald	
Q Quattrocchi, Frank Quattrocchi, John	
R Rall, Clifford	
S Saddlemire, Gerry	1969-70

LETTERWINNERS

Schloss, Dave	19361989-901963-641970-71 1989-90-911922-2319211947-48 1980-81-82 1938-39-401994-951972-73-74 1954-55-5619601919-202004 1979-80-81
Suprunowicz, Mike197 Sutherland, W. Earle	
T Taber, Bob	6-87-88-89 1972 1953 :1-82-83-84 1959 1928-29 1938-39 '4-75-76-77
U Ursprung, Adam198	4-85-86-87
V Verdejo, Carmelo Vukovic, Joe199	
W Walker, Bill	1988-89-90 1937-38-39 1960-61 1949-50-51 1962-63 1971-72-73 1935-36 1948 1928-29-30 2003 1977
Y Young, Rich Young, Sequon	
Z Zadoorian, Jan	1964-65 1963-64-65 1997-98 1951-52-53 1993-94-95 1993





UNIVERSITY AT ALBANY

MEN'S BASKETBALL

The University at Albany today is an internationally recognized public research university with a broad mission of undergraduate and graduate education, and research. More than 17,000 students are enrolled in nine schools and colleges offering 176 undergraduate, master's and doctoral degree programs.

Outstanding faculty, an innovative curriculum, award-winning advisors and student-centered services create a distinctive learning environment that nurtures student success. After graduation, more than two-thirds of undergraduates go on for advanced degrees, and acceptances to law and medical schools are well above the national average. UAlbany has more than 128,000 living alumni, including: Catherine Bertini, B.A.'71, under-secretary-general for management, United Nations; Marcia Brown, B.A.'40, three-time Caldecott Award-winning children's book author; Tom Clarke, B.A.'73, president of new business ventures, Nike, Inc.; and SOBE beverages founder Norm Snyder, B.S.'83.

UAlbany programs in sociology, public administration and policy, criminal justice, clinical psychology, reading, accounting, social welfare and atmospheric sciences have earned national renown for excellence. More recently, the University has been building new strengths in such areas as nanotechnology, life sciences, and public informatics and information systems. The latest rankings of graduate programs by U.S. News and World Report place seven programs in the top 25 in the nation.

Undergraduates choose from 53 majors in the arts and sciences, business and accounting, public policy, criminal justice, information science, pre-law and pre-health; approximately 30 percent of undergraduates participate in research with faculty. Innovative degree programs with an international focus and more than 300 study-abroad programs prepare students for the global economy. Extensive internship opportunities offer real-world experience in New York's capital and the surrounding region.

Both the UAlbany campus and the region are bustling with extracurricular opportunities. Students participate in more than 150 student clubs, honor societies, and other campus-related groups, and choose from a busy calendar of campus events, including spirited Division I athletic competition in 19 sports and

a rich array of cultural activities.

The University is just a short drive from spectacular natural and recreational centers in New York, Massachusetts, and Vermont. With 13 colleges in the Capital Region, it's easy to see why Albany is also a "great college town."

UAlbany, working with governmental and business partners, plays a vital role in the economic development of the Capital Region and New York State. The University is a major international center for research and development in the fields of nanosciences and nanoengineering. An economic impact study in 2004 estimated UAlbany's economic impact as \$1.119 billion annually in New York State – \$1.005 billion of that in the Capital Region.

UAlbany aims to rank among the top public research universities in the nation and is taking strategic steps across its three campuses to achieve this goal. The Campaign for the University at Albany was publicly launched in April 2003 to help provide necessary private support for achieving UAlbany's goals.

UNIVERSITY FACTS

Location: 1400 Washington Avenue, Albany, NY 12222 **Enrollment:** 11,819 (undergraduate), 5,219 (graduate)

Web Site: www.albany.edu

Schools and Colleges: College of Arts and Sciences, School of Business, School of Criminal Justice, School of Education, School of Information Science and Policy, School of Nanoscale Science and Engineering, Nelson A. Rockefeller College of Public Affairs and Policy, School of Public Health, School of Social Welfare. **Quick Facts:**

***Established in 1844, UAlbany was designated a University Center of the State University of New York in 1962.

***UAlbany is home to the New York State Writers Institute, founded by Pulitzer Prize-winning author and faculty member William Kennedy. Since 1984, the Institute has brought to campus more than 600 writers and filmmakers, including six Nobel Prize winners and 50 Pulitzer Prize winners, for programs that are free and open to

***UAlbany's three libraries boast more than two million volumes and rank among the nation's top research libraries.

***UAlbany has more than 128,000 living alumni.







John R. Ryan Interim President



SUNY Maritime College President, Vice Adm. John R. Ryan, USN (Ret.) was named as interim president of the University at Albany by the State University of New York Board of Trustees on February 24, 2004.

"I am delighted that Admiral Ryan will be serving as interim president of the University at Albany," said Board Chair Thomas F. Egan, at the time of the announce-

ment. ""President's Ryan's significant academic, philanthropic and fiscal achievements at our Maritime College, and at the Naval Academy, combined with his extensive experience and success leading and managing large complex organizations, make him an ideal choice to lead the University at Albany until a new permanent president is chosen. I want to thank him for agreeing to assume additional responsibility."

Ryan said about his appointment, "I am honored the Board has selected me to play a part in leading the campus during a search for a permanent leader. Working with the students, faculty and staff at the campus will be a great pleasure and I am looking forward to the challenges that come with leading a large, dynamic institution such as the University at Albany."

Ryan became president of the Maritime College on October 23, 2001, and started his presidency on June 15, 2002. He will continue in that capacity while serving as interim president at UAlbany. The Maritime College, located at Fort Schuyler in New York City, enrolls approximately 1,100 students, and offers undergraduate and graduate programs in international business, engineering, science and technology.

Ryan served as superintendent (president) of the U.S. Naval Academy in Annapolis, Maryland from 1998 to 2002, overseeing a \$220 million annual budget and 7,000 faculty, staff and students. While at Annapolis, Ryan enjoyed overwhelming faculty support. During his presidency, the Faculty Senate praised the academic focus of his administration and passed a unanimous resolution requesting that he remain for additional four-year term -- a first in the history of the school.

During his tenure, the Naval Academy Foundation launched a \$175 million "Leaders to Serve the Nation" campaign designed to raise the bar of excellence in six key areas: academics; character development; leadership; admissions; athletics and unrestricted support. \$125 million was raised in the first two years of the five-year campaign, with numerous endowed chairs and new programs established.

Ryan received his master's degree from George Washington University in administration in Washington, D.C. and completed the Program for Executives in National and International Security at the John F. Kennedy School of Government, Harvard University.

A native of Montainhome, Pa., Ryan graduated from the Naval Academy in June of 1967 with his twin brother Vice Adm. Norbert Ryan, Jr. and earned the designation of Naval Aviator in October 1968. He has been a pilot for 35 years.

The first in his class to reach the rank of rear admiral, he distinguished himself as line officer and effective leader, commanding patrol squadrons in the Mediterranean and Indian and Pacific Oceans. He coordinated the overseas operations of six government facilities located in three countries, which included three airports, four naval ports and three hospitals with personnel totaling more than 10,000. In 1998, Ryan was appointed Vice

UNIVERSITY ADMINISTRATION

Admiral by President Clinton and confirmed by the U.S. Senate. Ryan is married to the former Diane L. Ackerman of Bangor, Pa. They have three adult daughters, Tricia, Kelly, and Julie, and three grandchildren.

James P. Doellefeld

Vice President for Student Affairs



James P. Doellefeld has served as Vice President for Student Affairs, since he was appointed in July 1996. Doellefeld brings more than 30 years of service and leadership in the Division of Student Affairs to the position. Since 1988, he had been the University's assistant vice president of campus life, and previously was director of student activities.

A well-known advocate for students, Doellefeld has seen the University grow from a newly-minted public university center into a mature research university with outstanding scholars and teaching faculty.

In that time, he served as director of student/university activities and the campus center for a six-year period, beginning in 1978. He was both assistant director and an adviser in student activities during the 1970s.

Through a variety of high-contact capacities, Doellefeld has demonstrated a strong desire to insure a high quality of life for Albany's student population. He has provided important leadership in student development and in contributing to health, safety and quality of life goals. In addition, he has served on a number of University-wide committees and task forces, including the University Budget Panel and Master Planning Group.

A native of Lake City, Minnesota, Doellefeld joined the University community from the New York State Education Department, where he was an assistant chief in the Bureau of Research in Higher and Professional Education.

Doellefeld received his B.A. in history from the State University College at Fredonia in 1968. He later earned an Ed.S. degree in counseling psychology and student development and a M.S. in student personnel services from UAlbany.

Doellefeld is married to Margaret Masercola (M.S. '69), a kindergarten teacher in Albany. Their son, Steven, and daughter, Julia, both received graduate degrees from UAlbany.


UNIVERSITY COUNCIL

George M. Philip, Esq.
Chairman
John R. Fallon, Jr., Esq.
Dr. Thomas J. Malesky
Daniel C. Tomson, Esq.
Pierre Alric
Kevin M. Bronner, Ph.D.
Michael Montario
Frank T. Gargano, Jr., Esq.
Anthony Giardina, Esq.
(alumni representative)
Chad Waxman
(undergraduate student representative)
Professor Steven F. Messner, Sociology
(faculty representative)





DIRECTOR OF ATHLETICS



Dr. Lee A. McElroy, Jr., who has more than 30 years of experience in athletic and educational administration, is in his fifth year as the University at Albany's Director of Athletics and Recreation. McElroy, who provides leadership for Albany's NCAA Division I 19-sport intercollegiate athletics program for men and women, spearheaded a successful search for a broad-based athletic conference when the University accepted an invitation to join the America East Conference in January 2001. He also worked to renew the men's and women's basketball rivalry with Capital Region rival Siena College, led the develop-

ment of a master plan to upgrade the University's athletic and recreational complex, and has energized the school's athletic development efforts.

McElroy was also a key figure as the University successfully completed the NCAA's second cycle of Division I athletics certification in August 2003. In addition, he recently helped the University hire an architectural firm in an effort to develop a plan to improve the school's athletic facilities, including the feasibility of the construction of a multi-purpose outdoor stadium and an artificial turf facility. He was recently honored with the 2004 General Robert R. Neyland Outstanding Athletic Director Award by the All-American Football Foundation.

McElroy, who played football at UCLA in the late 1960s, spent the previous four years as American University's director of athletics. American, a Division I school in Washington, D.C., competed in the Colonial Athletic Association. During McElroy's tenure, the AU athletic department upgraded to 19 sports, expanded corporate partners by 400 percent, and planned capital projects for a fitness facility. intramural field and soccer stadium. McElroy founded Eagle Club, the department's fundraising arm, and developed a program rated as one of the top ten in the nation in its compliance with NCAA gender equity requirements.

Dr. McElroy served as president of the America East Conference Executive Committee in 2003-04, and has gained national prominence for his roles with numerous professional organizations and NCAA committees. He is currently serving a three-year term on the Division I Management Council as one of four atlarge representatives from I-AA or I-AAA conferences, and is second vice president of the National Association of Collegiate Directors of Athletics (NACDA). McElroy previously served on four prestigious NCAA Committees: Athletics Certification, Financial Aid, Degree Completion Program, and the NCAA Special Committee on Agents and Amateurism.

In 1998, McElroy was named to the NACDA Executive Committee for the University Division, and chair of the Sears Directors Cup Committee. The Sears Directors Cup is the only national award and academic scholarship program to recognize all NCAA and NAIA championship sports for women and men.

From 1989-96, McElroy was the director of athletics at California State University-Sacramento. He led the program's transition from Division II to Division I and engineered a move to the Big Sky and Big West conferences. He also implemented a strategic plan that developed a corporate partners plan, created an effective fundraising and marketing program, redesigned academic support services, improved the athletic facilities complex, and provided for campus and community outreach programs.

McElroy also worked at the University of Houston from 1981 to 1988 as an assistant director of men's and women's sports and as an associate director of athletics, and for one year as the director of athletics at The University of the District of Columbia. Before joining the Houston staff, he taught in the public school systems of Santa Monica, California and Beaumont, Texas, and was a high school principal in Beaumont.

Along with his duties for the NCAA and NACDA, McElroy has testified before congressional committees on issues in college athletics, such as gender equity, the welfare of the minority student-athlete, and the academic/athletic balance. McElrov serves on the boards of the National Consortium of Academics and Sports. Athletic Business magazine, and the National Minority Golf Association. He is also a fellow at the Institute of Ethics and Sportsmanship at the University of Rhode

McElroy, who resides with his wife, Karen, in Slingerlands, earned his B.S. in political science and history from UCLA in 1970. He later received a M.Ed. from the University of Southern California, and an Ed.D. from the University of Houston.

MEN'S BASKETBALL

ATHLETIC DIRECTORY Area Code (518)

BASKETBALL

Head Coach: Will Brown 442-3036 **Assistant Coaches:** Gallagher Driscoll 442-3006 Carey Edwards 591-8573 Chad O'Donnell 442-3325

ATHLETIC ADMINISTRATION

Director of Athletics & Recreation: Lee McElroy 442-2562 **Associate Director of Athletics:** Gail Cummings-Danson 437-3645 **Associate Director of Athletics:** Rick Coe 591-8566 Asst. Athletics Director/External: Charlie Voelker 442-3310 Asst. Athletics Director/Compliance: 442-4107 **Director of Athletics Development:** Don Ostrom 437-4416 **Director of Event Management:** Megan Buchanan 442-3336 **Director of Academic Services:** Julie Steinke 437-3788 Director, Recreation & Aquatics: Maria Moon 442-3067

DEPARTMENT PERSONNEL

Chair, Intercollegiate Athletics Board:

Asst. Athletics Dir./Media Relations:

Assistant Director, Media Relations

442-4664

442-3072

442-3359

Dr. Richard Hall

Alison Hischak

Brian DePasquale

Strength/Conditioning Coach: Tony Tullock 442-3018 **Assistant Strength Coach:** Justin Mahoney 442-3018 **Accountant:** Sylvia Ulion 442-3044 **Equipment Manager:** Kevin Galuski 442-3059 Asst. Equipment Manager: Mike Jorgensen 591-8649 Asst. Equipment Manager: Andrew Brooks 442-3908 **Administrative Assistant:**

Cathy Probst 442-2562

Grounds Manager:

Shaun Lynch 442-4350

SPORTS MEDICINE Head Athletic Trainer: Jack Koelmel 442-3725 Asst. Athletic Trainer: Rich Bennett 591-8531 Asst. Athletic Trainer: Mary Kate Hedderman 591-8532 Asst. Athletic Trainer: Kimberly Doyle 442-3058





ATHLETICS STAFF



Gail Cummings-Danson Associate Athletic Director



Rick Coe Associate Athletic Director



Brian DePasquale Asst. Athletics Dir./ Media Relations



Charlie Voelker Asst. Athletics Dir./ External Affairs



Don OstromDirector of
Athletic Development



Cathy Probst Administrative Assistant



Megan Buchanan Director of Event Management



Julie Steinke Director of Academic Services



Dr. Richard Hall Chair, Intercollegiate Athletics Board



Sylvia Ulion Accountant



Eddie Scott Assistant Director, Academic Services



Kevin Galuski Head Equipment Manager



Maria Moon
Director of
Aquatics & Recreation



Jack Koelmel Head Athletic Trainer



Tony Tullock Head Strength & Conditioning Coach



Bob Ford Football Head Coach



Will Brown Men's Basketball Head Coach



Trina Patterson Women's Basketball Head Coach



Scott Marr Men's Lacrosse Head Coach



Dennis Short Women's Lacrosse Head Coach



Johan Aarnio Men's Soccer Head Coach



Kalekeni Banda Women's Soccer Head Coach



Roberto Vives Track & Field Head Coach



Craig McVey Cross Country Head Coach



Phil Sykes Field Hockey Head Coach



Jon Mueller Baseball Head Coach



Kelly Sheffield Women's Volleyball Head Coach



Chris Cannata Women's Softball Head Coach



Richard Sauers Women's Golf Head Coach



Chrissy Short Women's Tennis Head Coach





Mike Jorgensen Equipment Assistant



Andy Brooks Equipment Assistant



Peter London Marketing Assistant



Justin Mahoney Strength Assistant



Mary Kate Hedderman Asst. Athletic Trainer



Shaun Lynch Grounds Manager



Karen Mitchell Secretary



Susan Winglosky Secretary



Eleanor Nashak Secretary



Rich Bennett Asst. Athletic Trainer



Kimberly Doyle Asst. Athletic Trainer



Patty Palmer Spirit Coordinator



Alison Hischak Asst., Media Relations



Brianna La Brecque Media Relations



Jason Bryden Media Relations



Rob Totaro Ticket Manager



Rodger Wyland WOFX Radio

MEDIA INFORMATION

CREDENTIALS: All requests for working press credentials, scouting passes, and parking should be made through the athletic media relations office at least one week prior to any given game. All courtside press row seats are assigned. Passes not picked up in advance will be held at Will Call, located in the Recreation and Convocation Center's main lobby.

RADIO/TELEPHONES: Radio lines are available courtside for visiting stations (collect calls or "800" numbers are required). Requests will be honored as space permits. There are also outside telephone lines available courtside for use by the print and electronic media. The basketball press row phone is 518-442-2566 (game day only).

INTERVIEWS: Post-game interviews will take place on the Recreation and Convocation Center's arena level near the Albany locker room. The area is accessible to the right of courtside press row. On non-game days, please contact the athletic media relations office (518-442-3072 or send an e-mail to bdepasquale@uamail.albany.edu) in advance for all interviews with head coach Will Brown, his staff, and Albany players. **Home phone numbers will not be given out.**

UPDATES: A game-by-game basketball press release is available prior to each contest during the season. An online version will be available at the following address, http://www.albany.edu/sports/mens/basketball/index.html, and will be placed on a PDF format for downloading.

Primary Media Outlets

WOFX-AM 980

One Washington Square Albany, NY 12205 Phone: (518) 452-4896 Fax: (518) 452-4832

Albany Times Union

Box 15000 Albany, NY 12212 Phone: (518) 454-5413 Fax: (518) 454-5819

Daily Gazette

2345 Maxon Road Schenectady, NY 12301 Phone: (518) 395-3070 Fax: (518) 395-3072

Troy Record

501 Broadway Troy, NY 12180 Phone: (518) 270-1295 Fax: (518) 270-1202

Associated Press

P.O. Box 11010 Albany, NY 12201 Phone: (518) 458-7821 Fax: (518) 438-5891

WNYT-TV (NBC)

15 North Pearl Street Menands, NY 12204 Phone: (518) 436-8477 Fax: (518) 434-0659

WRGB-TV (CBS)

1400 Balltown Road Niskayuna, NY 12309 Phone: (518) 381-4970 Fax: (518) 346-6249

WTEN-TV (ABC)

341 Northern Boulevard Albany, NY 12204 Phone: (518) 436-0771 Fax: (518) 426-4792

WXXA-TV (FOX)

28 Corporate Circle Albany, NY 12203 Phone: (518) 862-0995 Fax: (518) 862-0930

Capital News 9

104 Watervliet Ave. Ext. Albany, NY 12206 Phone: (518) 641-7388 Fax: (518) 641-7023





UAlbany Student-Athlete Support Services

Developing today's student-athletes and tomorrow's leaders

Staff: Julie A. Steinke, Director

jsteinke@uamail.albany.edu

518-437-3788

Ed Scott, Assistant Director

escott@uamail.albany.edu

518-442-3361

*The mission of the Office of Student Athlete Support Services is to enhance the collegiate experience of UAlbany student-athletes by providing an environment that assists them in developing transferable skills so that they may be better prepared to compete in the classroom, the athletic arena, as well as life.

What services are available?

-Academic Services

- *Academic Skill Development
- *Supervised Study
- *STAAR Program
- *Priority Registration
- *Monitoring of Academic Progress
- *Peer Tutoring

-Community Service

- *Paw Pals Program
- *School Visits
- *Sport Clinics
- *Adopt-A-Highway

-Career Services

- *Resume Writing
- *Interviewing Skills
- *Job Search Network


-Personal Development

- *Awareness Programs
- -Alcohol & drug abuse
- -Nutrition
- -Gambling
- *Financial Planning
- *Communication Skills
- *Life After Athletics

What are the benefits of these services?

By partaking in these services, the student-athlete will notice:

- -Improved academic performance.
- -Improved potential for graduation.
- -Improved personal development.
- -Accomodations for learning disabilities that enable success.
- -Understanding & instruction outside of the classroom to reinforce learning.
- -Interaction with professors & other campus resources to encourage the development of positive relationships.
- -Improved interaction between teams to create support and friendships.



Senior captain Chris Wyatt (21) is a member of UAlbany's Student-Athlete Advisory Commitee. He attended the 2004 NCAA Leadership Conference in Florida.

How can I become involved?

-Individual & Team Projects

*Build your resume & help your team win the Dane Dish by earning points for your involvement. Give back to the community that supports you by participating in programs such as: Paw Pals, the Student Athlete Advisory Board, the Great Danes Reading Program & local school visits, among others.

-Serve as a resource

*Help support UAlbany Athletics by serving as a resource for community service, career development or other programming activity.

Available Resources

- -Financial Aid/Scholarship Materials
- -Graduate School Information
- -Individualized counseling
- -Career Fairs
- -Computer lab access
- -Internship & Job postings
- -Much, much, more!!

Student-Athlete Advisory Committee

*The purpose of the Student-Athlete Advisory Committee (SAAC) is to serve as liaisons between the athletic administration and student-athletes. The members of SAAC act as the "voice" of the student-athletes and disseminate information given to them, by administrators, to their respective teams. SAAC is a vehicle for student-athletes to improve upon student-athlete welfare, as well as help coordinate community service, life skills and various other activities for the athletic department.





State University of New York

University at Albany Hall of Fame Enshrinees

1984: Gerald Amyot '36 (Basketball/Baseball), Edith Cobane (Athletic Staff), Merlin Hathaway (Athletic Staff), Gary Holway '59 (Basketball), Peter Telfer '53 (Basketball/Soccer).

1985: Donald Cohen '61 (Basketball/Tennis), Warren Crow '67 (Wrestling), Joseph Garcia (Athletic Staff), Carlton Maxson '58 (Soccer), Thomas Robinson '65 (Cross Country).

1986: Clem Crow '62 (Wrestling), Karl Gerstenberger '62 (Soccer), Richard Margison '69 (Basketball), Joseph Pizzillo '66 (Baseball/Cross Country), J. Ralph Tibbetts (Honorary).

1987: Carlo Cherubino '76 (Cross Country/Track), Richard Crossett '65 (Basketball), Charles Kruzan (Athletic Staff), William Lindberg '54 (Soccer), Larry Mims '75 (Wrestling).

1988: John Bertuzzi '76 (Football), Eugene Monaco '65 (Wrestling), James Shrader '80 (Track & Field), Leslie Siegel (Athletic Staff).

1989: Deborah Rohrmiller-Baranowski '79 (Cross Country/Track), Robert Burlingame (Athletic Staff), Thomas Hesiter '72 (Lacrosse/Football), Victor Herman '83 (Wrestling), John Leahy '73 (Baseball), Vincent Reda '74 (Cross Country), Suzanne Stern '82 (Track & Field).

1990: Paul Feldman '79 (Tennis), Vernita McCormick '78 (Track & Field), Richard Odorizzi '65 (Baseball), James Oppedisano '63 (Basketball), Arnold Will '76 (Football).

1991: David Averill '85 (Wrestling), Barry Cavanaugh '79 (Basketball), Lisa Denenmark '81 (Tennis), John Dieckelman '83 (Basketball), Thomas Jacobs '85 (Football), Andrew Seras '86 (Wrestling).

1992: David Cerny '86 (Lacrosse), Elizabeth Rosentel-Insley '83 (Volleyball), Terrance Kenny '74 (Baseball), Wilhelmena Lesane Gooney '87 (Basketball), Peggy L. Mann (Athletic Staff), Gary Penfield '63 (Soccer), Thomas Schmitz '86 (Tennis), Philip Van Orden, M.D. (Honorary).

1993: Daniel Croutier '85 (Basketball), John Donnelly '86 (Football), Scott James '82 (Cross Country/Track), Marc Mercurio '85 (Track & Field), Peter Spina '61 (Baseball).

1994: Thomas DeBlois '77 (Football), Heidi Grunwald '88 (Volleyball), Byron Miller '74 (Basketball), Roger Plantier '79 (Baseball), Adam Ursprung '87 (Basketball).

1995: Carlos Arango '78 (Soccer), Winsome Foderingham-Herard '88 (Track & Field), Johnny Rolando '77 (Soccer), Karen Smiley '90 (Softball), George Webb '69 (Baseball).

1996: Jim Canfield '83 (Football), Kevin Quinn '74 (Baseball), Regina Richardson '90 (Basketball), Morrison Teague '89 (Basketball), Dr. William Moore (Athletic Administrator), Howard Woodruff '63 (honorary).

1997: Glenn Carlin '88 (Football), Jeff O'Donnell '74 (Lacrosse, Football, Soccer), John Quattrocchi '73 (Basketball).



Xiomara Davila Diaz (1996-99) — Davila Diaz was one of UAlbany's top hurdlers and sprinters in the track program's Division II era. She shared the school's 1998-99 Female Athlete of the Year award. She was voted athlete of the meet at both the 1999 ECAC Division II and New England Collegiate Conference indoor championships. Davila Diaz qualified for the 1999 ECAC Division I outdoor meet in both the 100- and 400-meter hurdles. She competed at the 1997 NCAA Division II meet in three events, and was fifth in the 400-hurdles.

Peter Pedro (1986-90) — One of the top fullbacks in UAlbany football history, Pedro ranks fourth among the school's career rushing leaders with 2,612 yards. He averaged 5.4 yards per carry, ranked ninth in both total offense and scoring, and totaled 22 career touchdowns. Pedro led the Great Danes in rushing as a sophomore and junior with 800-plus yards on the ground in both seasons. He was named Pizza Hut honorable mention All-American in 1987. Pedro's top effort came when he rumbled for 186 yards in a 35-19 win against Norwich.

Kimberly Toone (1985-87) — An All-America track athlete in the mid-1990s, Toone was inducted into UAlbany's Athletic Hall of Fame posthumously. She died, at the age of 22, in a tragic automobile accident. Toone qualified for the 1996 NCAA Division II indoor championships in the long jump and 55-meter hurdles. She had captured both the ECAC and Collegiate Track Conference indoor long jump titles. Toone, who did not compete on the high school level, reached the NCAA Division III national indoor and outdoor championships in 1995. She was a three-event CTC outdoor champion in the long jump, 100-meter hurdles and 400-meter hurdles.

Bill Vanos (1990-94) — A two-time track All-American and accomplished cross country competitor on the NCAA Division III level, Vanos is one of the top distance runners in UAlbany history. In 1994, Vanos finished second in the 10,000-meter run at the NCAA outdoor championships and sixth in the 5,000 at the national indoor meet. He captured the CTC 3,000-meter steeplechase title and was third at Penn Relays in the 5,000. Vanos also competed in three NCAA cross country championships and recorded a pair of top-35 finishes as an individual.

1998: Nick Ascienzo '73 (Baseball), Frank Sarcone '88 (Football), Frank Selca '79 (Soccer), David Theleman '86 (Baseball).

1999: Rob Clune '81 (Basketball), Jason Graber '94 (Basketball), Frank Villanova '76 (Football), Wendy Williams '86 (Softball).

2000: Jack Jordan '72 (Basketball), Pat Ryder '90 (Football), Jeffrey York '96 (Track & Field).

2001: Debbie August '96 (Lacrosse), Don Mion '75 (Football, Wrestling), Lynda Nealis '94 (Basketball), Wilfredo Rodriguez '92 (Track & Field).

2002: Tonya Dodge '97 (Cross Country/Track), Meredith Jackel '97 (Field Hockey), Blake Kim '92 (Lacrosse), Cort Kim '92 (Lacrosse), Rudy Vido '78 (Football, Wrestling, Track).

2003: Scott Carroll '93 (Cross Country/Track), Patty Munhall-Blacklock '87 (Volleyball), Richard "Doc" Sauers (Basketball Coach, 1955-97), Chris Tironi '89 (Wrestling), Scott Turrin '94 (Football).





BASKETBALL MEMBERS

Albany (Albany, N.Y.) Binghamton (Vestal, N.Y.) Boston U. (Boston, Mass.) Hartford (West Hartford, Conn.) Maine (Orono, Maine) **UMBC** (Baltimore, Md.) New Hampshire (Durham, N.H.) Northeastern (Boston, Mass.) Stony Brook (Stony Brook, N.Y.) Vermont (Burlington, Vt.)

STAFF DIRECTORY

Commissioner: Chris Monasch

Associate Commissioner: Julie Ruppert

Asst. Commissioner/ Communications: Matt Bourque

Asst. Comm./Compliance: Amy Huchthausen

Asst. Comm./Marketing: Elyse Stoner

Assistant to Commissioner:
Mollie Lehman
Matt Jarret

Asst. Dir./Communications: K.J. Cardinal

Coordinator of Officials: Charlie Diehl

CONTACTING THE CONFERENCE

Mailing Address: 10 High Street Suite 860 Boston, MA 02110

Phone Number: (617) 695-6369

Fax Number: Comm.: (617) 695-6385

Bourque's E-Mail: bourque@americaeast.com

Web Site Address: www.americaeast.com

America East ...

America East Conference enters its 17th year of all-sports championship competition with a reputation as one of the most comprehensive NCAA Division I conferences. With a geographic footprint extending from the Mid-Atlantic to the Northeast regions, America East remains committed to broadbased, competitive Division I athletics programs, complementing the academic integrity of the 10 member institutions.

University at Albany, Binghamton University, Boston University, University of Hartford, University of Maine, University of Maryland, Baltimore County (UMBC), University of New Hampshire, Northeastern University, Stony Brook University, and University of Vermont each offers a unique blend of academic and athletic tradition. America East also has an associate membership with Quinnipiac University in the sport of men's lacrosse.

America East's proven record of success in its sports will enable the conference to earn admission to 12 NCAA Championships in 2004-05. Studentathletes in the sports of baseball, men's basketball, women's basketball, field hockey, men's lacrosse, women's lacrosse, men's soccer, women's soccer, softball, men's tennis, women's tennis, and volleyball receive access to NCAA Championships via the conference's automatic qualifiers. Individual champions at the America East Outdoor Track and Field Championship will receive bids to that NCAA Championship. In addition, several America East athletes in sports such as men's and women's cross country, men's and women's indoor track and field, men's and women's golf, and men's and women's swimming and diving will compete in those NCAA Championships. Overall, America East sponsors championships in 22 sports.

Athletic Success ...

America East's success in each of its championship sports has been a benchmark for the conference since its inception as a basketball conference in 1979.

Basketball continues to garner much of the conference's attention with America East sending multiple teams to postseason tournaments seven times in the last eight years. Vermont, the men's basketball champion, and Maine, the women's basketball champion, each appeared in the 2004 NCAA Championship. Boston University, the America East men's regular-season champion, was selected for the Owens Corning National Invitation Tournament (NIT) for the second-straight year. This success comes on the heels of the 2002-03 season when America East sent four teams to postseason tournaments. Both the America East Men's and Women's Basketball Championships continue to be played before large crowds and national (men's championship on ESPN) or regional (women's championship) television audiences. Since 1999, each of the six charter members of America East has appeared in either the NCAA Men's Basketball or Women's Basketball Championship, the NIT or the WNIT.

Basketball has not been the only sport to garner national attention. America East men's soccer champion Binghamton advanced in the NCAA Championships last fall. In the last four years, America East champions have won at least one game at the NCAA



Championships in the sports of baseball, field hockey, men's lacrosse, men's soccer, women's soccer and softball.

Individual sports were also well represented as Boston University's Jochen Dieckfoss was one of two at-large selections to the NCAA Men's Cross Country Championship. He was also one of six America East student-athletes to compete at the NCAA Outdoor Track and Field Championships. Dieckfoss, who finished sixth in the 3,000-meter steeplechase, was joined by Derek Anderson, who earned All-America status in the shot put, Zara Northover, who was 12th in the shot put, and Laura Chmielewski of Northeastern, and Teresa Covert and Brandon Howlett of Albany. Adela Gavozdea of Northeastern, the Most Outstanding Diver at the America East Swimming and Diving Championship, competed in the platform, one-meter and three-meter events at the NCAA Swimming and Diving Championships. In addition, Binghamton's men's golf team earned an at-large bid to the NCAA Golf Championship for a second-straight year.

Academic Accolades ...

America East institutions saw nine of their student-athletes earn Academic All-America honors in 2003-04 alone. This total ranked fifth-highest among all Division I-AA and I-AAA conferences. Included in the group were first-team selections Lana Khvalina of the UMBC women's tennis team, who was named for the second-straight year, and Alon Lubezky of the Hartford men's soccer team, the school's career goal scoring leader.

America East annually recognizes its student-athletes' success in the classroom. All varsity team members who compile a grade-point average between 3.0 and 3.49 during their playing season receive conference recognition by being named to the Academic Honor Roll. Those outstanding student-athletes who compile a grade-point average of 3.5 or higher are named to the Commissioner's Honor Roll. Nearly 1,700 student-athletes received honor roll recognition in 2003-04 with America East's 3,500 student-athletes averaging a 2.97 grade-point average.

Additionally, the conference annually determines the top scholar-athlete in each of its championship sports. The scholar-athlete must maintain a minimum 3.2 cumulative grade-point average and be a starter or prominent reserve on the team for the duration of the playing season. From the pool of 22 outstanding scholar-athletes, one male and one female America East student-athlete are further honored as the conference's Scholar-Athletes of the Year.

Lana Khvalina of UMBC and Jacob Jentzer of Maine were the 2003-04 Scholar-Athletes of the Year. Khvalina completed her bachelor's degree in political science in three years with a perfect 4.00 grade-point average. She was selected one of 174 student-athletes from the more than 360,000 student-athletes at NCAA Division I, II and III institutions to receive an NCAA Postgraduate Scholarship and will apply that scholarship toward her first year at the College of William and Mary Law School. On the tennis





court, she finished her singles career with a record of 62-20. The first two-time First Team Academic All-American in UMBC history, Khvalina twice earned all-conference honors and competed on teams which went to the NCAA Championships in 2002 and 2003.

A biochemistry and psychology major with a premedical studies minor, Jentzer graduated with a 3.99 grade-point average. He won the 100-freestyle at the 2002 America East Swimming and Diving Championships and also had three second-place finishes, as well as a fourth and fifth place finish at the conference championships in his four-year career. He was a second-team Academic All-American in 2002-03. Jentzer will attend University of Rochester Medical School in the fall.

Other individual sport Scholar-Athletes for 2003-04 included: Aaron Izaryk, Maine, baseball; David Hehn, Vermont, men's basketball; Kim Corbitt, Maine, women's basketball; Andy Allstadt, Albany, men's cross country; Julia Nazzer, Boston University, women's cross country; Rebecca Ouellett, Maine, field hockey; Brad Moulton, Binghamton, men's golf; Jill Friedman, Albany, women's golf; Adam Grossman, UMBC, men's indoor track and field; Kristal Kostiew, Vermont, women's indoor track and field; John Elbey, Albany, men's lacrosse; Marrisa Trachtenberg, Stony Brook, women's lacrosse; Grossman, men's outdoor track and field; Lesley Read, New Hampshire, women's outdoor track and field; Alon Lubezky, Hartford, men's soccer; Jeanette Akerlund, Hartford, women's soccer; Andee Lindgren, Albany, softball; Yun Qu, Binghamton, women's swimming and diving; Egil Anonsen, Stony Brook, men's tennis; and Rachel Goldsmith, Stony Brook, volleyball.

America East also honors the member institution whose student-athletes compile the highest overall team grade-point average in each of its conference-sponsored sports with the America East Academic Cup. Maine won the 2003-04 Academic Cup with a conference-record 3.12 grade-point average. Binghamton, Hartford, New Hampshire and Vermont have also won the Academic Cup in recent years.

Commissioner's Cup ...

Boston University was awarded the 2003-04 Stuart P. Haskell, Jr. Commissioner's Cup, which annually recognizes the strongest athletic program in America East as determined by a scoring system which rewards a school for success both during the regular season and at championship competition in the conference's 22 sports. It was the Terriers' third-straight honor. Boston University's point total was bolstered by championships in women's soccer and women's tennis. In addition, the Terriers were runners-up in women's basketball, women's golf, women's lacrosse and softball. The women's soccer and men's basketball teams were regular-season champions.

Maine, which enjoyed its highest rank in the 15-year history of the award by finishing second, won championships in women's basketball and softball and had runners-up finishes in field hockey, women's soccer, men's basketball and baseball.

Northeastern had a conference-best five champions. The Huskies' field hockey, women's swimming and diving, women's indoor track and field, men's outdoor track and field and women's outdoor track and field teams were all victorious.

Binghamton, which improved five places from 2002-03, won championships in men's soccer and men's tennis and had runners-up finishes in men's swimming and diving, men's golf and men's lacrosse.

Albany (men's indoor track and field, women's golf and men's lacrosse) and New Hampshire (men's cross country, women's cross country, volleyball and women's lacrosse) also won multiple championships.

Each of the 10 member institutions won at least one championship. Stony Brook won the baseball championship. UMBC won the men's swimming and diving championship in its first year in the conference. Hartford won the men's golf championship. Vermont won its second-straight men's basketball championship.

The Stuart P. Haskell, Jr. Commissioner's Cup is named in honor of the first commissioner of America East. Haskell served as commissioner of the conference from 1987 until his retirement in 1997.

America East in the Pros ...

Several America East athletes have extended their playing careers beyond the collegiate level. Former two-time America East Players of the Year Craig Claxton, of the Golden State Warriors, and Malik Rose, of the San Antonio Spurs, and former Hartford star Vin Baker, of the New York Knicks, continue the legacy of the late Reggie Lewis (Northeastern), a former NBA All-Star and captain of the Boston Celtics at the time of his death.

America East has also been well-represented in the WNBA as current Hartford head coach Jennifer Rizzotti and former America East Players of the Year Cindy Blodgett (Maine), Jamie Cassidy (Maine) and Katasha Artis (Northeastern) have played in the top women's professional league.

Hartford's Jerry Kelly, who won two PGA Tour events in 2002, joined the tour in 1996 after turning professional in 1989. Kelly, who has earned more than \$2 million in each of the last three seasons, is joined by former Hawk golfers Tim Petrovic and Patrick Sheehan on the PGA Tour.

Former Hartford star Jeff Bagwell of the Houston Astros became the 35th player in Major League history to hit 400 home runs when he homered in a game on July 20, 2003. Former Northeastern star Carlos Pena is now with the Detroit Tigers while former America East Players of the Year Mark Sweeney (Maine) of the Colorado Rockies and Kevin Mench of the Texas Rangers are also on 2004 Major League rosters. Joe Nathan, who played at Stony Brook, was an All-Star with the Minnesota Twins in 2004. Jay Witasick of the San Diego Padres, who played at UMBC, is in his ninth season in the majors. Several other former America East players, including seven draft choices from 2004 alone, are presently in the minor leagues.

America East also has a number of former men's and women's soccer and men's lacrosse players in various professional leagues.

History ...

To see how far America East has progressed, consider the conference was established in 1979 as the ECAC North. The conference at that time consisted of 10 institutions and sponsored league competition only in men's basketball, with the champion receiving an automatic bid to the NCAA Championship.

Men's basketball remained the lone league sport until the 1988-89 academic year. At that time, the conference's Board of Directors made a new commitment to an all-sports association, creating the North Atlantic Conference by establishing an office, hiring a full-time commissioner, and embarking on a building program.

The North Atlantic Conference merged with the Seaboard Conference (the league in which Boston University, Hartford, Maine, New Hampshire, Northeastern and Vermont, among others, competed in women's basketball) in 1989 and the NAC looked to establish conference championships in several men's and women's sports.

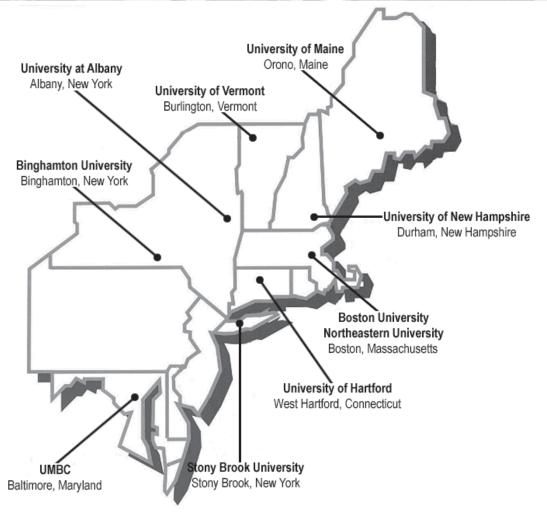
The conference changed its name to America East prior to the 1996-97 academic year and later that year hired Chris Monasch as its second full-time commissioner and moved the conference headquarters to its present location in downtown Boston.








AMERICA EAST







Courtney Johnson (2)

Jerrad Knotts (23)



2003-04 America East Conference Season Review FINAL STANDINGS

School	ΑE	Pct.	ALL	Pct	Home	Away	Neu.	Last 5
Boston U.	17-1	.944	23-6	.793	11-3	12-3	0-0	3-2
x-Vermont	15-3	.833	22-9	.710	10-2	10-5	2-2	4-1
Northeastern	13-5	.722	19-11	.633	10-3	8-7	1-1	3-2
Maine	12-6	.667	20-10	.667	9-4	8-6	3-0	3-2
Binghamton	10-8	.556	14-16	.467	6-5	6-7	2-4	2-3
Hartford	6-12	.333	12-17	.414	7-5	3-10	2-2	3-2
New Hampshire	5-13	.278	10-20	.333	3-9	5-10	2-1	3-2
Stony Brook	5-13	.278	10-20	.333	5-9	3-10	2-1	2-3
UMBC	4-14	.222	7-21	.250	2-9	4-11	1-1	0-5
Albany	3-13	.167	5-23	.179	3-10	2-12	0-1	1-4



2003-04 America East All-Conference Selections

x-America East Conference Tournament Champion

Jose Juan Barea, Northeastern	Sophomore	Guard
Chaz Carr, Boston U.	Junior	Guard
Taylor Coppenrath, Vermont	Junior	Forward
Jason Grochowalski, Boston U.	Senior	Forward
T.J. Sorrentine, Vermont	Junior	Guard

Second Team

Nick Billings, Binghamton	Junior	Center
Eric Dobson, Maine	Senior	Guard
Mark Flavin, Maine	Junior	Forward
D.J. Munir, Stony Brook	Senior	Guard
Kevin Reed, Maine	Sophomore	Guard

Third Team

Ryan Butt, Boston U.	Senior	Forward
Brandon Carter, Binghamton	Senior	Guard
Ryan Stys, Hartford	Senior	Guard
Javorie Wilson, Northeastern	Senior	Forward
Shaun Wynn, Boston U.	Sophomore	Guard

All-Rookie Team

Bennet Davis, Northeastern	Freshman	Forward
Troy Hailey, Binghamton	Freshman	Guard
Jon lati, Albany	Freshman	Guard
Blagoj Janev, New Hampshire	Freshman	Forward
Mike Popoko, Stony Brook	Freshman	Forward

Kevin Roberson Player of the Year:

Taylor Coppenrath, Vermont Rookie of the Year: Jon lati, Albany

Defensive Player of the Year: Shaun Wynn, Boston U.

Coach of the Year: Dennis Wolff, Boston U.

2004-05 America East Conference Preseason Coaches Poll

1.	Vermont (8)	80
2.	Boston U. (2)	69
3.	Maine	64
4.	Northeastern	59
5.	Binghamton	50
6.	Hartford	35
7.	Stony Brook	30
8.	Albany	28
9.	New Hampshire	23
10.	UMBC	12
()	 first-place votes 	

Preseason All-Conference

Jose Juan Barea, Northeastern (Jr., G); Nick Billings, Binghamton (Sr., C); Chaz Carr, Boston U. (Sr., G); Taylor Coppenrath, Vermont (Sr., F)); T.J. Sorrentine, Vermont (Sr., G).

America East Conference 2004-05 Championship Schedule

Men's and Women's Cross Country October 30, 2004; Durham, N.H.

Field Hockey November 5 & 7, 2004; Highest Seed

Women's Soccer November 2, 5 & 7, 2004; Campus Sites

Men's Soccer November 6, 10, 13 or 14, 2004; Campus Sites

Women's Volleyball November 19-20, 2004; Highest Seed

Men's and Women's Swimming and Diving February 18-20, 2005; Baltimore, Md.

Men's and Women's Indoor Track February 18 & 19, 2005; Boston, Mass.

> Men's Basketball March 4, 5, 6 & 12, 2005; Events Center, Vestal, N.Y.

Women's Basketball March 9-12, 2005; Reich Family Arena, West Hartford, Conn.

Men's and Women's Tennis April 29-May 1, 2005; New Haven, Conn.

> Men's and Women's Golf May 2-3, 2005; Altamont, N.Y.

Men's Lacrosse May 4 & 7, 2005; Campus Sites

Women's Lacrosse May 5 & 7, 2005; Highest Seed

Men's and Women's Track & Field May 7-8, 2005; Vestal, N.Y.

Softball May 12-14, 2005; Stony Brook, N.Y.

Baseball May 26-28, 2005; Burlington, Vt.





AMERICA EAST TEAM LEADERS

Offense	GP F	M 3F	G FTM	Points	Avg.	Free Throw Percen	ntage	GP	FTM	FTA	Pct.	
Northeastern 3	30 77	2 256	481	2281	76.0	Albany	_	28	290	393	.738	
	30 69			2056	68.5	Maine		30	458	641	.715	
	29 69			1930	66.6	Boston U.		29	367	530	.692	
	31 73			2045	66.0	Stony Brook		30	416	604	.689	
Hartford 2	29 66	166	329	1815	62.6	Vermont		31	389	568	.685	
Stony Brook	30 66	4 133	3 416	1877	62.6	Hartford		29	329	498	.661	
,	30 64	2 179	348	1811	60.4	New Hampshire		30	348	528	.659	
'	28 63			1684	60.1	Northeastern		30	481	742	.648	
						Binghamton		30	381	596	.639	
	30 63			1802	60.1	•						
Albany 2	28 59	3 13	290	1621	57.9	UMBC		28	303	484	.626	
Defense (GP F	M 3F	G FTM	Points	Avg.	Assists		GP	Α	sst.	Avg.	
Boston U. 2	29 59	2 158	384	1726	59.5	Vermont		31	4	65	15.00	
	31 73			1933	62.4	Boston U.		29		20	14.48	
					62.7	Northeastern		30		01	13.37	
	30 68			1881								
	30 64			1885	62.8	Maine		30		99	13.30	
UMBC 2	28 63	3 140	381	1787	63.8	UMBC		28	3	64	13.00	
New Hampshire	30 71	204	326	1950	65.0	New Hampshire		30	3	55	11.83	
	28 66) 179	342	1841	65.8	Albany		28	3	14	11.21	
,	30 74			2029	67.6	Hartford		29		20	11.03	
,												
	29 66			1964	67.7	Stony Brook		30		20	10.67	
Northeastern 3	30 79	5 182	392	2166	72.2	Binghamton		30	3	14	10.47	
Scoring Margin	GP PF	Av	g. PA	Avg.	Margin	Blocked Shots		GP	В	lk.	Avg.	
Boston U. 2	29 19	30 66.	6 1726	59.5	+7.0	Binghamton		30	1	57	5.23	
	30 20			62.7	+5.8	Maine		30	1	17	3.90	
						Northeastern		30		14	3.80	
	30 22			72.2	+3.8							
Vermont 3	31 20	45 66.	0 1933	62.4	+3.6	Boston U.		29		05	3.62	
Binghamton	30 18	02 60.	1 1885	62.8	-2.8	UMBC		28		99	3.54	
UMBC 2	28 16	34 60.	1 1787	63.8	-3.7	Vermont		31		90	2.90	
	30 18			65.0	-4.6	New Hampshire		30		77	2.57	
		77 62.		67.6	-5.1	Stony Brook		30		76	2.53	
,						•						
		15 62.		67.7	-5.1	Albany		28		63	2.25	
Albany 2	28 16	21 57.	9 1841	65.8	-7.9	Hartford		29		55	1.90	
									_			
Rebound Margin	GP Re	b. Av	g. Opp.	Avg.	Margin	Steals		GP		itl.	Avg.	
Vermont 3	31 11	73 37.	8 1074	34.6	+3.2	Northeastern		30	2	63	8.77	
l ACIIIIOIII						Doctor II						
		38 36	3 1034	34.5	+18	DOSION U.		29	2	28	7.86	
Maine	30 10			34.5	+1.8	Boston U.		29 29		28 10	7.86 7.55	
Maine 3 Binghamton 3	30 10 30 10	57 35.	2 1005	33.5	+1.7	Hartford		29	2	19	7.55	
Maine Binghamton Boston U.	30 10 30 10 29 10	57 35. 07 34.	2 1005 7 976	33.5 33.7	+1.7 +1.0	Hartford Stony Brook		29 30	2	19 19	7.55 7.30	
Maine Binghamton Boston U. Hartford	30 10 30 10 29 10 29 10	57 35. 07 34. 08 34.	2 1005 7 976 8 980	33.5 33.7 33.8	+1.7 +1.0 +1.0	Hartford Stony Brook Vermont		29 30 31	2 2 2	19 19 23	7.55 7.30 7.19	
Maine Binghamton Boston U. Hartford	30 10 30 10 29 10	57 35. 07 34. 08 34.	2 1005 7 976 8 980	33.5 33.7	+1.7 +1.0	Hartford Stony Brook		29 30	2 2 2	19 19	7.55 7.30	
Maine Binghamton Boston U. Hartford New Hampshire	30 10 30 10 29 10 29 10 30 10	57 35. 07 34. 08 34. 38 34.	2 1005 7 976 8 980 6 1034	33.5 33.7 33.8 34.5	+1.7 +1.0 +1.0 +0.1	Hartford Stony Brook Vermont		29 30 31	2 2 2 2	19 19 23	7.55 7.30 7.19	
Maine Binghamton Boston U. Hartford New Hampshire Stony Brook	30 10 30 10 29 10 29 10 30 10 30 9	57 35. 07 34. 08 34. 38 34. 30 32.	2 1005 7 976 8 980 6 1034 7 996	33.5 33.7 33.8 34.5 33.2	+1.7 +1.0 +1.0 +0.1 -0.5	Hartford Stony Brook Vermont Maine UMBC		29 30 31 30 28	2 2 2 2 1	19 19 23 12 94	7.55 7.30 7.19 7.07 6.93	
Maine Binghamton Boston U. Hartford New Hampshire Stony Brook UMBC	30 10 30 10 29 10 29 10 30 10 30 9 28 9	57 35. 07 34. 08 34. 38 34. 30 32. 52 34.	2 1005 7 976 8 980 6 1034 7 996 4 987	33.5 33.7 33.8 34.5 33.2 35.2	+1.7 +1.0 +1.0 +0.1 -0.5 -0.8	Hartford Stony Brook Vermont Maine UMBC New Hampshire		29 30 31 30 28 30	2 2 2 2 1 2	19 19 23 12 94 05	7.55 7.30 7.19 7.07 6.93 6.83	
Maine Binghamton Boston U. Hartford New Hampshire Stony Brook UMBC Northeastern	30 10 30 10 29 10 29 10 30 10 30 9 28 9 30 11	57 35. 07 34. 08 34. 38 34. 30 32. 62 34. 08 36.	2 1005 7 976 8 980 6 1034 7 996 4 987 9 1191	33.5 33.7 33.8 34.5 33.2 35.2 39.7	+1.7 +1.0 +1.0 +0.1 -0.5 -0.8 -2.8	Hartford Stony Brook Vermont Maine UMBC New Hampshire Binghamton		29 30 31 30 28 30 30	2 2 2 2 1 2 2	19 19 23 12 94 05	7.55 7.30 7.19 7.07 6.93 6.83 6.73	
Maine Binghamton Boston U. Hartford New Hampshire Stony Brook UMBC Northeastern	30 10 30 10 29 10 29 10 30 10 30 9 28 9 30 11	57 35. 07 34. 08 34. 38 34. 30 32. 52 34.	2 1005 7 976 8 980 6 1034 7 996 4 987 9 1191	33.5 33.7 33.8 34.5 33.2 35.2	+1.7 +1.0 +1.0 +0.1 -0.5 -0.8	Hartford Stony Brook Vermont Maine UMBC New Hampshire		29 30 31 30 28 30	2 2 2 2 1 2 2	19 19 23 12 94 05	7.55 7.30 7.19 7.07 6.93 6.83	
Maine Binghamton Boston U. Hartford New Hampshire Stony Brook UMBC Northeastern Albany	30 10 30 10 29 10 29 10 30 10 30 9 28 9 30 11 28 9	57 35. 07 34. 08 34. 38 34. 30 32. 62 34. 08 36. 16 32.	2 1005 7 976 8 980 6 1034 7 996 4 987 9 1191 7 1024	33.5 33.7 33.8 34.5 33.2 35.2 39.7 36.6	+1.7 +1.0 +1.0 +0.1 -0.5 -0.8 -2.8	Hartford Stony Brook Vermont Maine UMBC New Hampshire Binghamton Albany		29 30 31 30 28 30 30 28	2 2 2 1 2 2 1	19 19 23 12 94 05 02 88	7.55 7.30 7.19 7.07 6.93 6.83 6.73 6.71	Marit
Maine Binghamton Boston U. Hartford New Hampshire Stony Brook UMBC Northeastern Albany Albany Field Goal Percenta	30 10 30 10 29 10 29 10 30 10 30 9 28 9 30 11 28 9	57 35. 57 34. 58 34. 58 34. 52 34. 52 34. 56 32. 67 FG	2 1005 7 976 8 980 6 1034 7 996 4 987 9 1191 7 1024 M FGA	33.5 33.7 33.8 34.5 33.2 35.2 39.7 36.6	+1.7 +1.0 +1.0 +0.1 -0.5 -0.8 -2.8	Hartford Stony Brook Vermont Maine UMBC New Hampshire Binghamton Albany Turnover Margin	GP	29 30 31 30 28 30 30 28 Turn.	2 2 2 1 2 2 1 Avg.	19 19 23 12 94 05 02 88 Opp.	7.55 7.30 7.19 7.07 6.93 6.83 6.73 6.71	Margin
Maine Binghamton Boston U. Hartford New Hampshire Stony Brook UMBC Northeastern Albany	30 10 30 10 29 10 29 10 30 10 30 9 28 9 30 11 28 9	57 35. 07 34. 08 34. 38 34. 30 32. 62 34. 08 36. 16 32.	2 1005 7 976 8 980 6 1034 7 996 4 987 9 1191 7 1024 M FGA	33.5 33.7 33.8 34.5 33.2 35.2 39.7 36.6	+1.7 +1.0 +1.0 +0.1 -0.5 -0.8 -2.8	Hartford Stony Brook Vermont Maine UMBC New Hampshire Binghamton Albany Turnover Margin Northeastern	GP 30	29 30 31 30 28 30 30 28	2 2 2 1 2 2 1	19 19 23 12 94 05 02 88	7.55 7.30 7.19 7.07 6.93 6.83 6.73 6.71 Avg. 18.5	+3.73
Maine Binghamton Boston U. Hartford New Hampshire Stony Brook UMBC Northeastern Albany Albany Field Goal Percenta	30 10 30 10 29 10 29 10 30 10 30 9 28 9 30 11 28 9	57 35. 57 34. 58 34. 58 34. 52 34. 52 34. 56 32. 67 FG	2 1005 7 976 8 980 6 1034 7 996 4 987 9 1191 7 1024 M FGA 1563	33.5 33.7 33.8 34.5 33.2 35.2 39.7 36.6	+1.7 +1.0 +1.0 +0.1 -0.5 -0.8 -2.8	Hartford Stony Brook Vermont Maine UMBC New Hampshire Binghamton Albany Turnover Margin Northeastern		29 30 31 30 28 30 30 28 Turn.	2 2 2 1 2 2 1 Avg.	19 19 23 12 94 05 02 88 Opp.	7.55 7.30 7.19 7.07 6.93 6.83 6.73 6.71	
Maine Binghamton Boston U. Hartford New Hampshire Stony Brook UMBC Northeastern Albany Field Goal Percenta Maine Boston U.	30 10 30 10 29 10 29 10 30 10 30 9 28 9 30 11 28 9 ge GF 30 29	57 35. 57 34. 58 34. 58 34. 58 36. 50 32. 51 FG 692 693	2 1005 7 976 8 980 6 1034 7 996 4 987 9 1191 7 1024 M FGA 1563 1617	33.5 33.7 33.8 34.5 33.2 35.2 39.7 36.6 Pct. .443 .429	+1.7 +1.0 +1.0 +0.1 -0.5 -0.8 -2.8	Hartford Stony Brook Vermont Maine UMBC New Hampshire Binghamton Albany Turnover Margin Northeastern Boston U. 2	30	29 30 31 30 28 30 30 28 Turn. 442	2 2 2 2 1 2 2 1 1 Avg. 14.7	19 19 23 12 94 05 02 88 Opp.	7.55 7.30 7.19 7.07 6.93 6.83 6.73 6.71 Avg. 18.5	+3.73
Maine Binghamton Boston U. Hartford New Hampshire Stony Brook UMBC Northeastern Albany Field Goal Percenta Maine Boston U. Vermont	30 10 30 10 29 10 29 10 30 10 30 9 28 9 30 11 28 9 ge GF 30 29	57 35. 57 34. 58 34. 58 34. 58 36. 59 36. 692 693 761	2 1005 7 976 8 980 6 1034 7 996 4 987 9 1191 7 1024 M FGA 1563 1617 1797	33.5 33.7 33.8 34.5 33.2 35.2 39.7 36.6 Pct. .443 .429 .423	+1.7 +1.0 +1.0 +0.1 -0.5 -0.8 -2.8	Hartford Stony Brook Vermont Maine UMBC New Hampshire Binghamton Albany Turnover Margin Northeastern Boston U. Vermont	30 29 31	29 30 31 30 28 30 30 28 Turn. 442 351 389	2 2 2 1 2 2 1 Avg. 14.7 12.1 13.0	19 19 23 12 94 05 02 88 Opp. 554 458 401	7.55 7.30 7.19 7.07 6.93 6.83 6.73 6.71 Avg. 18.5 15.8 13.4	+3.73 +3.69 +0.39
Maine Binghamton Boston U. Hartford New Hampshire Stony Brook UMBC Northeastern Albany Field Goal Percenta Maine Boston U. Vermont Stony Brook	30 10 30 10 29 10 29 10 30 10 30 9 28 9 30 11 28 9 ge GF 30 29 31	57 35. 57 34. 58 34. 58 34. 58 36. 58 36. 59 FG 692 693 761 664	2 1005 7 976 8 980 6 1034 7 996 4 987 9 1191 7 1024 M FGA 1563 1617 1797 1568	33.5 33.7 33.8 34.5 33.2 35.2 39.7 36.6 Pct. .443 .429 .423	+1.7 +1.0 +1.0 +0.1 -0.5 -0.8 -2.8	Hartford Stony Brook Vermont Maine UMBC New Hampshire Binghamton Albany Turnover Margin Northeastern Boston U. Vermont UMBC 22	30 29 31 28	29 30 31 30 28 30 30 28 Turn. 442 351 389 398	2 2 2 1 2 2 1 Avg. 14.7 12.1 13.0 14.2	19 19 23 12 94 05 02 88 Opp. 554 458 401 394	7.55 7.30 7.19 7.07 6.93 6.83 6.73 6.71 Avg. 18.5 15.8 13.4 14.1	+3.73 +3.69 +0.39 -0.14
Maine Binghamton Boston U. Hartford New Hampshire Stony Brook UMBC Northeastern Albany Field Goal Percenta Maine Boston U. Vermont Stony Brook Northeastern	30 10 30 10 29 10 29 10 30 10 30 9 28 9 30 11 28 9 ge GF 30 29 31 30 30	57 35. 57 34. 58 34. 38 34. 30 32. 52 34. 58 36. 692 693 761 664 772	2 1005 7 976 8 980 6 1034 7 996 4 987 9 1191 7 1024 M FGA 1563 1617 1797 1568 1847	33.5 33.7 33.8 34.5 33.2 35.2 39.7 36.6 Pct. .443 .429 .423 .423	+1.7 +1.0 +1.0 +0.1 -0.5 -0.8 -2.8	Hartford Stony Brook Vermont Maine UMBC New Hampshire Binghamton Albany Turnover Margin Northeastern Boston U. Vermont UMBC Hartford	30 29 31 28 29	29 30 31 30 28 30 30 28 Turn. 442 351 389 398 461	2 2 2 2 1 2 2 1 1 Avg. 14.7 12.1 13.0 14.2 15.9	19 19 23 12 94 05 02 88 Opp. 554 458 401 394 436	7.55 7.30 7.19 7.07 6.93 6.83 6.73 6.71 Avg. 18.5 15.8 13.4 14.1 15.0	+3.73 +3.69 +0.39 -0.14 -0.86
Maine Binghamton Boston U. Hartford New Hampshire Stony Brook UMBC Northeastern Albany Field Goal Percenta Maine Boston U. Vermont Stony Brook Northeastern Hartford	30 10 30 10 29 10 29 10 30 10 30 9 28 9 30 11 28 9 ge GF 30 29 31 30 30 29	57 35. 57 34. 58 34. 58 34. 50 32. 52 34. 58 36. 69 692 693 761 664 772 660	2 1005 7 976 8 980 6 1034 7 996 4 987 9 1191 7 1024 M FGA 1563 1617 1797 1568 1847 1585	33.5 33.7 33.8 34.5 33.2 35.2 39.7 36.6 Pct. .443 .429 .423 .423 .418 .416	+1.7 +1.0 +1.0 +0.1 -0.5 -0.8 -2.8	Hartford Stony Brook Vermont Maine UMBC New Hampshire Binghamton Albany Turnover Margin Northeastern Boston U. Vermont UMBC Hartford Maine	30 29 31 28 29 30	29 30 31 30 28 30 30 28 Turn. 442 351 389 398 461 452	2 2 2 2 1 1 2 2 1 1 2 1 1 1 3 .0 1 4 .2 1 1 5 .9 1 5 .1	19 19 23 12 94 05 02 88 Opp. 554 458 401 394 436 408	7.55 7.30 7.19 7.07 6.93 6.83 6.73 6.71 Avg. 18.5 15.8 13.4 14.1 15.0 13.6	+3.73 +3.69 +0.39 -0.14 -0.86 -1.47
Maine Binghamton Boston U. Hartford New Hampshire Stony Brook UMBC Northeastern Albany Field Goal Percenta Maine Boston U. Vermont Stony Brook Northeastern	30 10 30 10 29 10 29 10 30 10 30 9 28 9 30 11 28 9 ge GF 30 29 31 30 30	57 35. 57 34. 58 34. 38 34. 30 32. 52 34. 58 36. 692 693 761 664 772	2 1005 7 976 8 980 6 1034 7 996 4 987 9 1191 7 1024 M FGA 1563 1617 1797 1568 1847 1585	33.5 33.7 33.8 34.5 33.2 35.2 39.7 36.6 Pct. .443 .429 .423 .423	+1.7 +1.0 +1.0 +0.1 -0.5 -0.8 -2.8	Hartford Stony Brook Vermont Maine UMBC New Hampshire Binghamton Albany Turnover Margin Northeastern Boston U. Vermont UMBC Hartford Maine	30 29 31 28 29	29 30 31 30 28 30 30 28 Turn. 442 351 389 398 461	2 2 2 2 1 2 2 1 1 Avg. 14.7 12.1 13.0 14.2 15.9	19 19 23 12 94 05 02 88 Opp. 554 458 401 394 436	7.55 7.30 7.19 7.07 6.93 6.83 6.73 6.71 Avg. 18.5 15.8 13.4 14.1 15.0	+3.73 +3.69 +0.39 -0.14 -0.86
Maine Binghamton Boston U. Hartford New Hampshire Stony Brook UMBC Northeastern Albany Field Goal Percenta Maine Boston U. Vermont Stony Brook Northeastern Hartford	30 10 30 10 29 10 29 10 30 10 30 9 28 9 30 11 28 9 ge GF 30 29 31 30 30 29	57 35. 57 34. 58 34. 58 34. 50 32. 52 34. 58 36. 69 692 693 761 664 772 660	2 1005 7 976 8 980 6 1034 7 996 4 987 9 1191 7 1024 M FGA 1563 1617 1797 1568 1847 1585 1553	33.5 33.7 33.8 34.5 33.2 35.2 39.7 36.6 Pct. .443 .429 .423 .423 .418 .416	+1.7 +1.0 +1.0 +0.1 -0.5 -0.8 -2.8	Hartford Stony Brook Vermont Maine UMBC New Hampshire Binghamton Albany Turnover Margin Northeastern Boston U. Vermont UMBC Hartford Maine Stony Brook	30 29 31 28 29 30	29 30 31 30 28 30 30 28 Turn. 442 351 389 398 461 452	2 2 2 2 1 1 2 2 1 1 2 1 1 1 3 .0 1 4 .2 1 1 5 .9 1 5 .1	19 19 23 12 94 05 02 88 Opp. 554 458 401 394 436 408	7.55 7.30 7.19 7.07 6.93 6.83 6.73 6.71 Avg. 18.5 15.8 13.4 14.1 15.0 13.6	+3.73 +3.69 +0.39 -0.14 -0.86 -1.47
Maine Binghamton Boston U. Hartford New Hampshire Stony Brook UMBC Northeastern Albany Field Goal Percenta Maine Boston U. Vermont Stony Brook Northeastern Hartford New Hampshire UMBC	30 10 30 10 29 10 29 10 30 10 30 9 28 9 30 11 28 9 ge GF 30 29 31 30 30 29 31 30 29	57 35. 57 34. 58 34. 58 34. 50 32. 50 34. 50 32. 50 56. 692. 693. 761. 664. 772. 660. 642. 634.	2 1005 7 976 8 980 6 1034 7 996 4 987 9 1191 7 1024 M FGA 1563 1617 1797 1568 1847 1585 1553	33.5 33.7 33.8 34.5 33.2 35.2 39.7 36.6 Pct. .443 .429 .423 .423 .418 .416 .413	+1.7 +1.0 +1.0 +0.1 -0.5 -0.8 -2.8	Hartford Stony Brook Vermont Maine UMBC New Hampshire Binghamton Albany Turnover Margin Northeastern Boston U. Vermont UMBC Hartford Maine Stony Brook Binghamton	30 29 31 28 29 30 30	29 30 31 30 28 30 30 28 Turn. 442 351 389 398 461 452 456 509	2 2 2 2 1 1 2 2 1 1 2 2 1 1 1 3 .0 1 1 4 .2 1 1 5 .9 1 5 .1 1 5 .2 1 7 .0	19 19 23 12 94 05 02 88 Opp. 554 458 401 394 436 408 412 464	7.55 7.30 7.19 7.07 6.93 6.83 6.73 6.71 Avg. 18.5 15.8 13.4 14.1 15.0 13.6 13.7 15.5	+3.73 +3.69 +0.39 -0.14 -0.86 -1.47 -1.47
Maine Binghamton Boston U. Hartford New Hampshire Stony Brook UMBC Northeastern Albany Field Goal Percenta Maine Boston U. Vermont Stony Brook Northeastern Hartford New Hampshire UMBC Binghamton	30 10 30 10 29 10 29 10 30 10 30 9 28 9 30 11 28 9 ge GF 30 29 31 30 30 29 31 30 30 29	57 35. 57 34. 58 34. 58 34. 50 32. 50 40. 50 50. 50 692. 50 692. 50 693. 50 694. 50 694. 50 694. 50 694. 50 694. 50 694. 50 694. 50 694. 50 694. 60 694. 60 694. 60 694. 60 694.	2 1005 7 976 8 980 6 1034 7 996 4 987 9 1191 7 1024 M FGA 1563 1617 1797 1568 1847 1585 1553 1536 1549	33.5 33.7 33.8 34.5 33.2 35.2 39.7 36.6 Pct. .443 .429 .423 .423 .418 .416 .413 .413	+1.7 +1.0 +1.0 +0.1 -0.5 -0.8 -2.8	Hartford Stony Brook Vermont Maine UMBC New Hampshire Binghamton Albany Turnover Margin Northeastern Boston U. Vermont UMBC Hartford Maine Stony Brook Binghamton Albany	30 29 31 28 29 30 30 30	29 30 31 30 28 30 30 28 Turn. 442 351 389 398 461 452 456 509 441	2 2 2 2 1 1 2 2 1 1 2 2 1 1 1 3 0 1 4 . 2 1 1 5 . 9 1 5 . 1 1 5 . 2 1 7 . 0 1 5 . 8	19 19 23 12 94 05 02 88 Opp. 554 458 401 394 436 408 412 464 398	7.55 7.30 7.19 7.07 6.93 6.83 6.73 6.71 Avg. 18.5 15.8 13.4 14.1 15.0 13.6 13.7 15.5 14.2	+3.73 +3.69 +0.39 -0.14 -0.86 -1.47 -1.47 -1.50 -1.54
Maine Binghamton Boston U. Hartford New Hampshire Stony Brook UMBC Northeastern Albany Field Goal Percenta Maine Boston U. Vermont Stony Brook Northeastern Hartford New Hampshire UMBC	30 10 30 10 29 10 29 10 30 10 30 9 28 9 30 11 28 9 ge GF 30 29 31 30 30 29 31 30 29	57 35. 57 34. 58 34. 58 34. 50 32. 50 34. 50 32. 50 56. 692. 693. 761. 664. 772. 660. 642. 634.	2 1005 7 976 8 980 6 1034 7 996 4 987 9 1191 7 1024 M FGA 1563 1617 1797 1568 1847 1585 1553 1536 1549	33.5 33.7 33.8 34.5 33.2 35.2 39.7 36.6 Pct. .443 .429 .423 .423 .418 .416 .413	+1.7 +1.0 +1.0 +0.1 -0.5 -0.8 -2.8	Hartford Stony Brook Vermont Maine UMBC New Hampshire Binghamton Albany Turnover Margin Northeastern Boston U. Vermont UMBC Hartford Maine Stony Brook Binghamton Albany	30 29 31 28 29 30 30	29 30 31 30 28 30 30 28 Turn. 442 351 389 398 461 452 456 509	2 2 2 2 1 1 2 2 1 1 2 2 1 1 1 3 .0 1 1 4 .2 1 1 5 .9 1 5 .1 1 5 .2 1 7 .0	19 19 23 12 94 05 02 88 Opp. 554 458 401 394 436 408 412 464	7.55 7.30 7.19 7.07 6.93 6.83 6.73 6.71 Avg. 18.5 15.8 13.4 14.1 15.0 13.6 13.7 15.5	+3.73 +3.69 +0.39 -0.14 -0.86 -1.47 -1.47
Maine Binghamton Boston U. Hartford New Hampshire Stony Brook UMBC Northeastern Albany Field Goal Percenta Maine Boston U. Vermont Stony Brook Northeastern Hartford New Hampshire UMBC Binghamton Albany	30 10 30 10 29 10 29 10 30 10 30 9 28 9 30 11 28 9 ge GF 30 29 31 30 30 29 31 30 30 29 31 30 30 29	57 35. 57 34. 58 34. 38 34. 30 32. 52 34. 58 692 693 761 664 772 660 642 634 630 598	2 1005 7 976 8 980 6 1034 7 996 4 987 9 1191 7 1024 M FGA 1563 1617 1797 1568 1847 1585 1553 1536 1549 1493	33.5 33.7 33.8 34.5 33.2 35.2 39.7 36.6 Pct. .443 .429 .423 .418 .416 .413 .407 .401	+1.7 +1.0 +1.0 +0.1 -0.5 -0.8 -2.8	Hartford Stony Brook Vermont Maine UMBC New Hampshire Binghamton Albany Turnover Margin Northeastern Boston U. Vermont UMBC Hartford Maine Stony Brook Binghamton Albany New Hampshire	30 29 31 28 29 30 30 30 30 28	29 30 31 30 28 30 28 Turn. 442 351 389 398 461 452 456 509 441 494	2 2 2 2 1 1 2 2 1 1 2 2 1 1 1 1 1 1 1 1	19 19 23 12 94 05 02 88 Opp. 554 458 401 394 436 408 412 464 398 397	7.55 7.30 7.19 7.07 6.93 6.83 6.73 6.71 Avg. 18.5 15.8 13.4 14.1 15.0 13.6 13.7 15.5 14.2 13.2	+3.73 +3.69 +0.39 -0.14 -0.86 -1.47 -1.47 -1.50 -1.54 -3.23
Maine Binghamton Boston U. Hartford New Hampshire Stony Brook UMBC Northeastern Albany Field Goal Percenta Maine Boston U. Vermont Stony Brook Northeastern Hartford New Hampshire UMBC Binghamton Albany 3-Point FG Percenta	30 10 30 10 30 10 29 10 29 10 30 10 30 9 28 9 30 11 28 9 ge GF 30 29 31 30 30 29 31 30 28 30 28 30 28 30 30 30 30 30 30 30 30 30 30 30 30 30	57 35. 57 34. 58 34. 58 34. 58 36. 59 56 692 693 761 660 642 634 630 598	2 1005 7 976 8 980 6 1034 7 996 4 987 9 1191 7 1024 M FGA 1563 1617 1797 1568 1847 1585 1553 1536 1549 1493 M FGA	33.5 33.7 33.8 34.5 33.2 35.2 39.7 36.6 Pct. .443 .429 .423 .418 .416 .413 .407 .401 Pct.	+1.7 +1.0 +1.0 +0.1 -0.5 -0.8 -2.8	Hartford Stony Brook Vermont Maine UMBC New Hampshire Binghamton Albany Turnover Margin Northeastern Boston U. Vermont UMBC Hartford Maine Stony Brook Binghamton Albany New Hampshire Ast./Turn. Ratio	30 29 331 228 29 30 30 30 28 30	29 30 31 30 28 30 28 Turn. 442 351 389 398 461 452 456 509 441 494 Ast.	2 2 2 2 1 1 2 2 1 1 2 2 1 1 1 1 1 1 1 1	19 19 23 12 94 05 02 88 Opp. 554 458 401 394 436 408 412 464 398 397 Turn.	7.55 7.30 7.19 7.07 6.93 6.83 6.73 6.71 Avg. 18.5 15.8 13.4 14.1 15.0 13.6 13.7 15.5 14.2 13.2 Avg.	+3.73 +3.69 +0.39 -0.14 -0.86 -1.47 -1.47 -1.50 -1.54 -3.23
Maine Binghamton Boston U. Hartford New Hampshire Stony Brook UMBC Northeastern Albany Field Goal Percenta Maine Boston U. Vermont Stony Brook Northeastern Hartford New Hampshire UMBC Binghamton Albany 3-Point FG Percenta New Hampshire	30 10 30 10 30 10 29 10 29 10 30 10 30 9 28 9 30 11 28 9 ge GF 30 29 31 30 29 31 30 29 31 30 29 31 30 29 31 30 30 29 31 30 30 30 30 30 30 30 30 30 30 30 30 30	57 35. 57 34. 58 34. 58 34. 58 36. 59 FG 692 693 761 664 772 660 642 634 630 598	2 1005 7 976 8 980 6 1034 7 996 4 987 9 1191 7 1024 M FGA 1563 1617 1797 1568 1847 1553 1536 1549 1493 M FGA 521	33.5 33.7 33.8 34.5 33.2 35.2 39.7 36.6 Pct. .443 .429 .423 .418 .416 .413 .407 .401 Pct. .344	+1.7 +1.0 +1.0 +0.1 -0.5 -0.8 -2.8	Hartford Stony Brook Vermont Maine UMBC New Hampshire Binghamton Albany Turnover Margin Northeastern Boston U. Vermont UMBC Hartford Maine Stony Brook Binghamton Albany New Hampshire Ast./Turn. Ratio Boston U.	30 29 31 28 29 30 30 30 30 28 30	29 30 31 30 28 30 30 28 Turn. 442 351 389 398 461 452 456 509 441 494 Ast. 420	2 2 2 2 2 1 1 2 2 1 1 2 2 1 1 1 1 1 1 1	19 19 23 12 94 05 02 88 Opp. 554 458 401 394 436 408 412 464 398 397 Turn. 351	7.55 7.30 7.19 7.07 6.93 6.83 6.73 6.71 Avg. 18.5 15.8 13.4 14.1 15.0 13.6 13.7 15.5 14.2 13.2 Avg.	+3.73 +3.69 +0.39 -0.14 -0.86 -1.47 -1.50 -1.54 -3.23 Ratio 1.20
Maine Binghamton Boston U. Hartford New Hampshire Stony Brook UMBC Northeastern Albany Field Goal Percenta Maine Boston U. Vermont Stony Brook Northeastern Hartford New Hampshire UMBC Binghamton Albany 3-Point FG Percenta	30 10 30 10 30 10 29 10 29 10 30 10 30 9 28 9 30 11 28 9 ge GF 30 29 31 30 30 29 31 30 28 30 28 30 28 30 30 30 30 30 30 30 30 30 30 30 30 30	57 35. 57 34. 58 34. 58 34. 58 36. 59 56. 692 693 761 664 772 660 642 634 630 598 7 FG 179 214	2 1005 7 976 8 980 6 1034 7 996 4 987 9 1191 7 1024 M FGA 1563 1617 1797 1568 1847 1553 1536 1549 1493 M FGA 521 626	33.5 33.7 33.8 34.5 33.2 35.2 39.7 36.6 Pct. .443 .429 .423 .418 .416 .413 .407 .401 Pct. .344 .342	+1.7 +1.0 +1.0 +0.1 -0.5 -0.8 -2.8	Hartford Stony Brook Vermont Maine UMBC New Hampshire Binghamton Albany Turnover Margin Northeastern Boston U. Vermont UMBC Hartford Maine Stony Brook Binghamton Albany New Hampshire Ast./Turn. Ratio Boston U. Vermont	30 29 31 28 29 30 30 30 30 28 30 GP 29 31	29 30 31 30 28 30 30 28 Turn. 442 351 389 398 461 452 456 509 441 494 Ast. 420 465	2 2 2 2 2 1 1 2 2 1 1 2 2 1 1 1 3 2 1 1 1 3 2 1 1 1 5 2 1 1 7 1 5 2 1 1 7 1 5 2 1 6 5 1 1 4 2 1 5 9 1 5 1 1 5 2 1 7 1 5 2 1 7 1 5 2 1 7 1 5 2 1 7 1 5 2 1 7 1 5 2 1 7 1 5 2 1 7 1 5 2 1 7 1 5 2 1 7 1 5 2 1 7 1 7 1 7 1 7 1 7 1 7 1 7 1 7 1 7 1	19 19 23 12 94 05 02 88 Opp. 554 458 401 394 436 408 412 464 398 397 Turn. 351 402	7.55 7.30 7.19 7.07 6.93 6.83 6.73 6.71 Avg. 18.5 15.8 13.4 14.1 15.0 13.6 13.7 15.5 14.2 13.2 Avg. 12.1 13.0	+3.73 +3.69 +0.39 -0.14 -0.86 -1.47 -1.50 -1.54 -3.23 Ratio 1.20 1.16
Maine Binghamton Boston U. Hartford New Hampshire Stony Brook UMBC Northeastern Albany Field Goal Percenta Maine Boston U. Vermont Stony Brook Northeastern Hartford New Hampshire UMBC Binghamton Albany 3-Point FG Percenta New Hampshire	30 10 30 10 30 10 29 10 29 10 30 10 30 9 28 9 30 11 28 9 ge GF 30 29 31 30 29 31 30 29 31 30 29 31 30 29 31 30 30 29 31 30 30 30 30 30 30 30 30 30 30 30 30 30	57 35. 57 34. 58 34. 58 34. 58 36. 59 FG 692 693 761 664 772 660 642 634 630 598	2 1005 7 976 8 980 6 1034 7 996 4 987 9 1191 7 1024 M FGA 1563 1617 1797 1568 1847 1553 1536 1549 1493 M FGA 521 626	33.5 33.7 33.8 34.5 33.2 35.2 39.7 36.6 Pct. .443 .429 .423 .418 .416 .413 .407 .401 Pct. .344	+1.7 +1.0 +1.0 +0.1 -0.5 -0.8 -2.8	Hartford Stony Brook Vermont Maine UMBC New Hampshire Binghamton Albany Turnover Margin Northeastern Boston U. Vermont UMBC Hartford Maine Stony Brook Binghamton Albany New Hampshire Ast./Turn. Ratio Boston U.	30 29 31 28 29 30 30 30 30 28 30 GP 29 31 28	29 30 31 30 28 30 30 28 Turn. 442 351 389 398 461 452 456 509 441 494 Ast. 420 465 364	2 2 2 2 2 1 1 2 2 1 1 2 2 1 1 1 3.0 1 4.2 1 1 5.2 1 1 5.2 1 7.0 1 5.8 1 6.5 Avg. 14.8 15.0 13.0	19 19 23 12 94 05 02 88 Opp. 554 458 401 394 436 408 412 464 398 397 Turn. 351	7.55 7.30 7.19 7.07 6.93 6.83 6.73 6.71 Avg. 18.5 15.8 13.4 14.1 15.0 13.6 13.7 15.5 14.2 13.2 Avg. 12.1 13.0 14.2	+3.73 +3.69 +0.39 -0.14 -0.86 -1.47 -1.50 -1.54 -3.23 Ratio 1.20 1.16 0.91
Maine Binghamton Boston U. Hartford New Hampshire Stony Brook UMBC Northeastern Albany Field Goal Percenta Maine Boston U. Vermont Stony Brook Northeastern Hartford New Hampshire UMBC Binghamton Albany 3-Point FG Percenta New Hampshire Maine	30 10 30 10 30 10 29 10 29 10 30 10 30 9 28 9 30 11 28 9 ge GF 30 29 31 30 29 30 28 30 29 31 30 30 30 30 30 30 30 30 30 30	57 35. 57 34. 58 34. 58 34. 58 36. 59 56. 692 693 761 664 772 660 642 634 630 598 7 FG 179 214	2 1005 7 976 8 980 6 1034 7 996 4 987 9 1191 7 1024 M FGA 1563 1617 1797 1568 1847 1585 1553 1553 1549 1493 M FGA 521 626 763	33.5 33.7 33.8 34.5 33.2 35.2 39.7 36.6 Pct. .443 .429 .423 .418 .416 .413 .407 .401 Pct. .344 .342 .336	+1.7 +1.0 +1.0 +0.1 -0.5 -0.8 -2.8	Hartford Stony Brook Vermont Maine UMBC New Hampshire Binghamton Albany Turnover Margin Northeastern Boston U. Vermont UMBC Hartford Maine Stony Brook Binghamton Albany New Hampshire Ast./Turn. Ratio Boston U. Vermont	30 29 31 28 29 30 30 30 30 28 30 GP 29 31	29 30 31 30 28 30 30 28 Turn. 442 351 389 398 461 452 456 509 441 494 Ast. 420 465	2 2 2 2 2 1 1 2 2 1 1 2 2 1 1 1 3 2 1 1 1 3 2 1 1 1 5 2 1 1 7 1 5 2 1 1 7 1 5 2 1 6 5 1 1 4 2 1 5 9 1 5 1 1 5 2 1 7 1 5 2 1 7 1 5 2 1 7 1 5 2 1 7 1 5 2 1 7 1 5 2 1 7 1 5 2 1 7 1 5 2 1 7 1 5 2 1 7 1 5 2 1 7 1 7 1 7 1 7 1 7 1 7 1 7 1 7 1 7 1	19 19 23 12 94 05 02 88 Opp. 554 458 401 394 436 408 412 464 398 397 Turn. 351 402	7.55 7.30 7.19 7.07 6.93 6.83 6.73 6.71 Avg. 18.5 15.8 13.4 14.1 15.0 13.6 13.7 15.5 14.2 13.2 Avg. 12.1 13.0	+3.73 +3.69 +0.39 -0.14 -0.86 -1.47 -1.50 -1.54 -3.23 Ratio 1.20 1.16
Maine Binghamton Boston U. Hartford New Hampshire Stony Brook UMBC Northeastern Albany Field Goal Percenta Maine Boston U. Vermont Stony Brook Northeastern Hartford New Hampshire UMBC Binghamton Albany 3-Point FG Percenta New Hampshire Maine Northeastern Vermont	30 10 30 10 30 10 29 10 29 10 30 10 30 9 28 9 30 11 28 9 ge GF 30 30 29 30 28 30 28 30 30 30 30 30 30 30 30 30 30 30 30 30	57 35. 57 34. 58 34. 58 34. 58 36. 59 56. 692 693 761 664 772 660 642 630 598 7 FG 179 214 256 214	2 1005 7 976 8 980 6 1034 7 996 4 987 9 1191 7 1024 M FGA 1563 1617 1797 1568 1847 1585 1536 1549 1493 M FGA 521 626 763 638	33.5 33.7 33.8 34.5 33.2 35.2 39.7 36.6 Pct443 .429 .423 .418 .416 .413 .407 .401 Pct344 .342 .336 .335	+1.7 +1.0 +1.0 +0.1 -0.5 -0.8 -2.8	Hartford Stony Brook Vermont Maine UMBC New Hampshire Binghamton Albany Turnover Margin Northeastern Boston U. Vermont UMBC Hartford Maine Stony Brook Binghamton Albany New Hampshire Ast./Turn. Ratio Boston U. Vermont UMBC Northeastern	30 29 31 28 29 30 30 30 30 28 30 GP 29 31 28 30	29 30 31 30 28 30 30 28 Turn. 442 351 389 398 461 452 456 509 441 494 Ast. 420 465 364 401	2 2 2 2 1 1 2 2 2 1 1 2 2 1 1 1 3.0 1 4.2 1 1 5.9 1 5.1 1 1 5.2 1 7.0 1 5.8 1 6.5 Avg. 1 4.8 1 5.0 1 3.0 1 3.4	19 19 23 12 94 05 02 88 Opp. 554 458 401 394 436 408 412 464 398 397 Turn. 351 402 398 442	7.55 7.30 7.19 7.07 6.93 6.83 6.73 6.71 Avg. 18.5 15.8 13.4 14.1 15.0 13.6 13.7 15.5 14.2 13.2 Avg. 12.1 13.0 14.2 14.7	+3.73 +3.69 +0.39 -0.14 -0.86 -1.47 -1.50 -1.54 -3.23 Ratio 1.20 1.16 0.91 0.91
Maine Binghamton Boston U. Hartford New Hampshire Stony Brook UMBC Northeastern Albany Field Goal Percenta Maine Boston U. Vermont Stony Brook Northeastern Hartford New Hampshire UMBC Binghamton Albany 3-Point FG Percenta New Hampshire Maine Northeastern Vermont Stony Brook Northeastern Hartford New Hampshire UMBC Binghamton Albany	30 10 30 10 30 10 29 10 29 10 30 10 30 9 28 9 30 11 28 9 ge GF 30 30 29 30 28 30 29 30 30 30 30 30 30 30 30 30 30 30 30 30	57 35. 57 34. 58 34. 38 34. 38 36. 52 34. 58 692 693 761 664 772 660 642 634 630 598 7 FG 179 214 256 214	2 1005 7 976 8 980 6 1034 7 996 4 987 9 1191 7 1024 M FGA 1563 1617 1797 1568 1847 1585 1536 1549 1493 M FGA 521 626 763 638 543	33.5 33.7 33.8 34.5 33.2 35.2 39.7 36.6 Pct443 .429 .423 .418 .416 .413 .413 .407 .401 Pct344 .342 .336 .335 .326	+1.7 +1.0 +1.0 +0.1 -0.5 -0.8 -2.8	Hartford Stony Brook Vermont Maine UMBC New Hampshire Binghamton Albany Turnover Margin Northeastern Boston U. Vermont UMBC Hartford Maine Stony Brook Binghamton Albany New Hampshire Ast./Turn. Ratio Boston U. Vermont UMBC Northeastern Maine	30 29 31 28 29 30 30 30 30 28 30 GP 29 31 28 30 30	29 30 31 30 28 30 30 28 Turn. 442 351 389 398 461 452 456 509 441 494 Ast. 420 465 364 401 399	2 2 2 2 1 1 2 2 2 1 1 2 2 1 1 1 3.0 14.2 1 1 5.9 1 5.1 1 1 5.2 1 7.0 1 5.8 1 6.5 Avg. 14.8 1 1 3.0 1 3.0 1 3.4 1 3.3	19 19 23 12 94 05 02 88 Opp. 554 458 401 394 436 408 412 464 398 397 Turn. 351 402 398 442 452	7.55 7.30 7.19 7.07 6.93 6.83 6.73 6.71 Avg. 18.5 15.8 13.4 14.1 15.0 13.6 13.7 15.5 14.2 13.2 Avg. 12.1 13.0 14.2 14.7 15.1	+3.73 +3.69 +0.39 -0.14 -0.86 -1.47 -1.50 -1.54 -3.23 Ratio 1.20 1.16 0.91 0.91 0.88
Maine Binghamton Boston U. Hartford New Hampshire Stony Brook UMBC Northeastern Albany Field Goal Percenta Maine Boston U. Vermont Stony Brook Northeastern Hartford New Hampshire UMBC Binghamton Albany 3-Point FG Percenta New Hampshire Maine Northeastern Vermont Boston U. UMBC	30 10 30 10 30 10 29 10 29 10 30 10 30 9 28 9 30 11 28 9 ge GF 30 29 30 28 30 29 30 28 30 30 30 30 30 30 30 31 29 28	57 35. 57 34. 58 34. 58 34. 58 36. 59 692 693 761 664 772 660 642 634 630 598 7 FG 6179 214 256 214 177 113	2 1005 7 976 8 980 6 1034 7 996 4 987 9 1191 7 1024 M FGA 1563 1617 1797 1568 1847 1585 1553 1536 1549 1493 M FGA 521 626 763 638 543 354	33.5 33.7 33.8 34.5 33.2 35.2 39.7 36.6 Pct443 .429 .423 .418 .416 .413 .413 .407 .401 Pct344 .336 .335 .326 .319	+1.7 +1.0 +1.0 +0.1 -0.5 -0.8 -2.8	Hartford Stony Brook Vermont Maine UMBC New Hampshire Binghamton Albany Turnover Margin Northeastern Boston U. Vermont UMBC Hartford Maine Stony Brook Binghamton Albany New Hampshire Ast./Turn. Ratio Boston U. Vermont UMBC Northeastern Maine New Hampshire	30 29 31 28 29 30 30 30 28 30 GP 29 31 28 30 30 30	29 30 31 30 28 30 30 28 Turn. 442 351 389 398 461 452 456 509 441 494 Ast. 420 465 364 401 399 355	2 2 2 2 1 1 2 2 2 1 1 2 2 1 1 1 3.0 14.2 15.9 15.1 15.2 17.0 15.8 16.5 Avg. 14.8 15.0 13.4 13.3 11.8	19 19 23 12 94 05 02 88 Opp. 554 458 401 394 436 408 412 464 398 397 Turn. 351 402 398 442 452 494	7.55 7.30 7.19 7.07 6.93 6.83 6.73 6.71 Avg. 18.5 15.8 13.4 14.1 15.0 13.6 13.7 15.5 14.2 13.2 Avg. 12.1 13.0 14.2 14.7 15.1 16.5	+3.73 +3.69 +0.39 -0.14 -0.86 -1.47 -1.50 -1.54 -3.23 Ratio 1.20 1.16 0.91 0.91 0.88 0.72
Maine Binghamton Boston U. Hartford New Hampshire Stony Brook UMBC Northeastern Albany Field Goal Percenta Maine Boston U. Vermont Stony Brook Northeastern Hartford New Hampshire UMBC Binghamton Albany 3-Point FG Percenta New Hampshire Maine Northeastern Vermont Stony Brook Northeastern Hartford New Hampshire UMBC Binghamton Albany 3-Point FG Percenta New Hampshire Maine Northeastern Vermont Boston U. UMBC Binghamton	30 10 30 10 30 10 29 10 29 10 30 10 30 9 28 9 30 11 28 9 ge GF 30 30 29 30 28 30 28 30 28 30 28 30 28 30 28 30 28 30 30 30 30 30 30 30 30 30 30 30 30 30	57 35. 57 34. 58 34. 58 34. 58 36. 59 692 693 761 664 772 660 642 634 630 598 761 772 660 642 634 630 598 773 774 779 779 779 779 779 779 779	2 1005 7 976 8 980 6 1034 7 996 4 987 9 1191 7 1024 M FGA 1563 1617 1797 1568 1847 1585 1553 1536 1549 1493 M FGA 521 626 763 638 543 354 508	33.5 33.7 33.8 34.5 33.2 35.2 39.7 36.6 Pct. .443 .429 .423 .418 .416 .413 .413 .407 .401 Pct. .344 .342 .336 .335 .326 .319 .317	+1.7 +1.0 +1.0 +0.1 -0.5 -0.8 -2.8	Hartford Stony Brook Vermont Maine UMBC New Hampshire Binghamton Albany Turnover Margin Northeastern Boston U. Vermont UMBC Hartford Maine Stony Brook Binghamton Albany New Hampshire Ast./Turn. Ratio Boston U. Vermont UMBC Northeastern Maine New Hampshire Albany	30 29 31 28 29 30 30 30 28 30 GP 29 31 28 30 30 30 28	29 30 31 30 28 30 30 28 Turn. 442 351 389 398 461 452 456 509 441 494 Ast. 420 465 364 401 399 355 314	2 2 2 2 1 1 2 2 2 1 1 2 2 1 1 1 3.0 14.2 15.9 15.1 15.2 17.0 15.8 16.5 Avg. 14.8 15.0 13.4 13.3 11.8 11.2	19 19 23 12 94 05 02 88 Opp. 554 458 401 394 436 408 412 464 398 397 Turn. 351 402 398 442 452 494 441	7.55 7.30 7.19 7.07 6.93 6.83 6.73 6.71 Avg. 18.5 15.8 13.4 14.1 15.0 13.6 13.7 15.5 14.2 13.2 Avg. 12.1 13.0 14.2 14.7 15.1 16.5 15.8	+3.73 +3.69 +0.39 -0.14 -0.86 -1.47 -1.50 -1.54 -3.23 Ratio 1.20 1.16 0.91 0.91 0.88 0.72 0.71
Maine Binghamton Boston U. Hartford New Hampshire Stony Brook UMBC Northeastern Albany Field Goal Percenta Maine Boston U. Vermont Stony Brook Northeastern Hartford New Hampshire UMBC Binghamton Albany 3-Point FG Percenta New Hampshire Maine Northeastern Vermont Stony Brook Northeastern Hartford New Hampshire UMBC Binghamton Albany 3-Point FG Percenta New Hampshire Maine Northeastern Vermont Boston U. UMBC Binghamton Stony Brook	30 10 30 10 30 10 29 10 29 10 30 10 30 9 28 9 30 11 28 9 ge GF 30 29 30 28 30 29 30 28 30 30 30 30 30 30 30 31 29 28	57 35. 57 34. 58 34. 58 34. 58 36. 59 692 693 761 664 772 660 642 634 630 598 7 FG 6179 214 256 214 177 113	2 1005 7 976 8 980 6 1034 7 996 4 987 9 1191 7 1024 M FGA 1563 1617 1797 1568 1847 1585 1553 1536 1549 1493 M FGA 521 626 763 638 543 354 508	33.5 33.7 33.8 34.5 33.2 35.2 39.7 36.6 Pct443 .429 .423 .418 .416 .413 .413 .407 .401 Pct344 .336 .335 .326 .319	+1.7 +1.0 +1.0 +0.1 -0.5 -0.8 -2.8	Hartford Stony Brook Vermont Maine UMBC New Hampshire Binghamton Albany Turnover Margin Northeastern Boston U. Vermont UMBC Hartford Maine Stony Brook Binghamton Albany New Hampshire Ast./Turn. Ratio Boston U. Vermont UMBC Northeastern Maine New Hampshire Albany New Hampshire New Hampshire Albany Stony Brook	30 29 31 28 29 30 30 30 28 30 GP 29 31 28 30 30 30 30 30 30 30 31 28 30 30 30 30 30 30 30 30 30 30 30 30 30	29 30 31 30 28 30 30 28 Turn. 442 351 389 398 461 452 456 509 441 494 Ast. 420 465 364 401 399 355 314 320	2 2 2 2 1 1 2 2 2 1 1 2 2 1 1 1 3 1 1 1 1	19 19 23 12 94 05 02 88 Opp. 554 458 401 394 436 408 412 464 398 397 Turn. 351 402 398 442 452 494 441 456	7.55 7.30 7.19 7.07 6.93 6.83 6.73 6.71 Avg. 18.5 15.8 13.4 14.1 15.0 13.6 13.7 15.5 14.2 13.2 Avg. 12.1 13.0 14.2 14.7 15.1 16.5 15.8 15.2	+3.73 +3.69 +0.39 -0.14 -0.86 -1.47 -1.50 -1.54 -3.23 Ratio 1.20 1.16 0.91 0.91 0.91 0.88 0.72 0.71 0.70
Maine Binghamton Boston U. Hartford New Hampshire Stony Brook UMBC Northeastern Albany Field Goal Percenta Maine Boston U. Vermont Stony Brook Northeastern Hartford New Hampshire UMBC Binghamton Albany 3-Point FG Percenta New Hampshire Maine Northeastern Vermont Stony Brook Northeastern Hartford New Hampshire UMBC Binghamton Albany 3-Point FG Percenta New Hampshire Maine Northeastern Vermont Boston U. UMBC Binghamton	30 10 30 10 30 10 29 10 29 10 30 10 30 9 28 9 30 11 28 9 ge GF 30 30 29 30 28 30 28 30 28 30 28 30 28 30 28 30 28 30 30 30 30 30 30 30 30 30 30 30 30 30	57 35. 57 34. 58 34. 58 34. 58 36. 59 692 693 761 664 772 660 642 634 630 598 761 772 660 642 634 630 598 773 774 779 779 779 779 779 779 779	2 1005 7 976 8 980 6 1034 7 996 4 987 9 1191 7 1024 M FGA 1563 1617 1797 1568 1847 1585 1553 1536 1549 1493 M FGA 521 626 763 638 543 354 508 421	33.5 33.7 33.8 34.5 33.2 35.2 39.7 36.6 Pct. .443 .429 .423 .418 .416 .413 .413 .407 .401 Pct. .344 .342 .336 .335 .326 .319 .317	+1.7 +1.0 +1.0 +0.1 -0.5 -0.8 -2.8	Hartford Stony Brook Vermont Maine UMBC New Hampshire Binghamton Albany Turnover Margin Northeastern Boston U. Vermont UMBC Hartford Maine Stony Brook Binghamton Albany New Hampshire Ast./Turn. Ratio Boston U. Vermont UMBC Northeastern Maine New Hampshire Albany	30 29 31 28 29 30 30 30 28 30 GP 29 31 28 30 30 30 28	29 30 31 30 28 30 30 28 Turn. 442 351 389 398 461 452 456 509 441 494 Ast. 420 465 364 401 399 355 314	2 2 2 2 1 1 2 2 2 1 1 2 2 1 1 1 3.0 14.2 15.9 15.1 15.2 17.0 15.8 16.5 Avg. 14.8 15.0 13.4 13.3 11.8 11.2	19 19 23 12 94 05 02 88 Opp. 554 458 401 394 436 408 412 464 398 397 Turn. 351 402 398 442 452 494 441	7.55 7.30 7.19 7.07 6.93 6.83 6.73 6.71 Avg. 18.5 15.8 13.4 14.1 15.0 13.6 13.7 15.5 14.2 13.2 Avg. 12.1 13.0 14.2 14.7 15.1 16.5 15.8	+3.73 +3.69 +0.39 -0.14 -0.86 -1.47 -1.50 -1.54 -3.23 Ratio 1.20 1.16 0.91 0.91 0.88 0.72 0.71
Maine Binghamton Boston U. Hartford New Hampshire Stony Brook UMBC Northeastern Albany Field Goal Percenta Maine Boston U. Vermont Stony Brook Northeastern Hartford New Hampshire UMBC Binghamton Albany 3-Point FG Percenta New Hampshire Maine Northeastern Vermont Stony Brook Northeastern Hartford New Hampshire UMBC Binghamton Albany 3-Point FG Percenta New Hampshire Maine Northeastern Vermont Boston U. UMBC Binghamton Stony Brook	30 10 30 10 30 10 29 10 29 10 30 10 30 9 28 9 30 11 28 9 ge GF 30 30 29 30 28 30 28 30 28 30 28 30 28 30 30 30 30 30 30 30 30 30 30 30 30 30	57 35. 57 34. 58 34. 58 34. 58 36. 59 692 693 761 664 772 660 642 634 630 598 7 FG 179 214 256 214 177 113 161 133	2 1005 7 976 8 980 6 1034 7 996 4 987 9 1191 7 1024 M FGA 1563 157 1585 1536 1549 1493 M FGA 521 626 763 638 543 354 508 421 541	33.5 33.7 33.8 34.5 33.2 35.2 39.7 36.6 Pct. .443 .429 .423 .418 .416 .413 .413 .407 .401 Pct. .344 .342 .336 .335 .326 .319 .317 .316	+1.7 +1.0 +1.0 +0.1 -0.5 -0.8 -2.8	Hartford Stony Brook Vermont Maine UMBC New Hampshire Binghamton Albany Turnover Margin Northeastern Boston U. Vermont UMBC Hartford Maine Stony Brook Binghamton Albany New Hampshire Ast./Turn. Ratio Boston U. Vermont UMBC Northeastern Maine New Hampshire Albany New Hampshire New Hampshire Albany Stony Brook	30 29 31 28 29 30 30 30 28 30 GP 29 31 28 30 30 30 30 30 30 30 31 28 30 30 30 30 30 30 30 30 30 30 30 30 30	29 30 31 30 28 30 30 28 Turn. 442 351 389 398 461 452 456 509 441 494 Ast. 420 465 364 401 399 355 314 320	2 2 2 2 1 1 2 2 2 1 1 2 2 1 1 1 3 1 1 1 1	19 19 23 12 94 05 02 88 Opp. 554 458 401 394 436 408 412 464 398 397 Turn. 351 402 398 442 452 494 441 456	7.55 7.30 7.19 7.07 6.93 6.83 6.73 6.71 Avg. 18.5 15.8 13.4 14.1 15.0 13.6 13.7 15.5 14.2 13.2 Avg. 12.1 13.0 14.2 14.7 15.1 16.5 15.8 15.2	+3.73 +3.69 +0.39 -0.14 -0.86 -1.47 -1.50 -1.54 -3.23 Ratio 1.20 1.16 0.91 0.91 0.91 0.88 0.72 0.71 0.70





-						1/8		0.5		-	1000		100000	19.75	CONTRACTOR OF THE PARTY OF THE
	Scoring	Team	GP	FGM	FTM	Points	Avg.		Jon lati	ALB	28	68		2.43	
	Taylor Coppenrath		24	203	154	579	24.1		Marcus Bullock	UNH	30	66		2.20	
	Jose Juan Barea	NOR	26	180	105	538	20.7		Javorie Wilson	NOR	29	60		2.07	
	Marcus Barnes	NOR	28	147	102	477	17.0		D.J. Munir	SB	30	56		1.87	
	D.J. Munir	SB	30	159	86	460	15.3								
	Aaron Cook	HART	29	151	51	435	15.0		Free Throw Pct.	Team	GP	FTM FT	Α Ι	Pct.	
	T.J. Sorrentine	VT	31	152	76	458	14.8		Jason Grochowalski	BU	24	64 7	3 .	.877	
	Kevin Reed	ME	30	149	63	435	14.5		Chaz Carr	BU	29	82 10		.804	
	Levin Levine	ALB	28	143	73	400	14.3		Brandon Carter	BING	30	77 9	7 .	.794	
	Jon lati	ALB	28	145	34	392	14.0		D.J. Munir	SB	30	86 11		.775	
	Ryan Stys	HART	29	137	77	385	13.3		Marcus Barnes	NOR	28	102 13	3 .	.767	
	Javorie Wilson	NOR	29	125	69	379	13.1		Levi Levine	ALB	28	73 9	6 .	.760	
	Chaz Carr	BU	29	123	82	376	13.0		Taylor Coppenrath	VT	24	159 21	2 .	.750	
	Eric Dobson	ME	30	127	114	385	12.8		Mike Popoko	SB	30	87 12	0 .	.725	
	Nick Billings	BING	30	142	90	374	12.5		Jose Juan Barea	NOR	26	105 14	6 .	.719	
	Kareem Washington	UMBC	28	112	52	326	11.6		Ryan Stys	HART	29	77 10	8 .	.713	
	Mark Flavin	ME	30	122	95	348	11.6		Eric Dobson	ME	30	114 16	2 .	.704	
	Rashad Bell	BU	29	117	90	334	11.5		Cori Spencer	SB	30	84 12	0 .	.700	
	Brandon Carter	BING	30	103	77	329	11.0								
	Rob Gogerty	UMBC	28	113	29	295	10.5		Assists	Team	GP	Asst.		Avg.	
	Cori Spencer	SB	30	113	84	310	10.3		Eric Dobson	ME	30	179		5.97	
	Mitchell Beauford	SB	30	112	61	303	10.1		Jose Juan Barea	NOR	26	150		5.77	
	Aquawasi St. Hillaire	ALB	28	110	53	274	9.8		T.J. Sorrentine	VT	31	142	4	4.58	
	Troy Hailey	BING	30	100	44	290	9.7		Rob Gogerty	UMBC	28	112		4.00	
	Jason Grochowalski	BU	24	71	64	232	9.7		Jon lati	ALB	28	84	;	3.00	
	Cory McJimson	UMBC	28	102	63	269	9.6		Kevin Fitzgerald	BU	29	86	:	2.97	
	John Zito	UMBC	24	88	42	227	9.5		D.J. Munir	SB	30	88		2.93	
	Craig Walls	UNH	26	98	43	239	9.2		Shaun Wynn	BU	29	83	:	2.86	
	Charles Ford	HART	29	99	49	266	9.2		Chaz Carr	BU	29	81		2.79	
	Ryan Butt	BU	28	100	35	247	8.8		Shejdie Childs	UNH	28	78	:	2.79	
	Sylbrin Robinson	NOR	30	97	64	264	8.8		Charles Ford	NART	29	75	:	2.59	
									David Hehn	VT	31	80	:	2.58	
	Rebounding	Team	GP	OFF	DEF	Total	Avg.								
	Sylbrin Robinson	NOR	30	104	152	256	8.5		Steals	Team	GP	Stl.		Avg.	
	Taylor Coppenrath	VT	24	75	98	173	7.2		Kevin Reed	ME	30	70	:	2.33	
	Kevin Reed	ME	30	38	178	216	7.2		Shaun Wynn	BU	29	60	2	2.07	
	Craig Walls	UNH	26	54	131	185	7.1		Shejdie Childs	UNH	28	55		1.96	
	Nick Billings	BING	30	59	147	206	6.9		Mitchell Beauford	SB	30	55		1.83	
	Aquawasi St. Hillaire	ALB	28	63	127	190	6.8		Jose Juan Barea	NOR	26	44		1.69	
	Rashad Bell	BU	29	73	123	196	6.8		Aaron Cook	HART	29	49		1.69	
	Mark Flavin	ME	30	59	131	190	6.2		Kevin Fitzgerald	BU	29	48		1.66	
	Scotty Jones	VT	30	62	128	190	6.2		Levi Levine	ALB	28	46		1.64	
	Sean Regan	HART	29	68	113	181	6.2		Rob Gogerty	UMBC	28	46		1.64	
	Germain Njila	VT	31	64	127	191	6.2		Brandon Carter	BING	30	49		1.63	
	Levi Levine	ALB	28	41	130	171	6.1		Germain Njila	VT	31	49		1.58	
		ME	27	52	112	164	6.1		Sylbrin Robinson	NOR	30	45		1.50	
	Bo Taylor	HART	29	60	112	172	5.9		D.J. Munir	SB	30	45		1.50	
	Cory McJimson	UMBC	28	72	82	154	5.5								
	Alex Adediran	BING	28	68	78	146	5.2		Blocked Shots	Team	GP	Blk.		Avg.	
	Mike Popoko	SB	30	55	101	156	5.2		Nick Billings	BING	30	105		3.50	
	Andrew Feeley	UMBC	27	45	91	136	5.0		Mark Flavin	ME	30	56		1.87	
	Chris Wyatt	ALB	28	51	88	139	5.0		Kevin Gardner	BU	29	34		1.17	
	Kevin Gardner	BU	29	55	85	140	4.8		Sylbrin Robinson	NOR	30	35		1.17	
	=:	_	0.0	5014	- 0.4	Б.			Seth Davis	UMBC	28	30		1.07	
	Field Goal Pct.	Team	GP	FGM	FGA	Pct.			Aquawasi St. Hillaire		28	29		1.04	
	Taylor Coppenrath		24	203	398	.510			Bennet Davis	NOR	30	31		1.03	
	D.J. Munir	SB	30	159	412	.386			Andrew Feeley	UMBC	27	27		1.00	
		NOR	26	180	467	.385			Scotty Jones	VT	30	30		1.00	
	Aaron Cook	HART	29	151	397	.380			Craig Walls	UNH	26	23		0.88	
	2 Daint FO Dat	T	O.D.	250	FC 4	D-4			Rashad Bell	BU	29	22	(0.76	
	3-Point FG Pct.	Team	GP	3FG	FGA	Pct.			A - 1 /Trans. D - 11-	0.0	A = = 1	Δ Τ		A	N 4 1 -
	Jose Juan Barea	NOR	26	73	204	.358			Ast./Turn. Ratio	GP	Asst.	-		Avg.	Margin
	T.J. Sorrentine	VT	31	78	227	.344			Rob Gogerty, UMB		112	4.0 4		1.7	2.33
	Marcus Barnes	NOR	28	81	241	.336			Kevin Fitzgerald, Bl		86	3.0 3		1.3	2.26
	Aaron Cook	HART	29	82	247	.332			David Hehn, VT	31	80			1.2	2.22
	2 Daint CO. Mail	To	CD	٥.	_	Λ.,			Jose Juan Barea, No		150	5.8 7		3.0	1.95
	3-Point FGs Made		GP	3F	G	Avg.			Shaun Wynn, BU	29	83	2.9 4		1.5	1.89
		NOR	28	81		2.89			Chris Pugh, UMBC	28	63	2.3 3		1.4	1.66
	Aaron Cook	HART	29	82		2.83			T.J. Sorrentine, VT	31	142	4.6 9		2.9	1.56
	Jose Juan Barea	NOR	26	73		2.81			Eric Dobson, ME	30	179	6.0 11		3.8	1.56
		VT	31	78 74		2.52			Chaz Carr, BU	29	81	2.8 6		2.1	1.31
	Kevin Reed	ME	30	74		2.47	_		Ryan Stys, HART	29	71	2.5 6	1 2	2.1	1.16
	4880						7	2							CC113





Monday, November 15 Binghamton@Michigan (Preseason NIT)

Friday, November 19
Maine@Boston College
Vermont@Kansas
New Hampshire@Liberty
Binghamton@Marquette Classic
Northeastern@Pepsi Marist Classic
Albany@Sacred Heart
Navy@UMBC
Stony Brook@Utah
Hartford@William & Mary Classic

Saturday, November 20 Holy Cross@Boston U. Binghamton@Marquette Classic Northeastern@Pepsi Marist Classic Hartford@William & Mary Classic

Sunday, November 21 Suffolk@New Hampshire

Monday, November 22
Bethune Cookman@Maine (Portland)

Tuesday, November 23 New Hampshire@Boston College Albany@Siena UMBC@Villanova

Wednesday, November 24 Fordham@Boston U. Army@Stony Brook

Friday, November 26 Maine@Rhode Island Marist@Vermont

Saturday, November 27 Hofstra@Binghamton Stony Brook@Columbia Northeastern@Harvard UMBC@James Madison Albany@Wagner Boston U.@Youngstown State

Sunday, November 28 Army@New Hampshire Iona@Vermont

Monday, November 29 Maine@Dartmouth

Tuesday, November 30 St. Francis, N.Y.@Binghamton Albany@Lehigh Boston U.@Rhode Island Stony Brook@St. John's

Wednesday, December 1 UMBC@Maryland-Eastern Shore Northeastern@Massachusetts Harvard@New Hampshire

Thursday, December 2 Dartmouth@Hartford

Friday, December 3 Binghamton@Brown



Saturday, December 4 Vermont@American Harvard@Maine *Boston U.@New Hampshire Wright State@Northeastern Lehigh@Stony Brook Towson@UMBC

Monday, December 6 Albany@Army Hartford@Brown Northeastern@Connecticut

Tuesday, December 7 Boston U.@Harvard

Wednesday, December 8 Long Island@Albany New Hampshire@Brown Detroit@Northeastern Stony Brook@Rhode Island

Thursday, December 9 *Maine@UMBC

Saturday, December 11
Boston U.@Boston College
New Hampshire@Dartmouth
UMBC@Duquesne
Long Island@Hartford
Maine@Morgan State
Stony Brook@Navy
Binghamton@Syracuse

Tuesday, December 14 Boston U.@Michigan

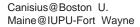
Saturday, December 18
*Albany@Hartford
Villa Julie@UMBC

Sunday, December 19
*Binghamton@Vermont (AE-TV)

Tuesday, December 21 Vermont@North Carolina Maine@Providence *Northeastern@Stony Brook Loyola, Md.@UMBC New Hampshire@West Virginia

Wednesday, December 22 Albany@Villanova

Thursday, December 23 Hartford@Arkansas



Monday, December 27 Binghamton@FIU Holiday Classic Northeastern@Holy Cross Hofstra@Stony Brook

COMPOSITE SCHEDULE

AMERICA EAST

Tuesday, December 28
Binghamton@FIU Holiday Classic
Boston U.@Massachusetts
New Hampshire@Ohio State
Albany@Syracuse
Vermont@Siena

Wednesday, December 29 UMBC@Delaware Hartford@Wisconsin-Green Bay Tour.

Thursday, December 30
Dartmouth@Albany
Vermont@Holy Cross
Maine-Farmington@Maine
Iona@Northeastern
Wagner@Stony Brook
Hartford@Wisconsin-Green Bay Tour.

Sunday, January 2
*Boston U.@Albany
*Stony Brook@Maine
*Binghamton@Northeastern
*New Hampshire@UMBC
*Hartford@Vermont

Tuesday, January 4 Longwood@Hartford

Wednesday, January 5 *Vermont@Northeastern *Stony Brook@UMBC

Thursday, January 6
*Maine@Binghamton
*Hartford@Boston U.
*Albany@New Hampshire

Saturday, January 8
*UMBC@Hartford (AE-TV)
*Maine@Vermont

Sunday, January 9
*Northeastern@Albany
*Binghamton@Boston U.
*New Hampshire@Stony Brook

Monday, January 10 Dartmouth@Vermont

Wednesday, January 12 *Binghamton@Albany *Northeastern@Hartford *Vermont@Stony Brook

Thursday, January 13 *UMBC@Boston U. *Maine@New Hampshire

Saturday, January 15
*UMBC@Northeastern
*Hartford@Stony Brook



AMERICA EAST COMPOSITE SCHEDULE

Sunday, January 16

*New Hampshire@Binghamton

*Albany@Maine

*Boston U.@Vermont (AE-TV)

Wednesday, January 19

*Stony Brook@Binghamton (AE-TV)

*Maine@Hartford

*Vermont@New Hampshire

*Boston U.@Northeastern

*Albany@UMBC

*America East Conference Game

Saturday, January 22

*Boston U.@Stony Brook

*Binghamton@UMBC

*Albany@Vermont

Sunday, January 23

*New Hampshire@Hartford

*Northeastern@Maine

Wednesday, January 26

*New Hampshire@Boston U.

*Stony Brook@Northeastern

Thursday, January 27

*Hartford@Albany

*Vermont@Binghamton

*UMBC@Maine

Saturday, January 29 *UMBC@New Hampshire

Sunday, January 30

*Northeastern@Binghamton

*Albany@Boston U.

*Vermont@Hartford

*Maine@Stony Brook

Wednesday, February 2

*Stony Brook@Albany

*Hartford@Binghamton

*Boston U.@Maine

*Northeastern@New Hampshire

*Vermont@UMBC

Saturday, February 5

*New Hampshire@Albany (AE-TV)

*Boston U.@Hartford

*UMBC@Stony Brook

*Northeastern@Vermont

Sunday, February 6

*Binghamton@Maine (AE-TV)

Wednesday, February 9

*Albany@Binghamton

*New Hampshire@Maine

*Hartford@Northeastern

*Boston U.@UMBC

*Stony Brook@Vermont

Saturday, February 12

*Maine@Albany

*Vermont@Boston U.

*Stony Brook@Hartford

*Northeastern@UMBC (AE-TV)

Sunday, February 13

*Binghamton@New Hampshire

Wednesday, February 16

*Vermont@Albany

*UMBC@Binghamton

*Stony Brook@Boston U.

*Maine@Northeastern

Thursday, February 17 *Hartford@New Hampshire

Saturday, February 19

*UMBC@Albany

*Hartford@Maine

*Binghamton@Stony Brook (AE-TV)

Saturday, February 19

Vermont@ESPN Bracket Buster Saturday

Sunday, February 20 *Northeastern@Boston U.

Monday, February 21

*New Hampshire@Vermont

Thursday, February 24

*Maine@Boston U.

*Binghamton@Hartford

*New Hampshire@Northeastern

*Albany@Stony Brook

*UMBC@Vermont

Sunday, February 27

*Boston U.@Binghamton

*Vermont@Maine

*Stony Brook@New Hampshire


*Albany@Northeastern

*Hartford@UMBC

Friday, March 4

America East Conference Tournament

(Events Center, Vestal, N.Y.) First Round, 7:00 & 9:00



Levi Levine, a 6-foot-6 forward, ranked eighth among the America East scoring leaders at 14.3 points per game last year. He has scored in double figures 47 times as a collegian.

MEN'S BASKETBALL

Saturday, March 5

America East Conference Tournament

(Events Center, Vestal, N.Y.)

Quarterfinal #1, 12:00; Quarterfinal #2, 2:00

Quarterfinal #3, 6:00; Quarterfinal #4, 8:00

Sunday, March 6

America East Conference Tournament

(Events Center, Vestal, N.Y.)

Semifinal #1, 12:00 (AE-TV)

Semifinal #2, 2:30 (AE-TV)

Saturday, March 12

America East Conference Championship (at highest remaining seed's home arena)

11:30 a.m. (ESPN)

*America East Conference Game

UAlbany Basketball 2004-05 Tickets

Season Tickets*

Reserved Seats, \$75.00 Chair Back, \$100.00 Courtside Package, \$125.00

Individual Game Tickets

Reserved Seats, \$7.00 Chair Back Seat, \$9.00 Courtside Seat, \$15.00

How to Order Tickets

Contact the UAlbany Ticket Office by: Telephone: 518-442-4683 **E-Mail:** boxoffice@uamail.albany.edu Mail: UAlbany Ticket Office, PE 135, 1400 Washington Avenue, Albany, NY 12222


*Men's & Women's Combined



Sophomore Jamar Wilson, who missed last season with a knee injury, was the 2003 America East Conference Rookie of the Year. He averaged 18.9 points and 3.3 assists.







A skyline view of downtown Albany

ALBANY NEW YORK'S CAPITAL

Albany, the state capital of New York, offers something for everyone, and is the center of a region remarkable for its natural and cultural resources.

The Capital District area represents the cities of Albany, Schenectady and Troy, and has a population of approximately 875,000. Within a short distance are the Berkshires, the Catskills and the Adirondacks, the largest wilderness area east of the Mississippi River.

"At the University at Albany, you'll get a great education in an environment that has most big city attractions but few big city distractions..."

Major ski areas such as Killington, Gore, Hunter, Bromley, Stratton and Mt. Snow are within easy commuting distance. Saratoga Springs, 25 miles to the north, is internationally known as a sports, concert, and cultural center, and features outstanding thoroughbred and harness racing at Saratoga Race Track.

Geographically, the city of Albany is only 150 miles from New York City, 175 miles from Boston, and 225 miles from Montreal in Canada. The New York State Thruway and two major interstate highways intersect one mile from

the main campus. Bus, rail, and air terminals are all within ten minutes of the University.

Designated an All-America City by the National Civic League in 1991, Albany is dominated by the Nelson A. Rockefeller Empire State Plaza, a billion-dollar complex. It includes government buildings, a convention center, the state museum, and the state library.

Directly across from the Plaza stands the State Capitol Building. This majestic five-story structure, in existence since 1879, houses the governor's offices and the chambers of the State Senate and Assembly.

The Plaza has spurred the renovation of a large portion of historic downtown Albany. You will enjoy exploring the cosmopolitan area of old townhouses, boutiques and restaurants, or attending major sports, entertainment or cultural events in Pepsi Arena, the host site to the 2001 NCAA Division I Ice Hockey Frozen Four, 2002 NCAA Division I Wrestling Championships, and 2003 NCAA Division I Men's Basketball East Regional.

This \$65.4 million arena seats approximately 17,500 with a 1,700-car parking facility. Pepsi Arena hosts nearly 200 events a year including professional basketball and hockey games, arena football, rock concerts, trade shows, conventions, and is the site for the University's spring commencement.

Four major malls and shopping centers, including Crossgates, Stuyvesant Plaza and Colonie Center, fall within one mile of campus. Nightlife in Albany is lively with concerts, movies, theatre, dancing, and just about every kind of restaurant or eatery you can imagine. Most attractions or activities are a short walk or accessible through the local bus system.



